

PLEASANTON ISD EMPLOYEE BENEFITS GUIDE

2023 - 2024 Plan Year



TABLE OF CONTENTS

Pleasanton ISD offers eligible employees a competitive benefits package that includes both district-paid and voluntary products. We have worked closely with First Financial (FFGA) to provide you with a variety of benefits and resources to help you reach your healthcare and retirement needs. Details of all available benefits can be found on the Employee Benefits Center website, https://ffbenefits.ffga.com/pleasantonisd.

Be sure to read the product descriptions carefully so you are well prepared before enrollment begins. If you have questions, feel free to reach out to your First Financial Account Manager or your Benefits department.

TABLE OF CONTENTS

- ELIGIBILITY & ENROLLMENT INFORMATION
- MEDICAL
- DENTAL
- VISION
- FLEXIBLE SPENDING ACCOUNTS & FSA RESOURCES
- HEALTH SAVINGS ACCOUNTS & HSA RESOURCES
- VOLUNTARY SUPPLEMENTAL INSURANCE PRODUCTS
 - o EMPLOYER-PAID TERM LIFE INSURANCE
 - PERMANENT LIFE INSURANCE
 - LONG TERM DISABILITY INSURANCE
 - CANCER INSURANCE
 - CRITICAL ILLNESS INSURANCE
 - ACCIDENT INSURANCE
 - HOSPITAL INDEMNITY INSURANCE
 - MEDICAL TRANSPORT
 - o CLEVER RX
- CONTACT INFORMATION

Pleasanton ISD Benefits Office

831 Stadium Dr, Pleasanton TX 78064 | 830-569-1200

ELIGIBILITY

Eligible employees must be actively at work on the plan effective date for new benefits to be effective.

BENEFITS ENROLLMENT

EMPLOYEE BENEFITS CENTER

The Employee Benefits Center (EBC) is a one-stop-shop for you to find all things benefits related. On the website, you'll find open enrollment and plan year dates, benefit descriptions, carrier contact information, product brochures, claim forms and enrollment details. Visit https://ffbenefits.ffga.com/pleasantonisd today!

NEW EMPLOYEES

You have 31 days from your actively-at-work date to make benefit elections.

EXISTING EMPLOYEES

When it's time to enroll in your benefits, your First Financial Account Representative will be available by phone to assist you with making your elections. Your elections can be made anytime during annual enrollment online from your work or home computer. Before enrollment, take time to educate yourself on the available benefits and what options would work best for you and your family by visiting the Employee Benefits Center.

ONLINE ENROLLMENT

ENROLL ONLINE

To begin online enrollment, visit https://ffga.benselect.com/Enroll/login.aspx

LOGIN

- Login: Your Employee ID or Social Security Number (no dashes)
- PIN (first login only): The last four digits of your Social Security Number and the last two digits of the year you were born (six digits total)
- New PIN: The first time you log in you will be required to change to a new PIN. Please note your new PIN because you will use the new PIN from that point forward.

VIEW CURRENT BENEFITS

After logging in, you will arrive at the welcome screen. Your current benefits and premium deductions will be listed on this screen.

VIEW/ADD DEPENDENTS

Click next to view your dependents. It is very important to make sure the social security numbers and birth dates listed are correct. If you plan to add dependents, you will need to enter their social security numbers and birth dates.

BEGIN ELECTIONS

Click next again to begin making your benefit elections. Remember, no changes to your elections can be made during the plan year unless you have either a qualified mid-year change under Section 125 or a special enrollment event.

MID-YEAR BENEFIT CHANGES

You may add or cancel coverage during the plan year if you have a change in family status. You must notify the benefits department within 31 days of the change.

QUALIFYING LIFE EVENTS INCLUDE:

- Changes in household, including marriage, divorce, legal separation, annulment, death of a spouse, birth, adoption, placement for adoption, or death of a dependent child
- Loss of health coverage, attributable to your spouse's employment, losing existing health coverage including job-based, individual & student plans, losing eligibility for Medicare, Medicaid, or CHIP, turning 26 and losing coverage through a parent's plan

DECLINING COVERAGE

If you are eligible for benefits, but wish to DECLINE coverage, please complete the online enrollment either on your work or home computer. Under each option, you will need to select "waive." You must still complete the beneficiary information.

SECTION 125 PLAN INFORMATION AND RULES

A Section 125 Plan provides a tax-saving way to pay for eligible medical or dependent care expenses. The funds are automatically deducted from your paycheck on a pre-tax basis.

Here's How It Works

A Section 125 Plan reduces your taxes and increases your spendable income by allowing you to deduct the cost of eligible benefits from your earnings before tax. Plus, the plan is available to you at no cost, and you're already eligible – all you have to do is enroll.

Is It Right for Me?

The savings you may experience with a Section 125 Plan are outlined in the example below. For instance, you could potentially take home about \$70 more each month if you participated in your employer's Section 125 Plan – that's a savings of \$840 a year!

You cannot change your benefit elections for the plan year unless the benefits office receives notification in writing within 31 days of the status change. If the benefits office is not notified within 31 days of the status change, no benefit change can be made until the next annual open enrollment.

IRS specified changes in family status include:

- Change in legal married status
- Change in number of dependents
- Termination or commencement of employment
- Dependent satisfies or ceases to satisfy dependent eligibility requirements
- Change in residence or worksite that affects eligibility for coverage

SECTION 125 PLAN SAMPLE PAYCHECK			
	WITHOUT S125	WITH S125	
Monthly Salary	\$2,000	\$2,000	
Less Medical Deductions	-N/A	-\$250	
Taxable Gross Income	\$2,000	\$1,750	
Less Taxes (Fed/State at 20%)	-\$400	-\$350	
Less Estimated FICA (7.65%)	-\$153	-\$133	
Less Medical Deductions	-\$250	-N/A	
Take Home Pay	\$1,197	\$1,267	
YOU COULD SAVE \$70 PER MONTH IN TAXES BY PAYING FOR YOUR BENEFITS ON A PRE-TAX BASIS!			

^{*}The figures in the sample paycheck above are for illustrative purposes only.

Remember the Alamo... and that TRS-ActiveCare has the largest network of doctors and hospitals in Texas!



TRS-ActiveCare Plan Highlights 2023-24



Learn the Terms.

- **Premium:** The monthly amount you pay for health care coverage.
- Deductible: The annual amount for medical expenses you're responsible to pay before your plan begins to pay its portion.
- Copay: The set amount you pay for a covered service at the time you receive it. The amount can vary by the type of service.
- **Coinsurance:** The portion you're required to pay for services after you meet your deductible. It's often a specified percentage of the costs; i.e. you pay 20% while the health care plan pays 80%.
- Out-of-Pocket Maximum: The maximum amount you pay each year for medical costs. After reaching the out-of-pocket maximum, the plan pays 100% of allowable charges for covered services.

2023-24 TRS-ActiveCare Plan Highlights Sept. 1, 2023 - Aug. 31, 2024



How to Calculate Your Monthly Premium

Total Monthly Premium

Your District and State Contributions

Your Premium

Ask your Benefits Administrator for your district's specific premiums.

Wellness Benefits at No Extra Cost*

Being healthy is easy with:

- \$0 preventive care
- 24/7 customer service
- One-on-one health coaches
- Weight loss programs
- Nutrition programs
- Ovia[™] pregnancy support
- TRS Virtual Health
- Mental health benefits
- And much more!

*Available for all plans. See the benefits guide for more details.

New Rx Benefits!

- Express Scripts is your new pharmacy benefits manager! CVS pharmacies and most of your preferred pharmacies and medication are still included.
- Certain specialty drugs are still \$0 through SaveOnSP.

All TRS-ActiveCare participants have **three plan options**. Each includes a wide range of wellness benefits.

	TRS-ActiveCare Primary	TRS-ActiveCare Primary+	TRS-ActiveCare HD
Plan Summary	Lowest premium of all three plans Copays for doctor visits before you meet your deductible Statewide network Primary Care Provider (PCP) referrals required to see specialists Not compatible with a Health Savings Account (HSA) No out-of-network coverage	Lower deductible than the HD and Primary plans Copays for many services and drugs Higher premium Statewide network PCP referrals required to see specialists Not compatible with a Health Savings Account (HSA) No out-of-network coverage	Compatible with a Health Savings Account (HSA) Nationwide network with out-of-network coverage No requirement for PCPs or referrals Must meet your deductible before plan pays for non-preventive care

Monthly Premiums	Total Premium	Your Premium	Total Premium	Your Premium	Total Premium	Your Premium
Employee Only	\$376	\$0	\$442	\$66	\$388	\$12
Employee and Spouse	\$1,016	\$640	\$1,150	\$774	\$1,048	\$672
Employee and Children	\$640	\$264	\$752	\$376	\$660	\$284
Employee and Family	\$1,279	\$903	\$1,459	\$1,083	\$1,320	\$944

Plan Features				
Type of Coverage	In-Network Coverage Only	In-Network Coverage Only	In-Network	Out-of-Network
Individual/Family Deductible	\$2,500/\$5,000	\$1,200/\$2,400	\$3,000/\$6,000	\$5,500/\$11,000
Coinsurance	You pay 30% after deductible	You pay 20% after deductible	You pay 30% after deductible	You pay 50% after deductible
Individual/Family Maximum Out of Pocket	\$7,500/\$15,000	\$6,900/\$13,800	\$7,500/\$15,000	\$20,250/\$40,500
Network	Statewide Network	Statewide Network	Nationwide Network	
PCP Required	Yes	Yes	N	0

Doctor Visits				
Primary Care	\$30 copay	\$15 copay	You pay 30% after deductible	You pay 50% after deductible
Specialist	\$70 copay	\$70 copay	You pay 30% after deductible	You pay 50% after deductible

Immediate Care				
Urgent Care	\$50 copay	\$50 copay	You pay 30% after deductible	You pay 50% after deductible
Emergency Care	You pay 30% after deductible	You pay 20% after deductible	You pay 30% a	ifter deductible
TRS Virtual Health-RediMD (TM)	\$0 per medical consultation	\$0 per medical consultation	\$30 per medical consultation	
TRS Virtual Health-Teladoc®	\$12 per medical consultation	\$12 per medical consultation	\$42 per medic	al consultation

Prescription Drugs			
Drug Deductible	Integrated with medical	\$200 deductible per participant (brand drugs only)	Integrated with medical
Generics (31-Day Supply/90-Day Supply)	\$15/\$45 copay; \$0 copay for certain generics	\$15/\$45 copay	You pay 20% after deductible; \$0 coinsurance for certain generics
Preferred	You pay 30% after deductible	You pay 25% after deductible	You pay 25% after deductible
Non-preferred	You pay 50% after deductible	You pay 50% after deductible	You pay 50% after deductible
Specialty (31-Day Max)	\$0 if SaveOnSP eligible; You pay 30% after deductible	\$0 if SaveOnSP eligible; You pay 30% after deductible	You pay 20% after deductible
Insulin Out-of-Pocket Costs	\$25 copay for 31-day supply; \$75 for 61-90 day supply	\$25 copay for 31-day supply; \$75 for 61-90 day supply	You pay 25% after deductible

This plan is closed and not accepting new enrollees. If you're currently enrolled in TRS-ActiveCare 2, you can remain in this plan.

TRS-ActiveCare 2

- · Closed to new enrollees
- Current enrollees can choose to stay in plan
- Lower deductible
- Copays for many services and drugs
- Nationwide network with out-of-network coverage
- No requirement for PCPs or referrals

Total Premium	Your Premium
\$1,013	\$637
\$2,402	\$2,026
\$1,507	\$1,131
\$2,841	\$2,465

In-Network	Out-of-Network
\$1,000/\$3,000	\$2,000/\$6,000
You pay 20% after deductible	You pay 40% after deductible
\$7,900/\$15,800	\$23,700/\$47,400
Nationwid	e Network
N	0

\$30 copay	You pay 40% after deductible
\$70 copay	You pay 40% after deductible

\$50 copay	You pay 40% after deductible
You pay a \$250 copay plus 20% after deductible	
\$0 per medical consultation	
\$12 per medic	al consultation

\$200 brand deductible
\$20/\$45 copay
You pay 25% after deductible (\$40 min/\$80 max)/ You pay 25% after deductible (\$105 min/\$210 max)
You pay 50% after deductible (\$100 min/\$200 max)/ You pay 50% after deductible (\$215 min/\$430 max)
\$0 if SaveOnSP eligible;

You pay 30% after deductible (\$200 min/\$900 max)/ No 90-day supply of specialty medications

\$25 copay for 31-day supply; \$75 for 61-90 day supply

What's New and What's Changing



This table shows you the changes between 2022-23 premium price and this year's 2023-24 regional price for your Education Service Center.

		2022-23 Total Premium	New 2023-24 Total Premium	Change in Dollar Amount	Key Plan Cha
	Employee Only	\$346	\$376	\$30	Individual maximum-out-of-port
TRS-ActiveCare	Employee and Spouse	\$976	\$1,016	\$40	Previous amount was \$8,150 a
Primary	Employee and Children	\$622	\$640	\$18	 Family maximum-out-of-pocket Previous amount was \$16,300
	Employee and Family	\$1,168	\$1,279	\$111	Teladoc virtual mental health v
	Employee Only	\$357	\$388	\$31	Individual maximum-out-of-po
TDC ActiveCore UD	Employee and Spouse	\$1,005	\$1,048	\$43	guidelines. Previous amount w
TRS-ActiveCare HD	Employee and Children	\$641	\$660	\$19	 Family maximum-out-of-pocked guidelines. Previous amount w
	Employee and Family	\$1,202	\$1,320	\$118	These changes apply only to in-network
	Employee Only	\$434	\$442	\$8	Family deductible decreased b
TRS-ActiveCare	Employee and Spouse	\$1,062	\$1,150	\$88	\$3,600 and is now \$2,400.
Primary+	Employee and Children	\$699	\$752	\$53	 Primary care provider and mer \$30 to \$15.
	Employee and Family	\$1,336	\$1,459	\$123	Teladoc virtual mental health v
	Employee Only	\$1,013	\$1,013	\$0	
TRS-ActiveCare 2 (closed to new enrollees)	Employee and Spouse	\$2,402	\$2,402	\$0	No changes.
	Employee and Children	\$1,507	\$1,507	\$0	This plan is still closed to new
	Employee and Family	\$2,841	\$2,841	\$0	

	At a Glance					
	Primary	HD	Primary+			
Premiums	Lowest	Lower	Higher			
Deductible	Mid-range	High	Low			
Copays	Yes	No	Yes			
Network	Statewide network	Nationwide network	Statewide network			
PCP Required?	Yes	No	Yes			
HSA-eligible?	No	Yes	No			

anges

- oocket decreased by \$650. and is now \$7,500.
- ket decreased by \$1,300. 00 and is now \$15,000.
- visit copay decreased from \$70 to \$0.
- pocket increased by \$450 to match IRS was \$7,050 and is now \$7,500.
- eket increased by \$900 to match IRS was \$14,100 and is now \$15,000.

ork amounts.

- by \$1,200. Previous amount was
- ental health copays decreased from
- visit copay decreased from \$70 to \$0.
- w enrollees.

Effective: Sept. 1, 2023

Compare Prices for Common Medical Services

REMEMBER:

Call a Personal Health Guide (PHG) any time 24/7 to help you find the best price for a medical service. Reach them at **1-866-355-5999**.

Benefit	TRS-ActiveCare Primary	TRS-ActiveCare Primary+	TRS-Activ	veCare HD	TRS-Acti	veCare 2	
	In-Network Only	In-Network Only	In-Network	Out-of-Network	In-Network	Out-of-Network	
Diagnostic Labs*	Office/Indpendent Lab: You pay \$0	Office/Indpendent Lab: You pay \$0	You pay 30% after		You pay 50% after	Office/Indpendent Lab: You pay \$0	You pay 40% after
- 1.0	Outpatient: You pay 30% after deductible	Outpatient: You pay 20% after deductible	deductible	deductible	Outpatient: You pay 20% after deductible	deductible	
High-Tech Radiology	You pay 30% after deductible	You pay 20% after deductible	You pay 30% after deductible	You pay 50% after deductible	You pay 20% after deductible + \$100 copay per procedure	You pay 40% after deductible + \$100 copay per procedure	
Outpatient Costs	You pay 30% after deductible	You pay 20% after deductible	You pay 30% after deductible	You pay 50% after deductible	You pay 20% after deductible (\$150 facility copay per incident)	You pay 40% after deductible (\$150 facility copay per incident)	
Inpatient Hospital Costs	You pay 30% after deductible	You pay 20% after deductible	You pay 30% after deductible	You pay 50% after deductible (\$500 facility per day maximum)	You pay 20% after deductible (\$150 facility copay per day)	You pay 40% after deductible (\$500 facility per day maximum)	
Freestanding Emergency Room	You pay \$500 copay + 30% after deductible	You pay \$500 copay + 20% after deductible	You pay \$500 copay + 30% after deductible	You pay \$500 copay + 50% after deductible	You pay \$500 copay + 20% after deductible	You pay \$500 copay + 40% after deductible	
	Facility: You pay 30% after deductible	Facility: You pay 20% after deductible	Not Covered		Facility: You pay 20% after deductible (\$150 facility copay per day)		
Bariatric Surgery	Professional Services: You pay \$5,000 copay + 30% after deductible	Professional Services: You pay \$5,000 copay + 20% after deductible		Not Covered I	Not Covered	Professional Services: You pay \$5,000 copay + 20% after deductible	Not Covered
	Only covered if rendered at a BDC+ facility	Only covered if rendered at a BDC+ facility			Only covered if rendered at a BDC+ facility		
Annual Vision Exam (one per plan year; performed by an ophthalmologist or optometrist)	You pay \$70 copay	pay You pay \$70 copay You pay 30% after deductible You pay 50% after deductible		You pay \$70 copay	You pay 40% after deductible		
Annual Hearing Exam (one per plan year)	\$30 PCP copay \$70 specialist copay	\$30 PCP copay \$70 specialist copay	You pay 30% after deductible	You pay 50% after deductible	\$30 PCP copay \$70 specialist copay	You pay 40% after deductible	

^{*}Pre-certification for genetic and specialty testing may apply. Contact a PHG at 1-866-355-5999 with questions.

PLEASANTON ISD

Dental Highlight Sheet



Low Dental Plan Summary Effective Date: 9/1/2023

Plan Benefit	
Type 1	100%
Type 2	50%
Deductible	\$50/Calendar Year Type 2
	Waived Type 1
	3 Family Maximum
Maximum (per person)	\$1,000 per calendar year
Allowance	Discounted Fee
Waiting Period	None
Annual Open Enrollment	Included

Sar	mple Procedure Listing (Current Dental Terminology © American Dental As	ssocia	tion.)
	Type 1		Type 2
•	Routine Exam	•	Fillings for Cavities
	(1 in 6 months)	•	Restorative Composites
•	Bitewing X-rays		(anterior and posterior teeth)
	(1 in 12 months)	•	Denture Repair
•	Full Mouth/Panoramic X-rays	•	Simple Extractions
	(1 in 5 years)		
•	Periapical X-rays		
•	Cleaning		
	(1 in 6 months)		
•	Fluoride for Children 13 and under		
	(1 in 12 months)		
•	Sealants (age 13 and under)		

Monthly Rates

Employee Only (EE)	\$13.96
EE + Spouse	\$30.80
EE + Children	\$35.36
EE + Spouse & Children	\$54.96

Ameritas Information

We're Here to Help: This plan was designed specifically for the associates of PLEASANTON ISD. At Ameritas Group, we do more than provide coverage - we make sure there's always a friendly voice to explain your benefits, listen to your concerns, and answer your questions. Our customer relations associates will be pleased to assist you 7 a.m. to midnight (Central Time) Monday through Thursday, and 7 a.m. to 6:30 p.m. on Friday. You can speak to them by calling toll-free: 800-487-5553. For plan information any time, access our automated voice response system or go online to ameritas.com.

Dental Health Scorecard

How would you rate your dental health? In 2016, you can receive your Dental Health Report Card by signing into your secure member account online. Your assessment is based on claims submitted. The report card also offers suggestions if you strive to improve your dental health. Ameritas members can access the personalized report card by going to ameritas.com, click Account Access in the top right corner and choose the Dental/Vision/Hearing drop down. Select the Secure Member Account link and sign in to see your report.

Rx Savings

Our valued plan members and their covered dependents can save on prescription medications at over 60,000 pharmacies across the nation including CVS, Walgreens, Rite Aid and Walmart. This Rx discount is offered at no additional cost, and it is not insurance. To receive this Rx discount, Ameritas plan members just need to visit us at ameritas.com and sign into (or create) a secure member account where they can access and print an online-only Rx discount savings ID card.

PLEASANTON ISD

Dental Highlight Sheet



High Dental Plan Summary Effective Date: 9/1/2023

Plan Benefit	
Type 1	100%
Type 2	80%
Type 3	50%
Deductible	\$10/visit Type 1
	\$50 Calendar Year Type 2,3
Maximum (per person)	\$1,250 per calendar year
Allowance	Discounted Fee
Dental Rewards®	Included
Waiting Period	None
Annual Open Enrollment	Included

Orthodontia Summary - Child Only Coverage

<u> </u>	,–
Allowance	U&C
Plan Benefit	50%
Lifetime Maximum (per person)	\$1,000
Waiting Period	None

Sample Procedure Listing (Current Dental Terminology © American Dental Association.)

	Type 1		Type 2		Type 3
•	Routine Exam	•	Space Maintainers	•	Onlays
	(1 in 6 months)	•	Fillings for Cavities	•	Crowns
•	Bitewing X-rays	•	Restorative Composites		(1 in 10 years per tooth)
	(1 in 12 months)	•	Denture Repair	•	Crown Repair
•	Full Mouth/Panoramic X-rays	•	Simple Extractions	•	Endodontics (nonsurgical)
	(1 in 5 years)			•	Endodontics (surgical)
•	Periapical X-rays			•	Periodontics (nonsurgical)
•	Cleaning			•	Periodontics (surgical)
	(1 in 6 months)			•	Implants
•	Fluoride for Children 13 and under			•	Prosthodontics (fixed bridge; removable
	(1 in 12 months)				complete/partial dentures)
•	Sealants (age 13 and under)				(1 in 10 years)
				•	Complex Extractions
				•	Anesthesia

Monthly Rates

Employee Only (EE)	\$26.80
EE + Spouse	\$59.48
EE + Children	\$60.88
EE + Spouse & Children	\$95.08

Ameritas Information

We're Here to Help This plan was designed specifically for the associates of PLEASANTON ISD. At Ameritas Group, we do more than provide coverage - we make sure there's always a friendly voice to explain your benefits, listen to your concerns, and answer your questions. Our customer relations associates will be pleased to assist you 7 a.m. to midnight (Central Time) Monday through Thursday, and 7 a.m. to 6:30 p.m. on Friday. You can speak to them by calling toll-free: 800-487-5553. For plan information any time, access our automated voice response system or go online to ameritas.com.

Dental Health Scorecard

Ameritas members can access the personalized report card by going to ameritas.com, click Account Access in the top right corner and choose the Dental/Vision/Hearing drop down. Select the Secure Member Account link and sign in to see your report.

Dental Network Information

To find a provider, visit ameritas.com and select **FIND A PROVIDER**, then **DENTAL**. Enter your criteria to search by location or for a specific dentist or practice. California Residents: When prompted to select your network, choose the Ameritas Network found on your ID Card or contact Customer Connections at 800-487-5553. Your provider network is Ameritas Classic Network.



Pleasanton ISD Summary of Benefits

Evetopia Benefits

Eyetopia provides two vision benefits each eligibility period. You may have the opportunity to maximize your Eyetopia benefits by coordinating benefits with your Health Insurance coverage.

E	BENEFIT ONE ² (choose either one of the following 2 options every 12 months):		Co-pay ¹
1	. Refractive Exam. One routine Vision Exam.	N/A	\$10.00
2	. Coverage towards a medical eye exam copay or other services or materials. ²	\$45.00	None

BENEFIT TWO (choose only 1 of the following Vision Correction Options): Eyetopia provides you with 3 options for correcting your vision every 12 months.³

	every 12 months.					
1.	Prescription Lenses ⁴	Allowance	Co-pay ¹			
	CR-39 plastic single vision, bifocal, trifocal lenses.	N/A	\$20.00			
	• CR-39 plastic Progressive (no-line multi-focal) lenses that retail for up to \$199.	N/A	\$20.00			
	• CR-39 plastic Progressive (no-line multi-focal) lenses that retail for more than \$199.	\$200.00	\$20.00			
	Polycarbonate material upgrade	N/A	\$25.00			
	Polycarbonate material upgrade for child dependents (under age 26)	Covered	None			
	Basic Coating (Ultraviolet Protection & Scratch Resistant Coating)	Covered	None			
	Mid-Level Anti-Reflective Coatings that retail up to \$99.	Covered	None			
	• Premium Anti-Reflective Coatings that retail for \$100 or more copay not to exceed:	N/A	\$130.00			
	Premium blue light blocking lenses or premium blue light blocking anti-reflective coating.	N/A	\$105.00			
	Tint (Solid or Gradient)	N/A	\$12.00			
	Photochromatic or Polarized Lenses	N/A	\$90.00			
•	Medically necessary spectacles for Aniseikonia or Amblyopia. ⁵	\$400.00	None			
•	Anti-Fatigue lenses.	Covered	\$20.00			
•	Frame: The member may select any frame on display and is responsible for any amount exceeding the allowance.	\$120	None			
2.	Contact Lens Option: In lieu of spectacles. Allowance to be applied toward prescription contact lenses. ♦ This allowance can be applied toward the contact lens fitting fee and all other charges including follow-up visits and contact lenses.	\$145.00	\$20.00			
	♦ Medically necessary contact lenses - \$145.00 evaluation allowance and \$400.00 contact lens allowance. ⁷	\$545.00	None			
3.	Refractive Surgery Option. 8 In lieu of spectacles or contact lenses. A \$350.00 per eye allowance with contracted surgeons or a \$75.00 per eye allowance with non-contracted surgeons toward the fees for refractive surgery care for the following procedures: LASIK, PRK, ICL or RLE. The member pays any amount exceeding the per eye allowance.	\$350/eye \$75/eye	None			

¹ The co-pay must be paid to the Participating Provider at the time of service.

Exclusions & Limitations

Included Services and/or Eye Wear. Only those professional vision care services and/or vision correction options specifically referenced herein are included in the Eyetopia.

In-Network coverage is available through Participating Providers. Out of network services are not covered.

Additional Professional Services and/or Vision Corrections. The member may select professional services and/or vision correction items not specifically referenced as included in Eyetopia. However, these services and/or items are the member's responsibility at the Participating Provider's (U&C) charge, payable at the time of service or of ordering.

f

Find us on Facebook.com/eyetopiavision

Emp - \$8 E+1 - \$15 E+Ch - \$18 Fam - \$25

When Health Insurance Carriers offer a comprehensive medical eye exam it creates an overlap in benefits for Eyetopia Members. If this occurs, the Member may choose another option under Benefit One as described, no co-pay is required to exercise these other options.

³ If your prescription has changed at least ½ diopter or your eye doctor recommends a change of lenses, you may select one of three vision correction options every 12 months.

Special Lens Materials and Non-covered Items: Ultra-light, premium PALs, rush service, service agreements, other special lens materials, oversize, other extras and any items not specifically mentioned above may be substituted provided the Member pays any amount exceeding the price of the covered benefit and the Participating Provider's usual and customary fees for the upgrade at the time of service.

⁵ The Shaw Lens coverage includes a premium anti-reflective coating and an upgraded lens material.

⁶ If the contact lens evaluation, fitting or dispensing service is performed and the Member decides to use their benefit toward an alternative vision correction option, the Member must pay the cost of the contact lens evaluation, fitting or dispensing service before another vision correction benefit option can be used.

⁷ Total maximum benefit allowance is \$545.00. The Participating Provider must pre-authorize medical necessity.

Non-covered Items and Exclusions – Facility fees, surgical procedures, medications and enhancements or treatments related to medical procedures.



Eyetopia 180/300H (Gold) Pleasanton ISD Summary of Benefits

Evetopia Benefits

Eyetopia provides two vision benefits each eligibility period. You may have the opportunity to maximize your Eyetopia benefits by coordinating benefits with your Health Insurance coverage.

BENEFIT ONE ² (choose either one of the following 2 options every 12 months):			Co-pay ¹
1	. Refractive Exam. One routine vision exam.	N/A	\$5.00
2	. Coverage toward medical eye exam co-pay or other services or materials. ²	\$65.00	None

BENEFIT TWO (choose only 1 of the following Vision Correction Options) Eyetopia provides you with 3 options for correcting your vision every 12 months.³

CVC	ry 12 months. 5		
1.	Prescription Lenses 3,4	Allowance	Co-pay ¹
	Single Vision, Bi-focal or Tri-focal lenses	Covered	None
	Covered	None	
	\$219.00	None	
	Covered	None	
	Basic Coating (ultraviolet protection and scratch resistant coating)	Covered	None
	Mid-Level Anti-Reflective Coatings that retail up to \$99.	Covered	None
	Premium Anti-Reflective Coatings that retail for \$100 or more.	\$60.00	None
	Premium blue light blocking lenses or premium blue light blocking anti-reflective coating.	N/A	\$50.00
	Tint (Solid and Gradient)	N/A	\$12.00
	Photochromic or polarized lens upgrade	N/A	\$90.00
♦	Medically necessary spectacles for Aniseikonia or Amblyopia. ⁵	\$400.00	None
♦	Covered	None	
*	Frame: The member may select any frame on display and is responsible for any amount exceeding the allowance.	\$180.00	None
2.	 Contact Lens Option in lieu of spectacles. Allowance to be applied toward prescription contact lenses. This allowance can be applied toward the contact lens fitting fee and all other charges including follow-up visits and contact lenses.⁶ 	\$300.00	None
	♦ Medically necessary contact lenses - \$300.00 evaluation allowance and \$400.00 contact lens allowance. ⁷	\$700.00	None
3.	Refractive Surgery Option ⁸ in lieu of spectacles or contact lenses. A \$500.00 per eye allowance with contracted surgeons or a \$150.00 per eye allowance with non-contracted surgeons toward the fees for refractive surgery care for the following procedures: LASIK, PRK, ICL or RLE. The member pays any amount exceeding the per eye allowance.	\$500/eye \$150/eye	None
4.	Hearing Aid Option. ⁹ If you do not use any of the other Materials options you can elect to apply your benefit toward hearing aids. Current year is a maximum benefit of \$750.00 toward one or both hearing aids. If not used in year 1, the benefit increases to \$1,600.00 in year 2. If not used in Year 2 or Year 1, the benefit increases to \$2,550.00 for Year 3.	See full summary	None

¹ The co-pay must be paid to the Participating Provider at the time of service.

Exclusions & Limitations

Included Services and/or Eye Wear. Only those professional vision care services and/or vision correction options specifically referenced herein are included in the Eyetopia plan. In-Network coverage is available through Participating Providers. Out of network services are not covered.

Additional Professional Services and/or Vision Corrections. The member may select professional services and/or vision correction items not specifically referenced as included in Eyetopia. However, these services and/or items are the member's responsibility at the Participating Provider's (U&C) charge, payable at the time of service or of ordering.

Emp - \$20 E+1 - \$37 E+Ch - \$44 Fam - \$52

² When Health Insurance Carriers offer a comprehensive medical eye exam it creates an overlap in benefits for Eyetopia Members. If this occurs, the Member may choose another option under Benefit One as described, no co-pay is required to exercise these other options.

³ If your prescription has changed at least ½ diopter or your eye doctor recommends a change of lenses, you may select one of three vision correction options every 12 months.

⁴ Special Lens Materials and Non-covered Items: Ultra-light, premium PALs, rush service, service agreements, other special lens materials, oversize, other extras and any items not specifically mentioned above may be substituted provided the Member pays any amount exceeding the price of the covered benefit and the Participating Provider's usual and customary fees for the upgrade at the time of service.

⁵ The Shaw Lens coverage includes a premium anti-reflective coating and an upgraded lens material.

⁶ If the contact lens evaluation, fitting or dispensing service is performed and the Member decides to use their benefit toward an alternative vision correction option, the Member must pay the cost of the contact lens evaluation, fitting or dispensing service before another vision correction benefit option can be used.

⁷ Total maximum benefit allowance is \$700.00. The Participating Provider must pre-authorize medical necessity.

⁸ Non-covered Items and Exclusions - Facility fees, surgical procedures, medications and enhancements or treatments related to medical procedures.

⁹To access your hearing aid benefit, you must call Your Hearing Network at 888-284-8133 for an initial consult. You have access to five levels of hearing aid technology: Standard, Value, Mid-Level, Advanced and Premium. Your out-of-pocket costs will vary based on your choice of hearing aid and your total available allowance.

Flexible Spending Accounts



First Financial Administrators, Inc. | www.ffga.com | 1.866.853.3539 P.O. Box 161968 | Altamonte Springs, FL 32716

HEALTHCARE FSA

A Health Flexible Spending Account (Health FSA) is an IRS-approved program to help you save taxes and pay for out-of-pocket medical expenses not covered under your medical plan. If your plan includes a grace period option, you have additional time to incur and claim against unused funds in the new plan year. Keep in mind that remaining balances after the grace period is exhausted will be forfeited under the use-it-or-lose-it rule.

Your maximum contribution amount for 2023 is \$3,050.

HIGHLIGHTS

- Contributions are automatically deducted from your paycheck on a pre-tax basis, which helps reduce your taxable income and increase your spendable income.
- Your full election will be available to you at the beginning of the plan year.
- Be conservative any money left in your account at the end of the plan year with be forfeited.
- Use your benefits card to pay for qualified expenses upfront so you don't have to spend money out of pocket.
- Keep all receipts in case you need to substantiate a claim for tax purposes.

NOTE: The IRS requires proof that all expenses are eligible. Keep all receipts in case you need to substantiate a claim for tax purposes. Your receipt must include: Date of purchase or service, amount you were required to pay after insurance, description of the product or service, merchant or provider name, and the patient name.

DEPENDENT CARE FSA

With a Dependent Care Flexible Spending Account, you can set aside part of your pay on a pre-tax basis to pay for eligible dependent care expenses like childcare, babysitters and adult day care.

- Pre-tax contributions increase to \$10,500 (up from \$5,000) for single taxpayers and married couples filing jointly
- Pre-tax contributions increase to \$5,250 (up from \$2,500) for married individuals filing separately

HIGHLIGHTS

- Eligible dependents must be claimed as an exemption on your tax return.
- Eligible dependents must be children under age 13 or an adult dependent incapable of self-care.
- Contributions are not loaded upfront. Funds become available as contributions are made to your account.
- Keep all receipts in case you need to substantiate a claim for tax purposes.
- Balances will be forfeited at the end of the runoff or grace period.

FSA RESOURCES

BENEFITS CARD

The First Financial Benefits Card is available to all employees that participate in Medical FSA and/or a Dependent Care FSA. The Benefits Card gives you immediate access to your money at the point of purchase. Cards are available for participating employees, their spouse, and eligible dependents that are at least 18 years old.

• The IRS requires validation of most transactions for FSAs. You must submit receipts for validation of expenses when requested. If you fail to substantiate by providing a receipt to First Financial within 90 days of the purchase or date of service your card will be suspended until the necessary, receipt or explanation of benefits from your insurance provider is received.

• **Dependent Care FSA Contributions are not loaded upfront.** Funds become available as contributions are made to your account.

ONLINE FSA PORTAL

Flexible Spending Account participants can log in to their online FSA portal to access account balances, check on claims, upload receipts and access other account details. Visit https://ffga.com/individuals to login or set up your account.

FF MOBILE APP

Managing your benefit accounts on the go is made easy with *FF Mobile App*. This powerful, intuitive mobile application gives you access to view your account balances, update your profile, submit a claim and much more – right from your Android or Apple device.

- Access account Information
- View card details and profile information
- Submit FSA claims using an electronic claim form
- View pending claims
- Upload receipts and documentation
- Receive alerts
- Update direct deposit information

FSA STORE

First Financial has partnered with the FSA Store to bring you an easy to use online store to better understand and manage your FSA. An online marketplace that connects consumers to FSA-eligible products, seasonal deals, and account support resources such as open enrollment guides and educational videos.

Visit http://www.ffga.com/fsaextras for more details & special deals!

- Shop for eligible items from bandages to wheelchairs and thousands of products in between
- Browse or search for eligible products and services using the Eligibility List
- Visit the Learning Center to help find answers to questions you may have about your account.



Health Savings Accounts



First Financial Administrators, Inc. | www.ffga.com | 1.866.853.3539 P.O. Box 161968 | Altamonte Springs, FL 32716

HEALTH SAVINGS ACCOUNTS

A Health Savings Account (HSA) is a great way to help you control your healthcare costs. It works in conjunction with a qualified High Deductible Health Plan (HDHP) to combine tax-free savings earmarked for qualified medical expenses. An HSA allows you to set aside money to pay for higher deductibles associated with a lower monthly premium HDHP. The money you save in monthly insurance premiums is reserved for eligible medical expenses you incur in the future. Eligible expenses include things like co-pays and deductibles, prescriptions, vision expenses, dental care, therapy and medical supplies.

HIGHLIGHTS

- Balances roll over from year to year and earn interest along the way.
- Portable you keep it even after you leave employment.
- Tax advantages invest money in mutual funds to grow your tax savings for either future healthcare costs or retirement.
- Pay for expenses with a benefits debit card that gives you immediate access to your money at the time of purchase.
- Expenses also can be reimbursed through our online portal, online bill pay directly to your provider or submitting a distribution request form.
- Receipts are not required for reimbursement but be sure to save them for tax purposes.

HSA RESOURCES

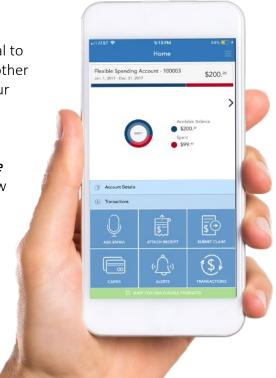
ONLINE HSA PORTAL

Health Savings Account participants can log in to their online HSA portal to access account balances, check on claims, upload receipts and access other account details. Visit https://ffga.com/individuals to login or set up your account.

FF FLEX MOBILE APP

Managing your benefit accounts on the go is made easy with *FF Mobile App*. This powerful, intuitive mobile application gives you access to view your account balances, update your profile, submit a claim and much more – right from your Android or Apple device.

- Request distributions
- Invest in HSA funds
- Make additional contributions
- Pay a provider or pay yourself
- Download tax forms



HSA STORE

First Financial has partnered with the HSA Store to bring you an easy to use online store to better understand and manage your HSA. An online marketplace that connects consumers to HSA-eligible products, seasonal deals, and account support resources such as a national database of providers as well as an HSA Learning Center.

Visit http://www.ffga.com/fsaextras for more details & special deals!

- Shop for eligible items from bandages to wheel chairs and thousands of products in between
- Browse or search for eligible products and services using the Eligibility List
- Visit the Learning Center to help find answers to questions you may have about your account.

Life & AD&D Insurance



Metlife | www.metlife.com | 1.800.438.6388

EMPLOYER-PAID TERM LIFE & AD&D INSURANCE

Life insurance protects your loved ones. It pays a benefit so they can afford to pay for funeral expenses, pay off debt and maintain their current standard of living. It is one of the best ways to show you care. Your employer provides all eligible employees a \$20,000. The cost of this policy is paid for 100% by your employer. This is a term life policy that is in effect while you are employed.

Texas Life - Permanent Life



Texas Life | www.texaslife.com | 1.800.283.9233

TEXAS LIFE INSURANCE - PERMANENT, PORTABLE LIFE INSURANCE

The peace of mind voluntary, permanent life insurance provides is unmatched. It is a solid companion to your group life insurance plan. Texas Life provides life insurance that you can keep for a lifetime. The plan is easy to purchase, pay for, and keep through the convenience of payroll deduction. Coverage is affordable and dependable. Plus, Texas Life has over a century of experience protecting families and giving the peace of mind only permanent life insurance can provide.

HIGHLIGHT

- You own the policy, even if you change jobs or retire.
- The policy remains in force until you die or up to age 121, as long as you pay the necessary premium on time.
- It is a permanent, universal life policy which means you can rest easy knowing your loved ones will be well taken care of when you're gone.

TEXASLIFE INSURANCE

Standard Risk Table Premiums — Non-Tobacco — PureLife-plus **Express Issue** GUARANTEED Monthly Premiums for Life Insurance Face Amounts Shown PERIOD Includes Added Cost for Age to Which Accidental Death Benefit (Ages 17-59) Coverage is Issue and Accelerated Death Benefit for Chronic Illness (All Ages) Guaranteed at Age \$10,000 \$25,000 \$50,000 \$75,000 \$100,000 \$150,000 \$200,000 \$250,000 \$300,000 Table Premium (ALB) 17-20 13.05 23.85 34.65 45.45 67.05 88.65 110.25 131.85 21-22 13.33 24.40 35.48 46.5568.70 90.85 113.00 135.15 74 24.95 47.65 70.35 93.05 115.75 75 23 13.60 36.30 138.45 95.25 24-25 25.50 37.13 48.75 72.00118.50 141.75 74 13.88 50.95 75.30 99.65 124.00 75 26 14.43 26.60 38.78 148.35 27 - 2814.70 27.1539.60 52.0576.95101.85126.75151.6574 29 14.98 27.7040.43 53.1578.60 104.05129.50 154.95 74 30-31 15.2528.25 41.25 54.25 80.25 106.25 132.25 158.25 73 32 16.08 29.90 43.73 57.5585.20 112.85140.50 168.1574 33 16.63 31.00 45.38 59.7588.50 117.25 146.00 174.7574 34 17.4532.65 47.85 63.05 93.45123.85 154.25 184.65 75 100.05 132.65 76 35 18.55 34.85 51.15 67.45165.25 197.85 103.35 137.05 76 36 19.10 35.95 52.80 69.65 170.75 204.4537.6072.95214.35 37 19.93 55.28 108.30 143.65 179.00 77 113.2538 20.7539.2557.75 76.25150.25 187.25 224.2577 39 22.13 42.00 61.88 81.75 121.50161.25 201.00 240.7578 10.75 87.25 129.75 172.25 214.75 257.25 79 40 23.5044.75 66.00 41 11.52 25.43 48.60 71.78 94.95 41.30187.65 234.00 280.35 80 42 12.40 27.63 53.00 78.38 103.75 154.50 205.25 256.00 306.75 81 43 13.17 29.55 84.15 220.65 275.25 82 56.85 111.45166.05329.8583 44 13.94 31.48 60.70 89.93 119.15 177.60 236.05 294.50 352.95 14.71 33.40126.85 189.15251.45313.75 376.05 83 45 64.5595.70 102.30 46 15.59 35.6068.95135.65202.35269.05335.75402.4584 108.08 47 16.36 37.53 72.80 143.35 213.90 284.45 355.00 425.55 84 48 17.1339.4576.65113.85151.05 225.45299.85 374.25448.65 85 49 41.93 160.95240.30 319.65 399.00 478.35 85 18.12 81.60 121.28 50 19.2244.68 87.10 129.53 171.95 86 51 20.54 47.98 93.70139.43 185.1587 150.15 52 21.97 51.55 100.85 199.45 88 158.40 53 23.07 54.30 106.35 210.4588 57.05 166.65 221.4554 24.17111.8588 55 25.38 60.08 117.90 175.73 233.5589 56 26.48 62.83 123.40 183.98 244.5589 CHILDREN AND 57 27.80 66.13130.00 193.88 257.75 89 136.05 202.95 GRANDCHILDREN 58 29.01 69.15 269.85 89 59 30.33 72.45 142.65212.85283.05 89 (NON-TOBACCO) 60 31.18 74.58 146.90 219.23 291.55 90 with Accidental Death Rider 61 154.05229.95 90 32.61 78.15305.85 162.8590 62 34.37 82.55243.15323.4563 171.65256.35341.0590 36.1386.95 64 38.00 91.63 181.00 270.38 359.75 90 Premium Issue Guaranteed 65 40.09 96.85191.45 286.05 380.65 90 Age Period 42.40 \$25,000 \$50,000 90 66 67 44.93 91 15D-1 9.25 16.25 81 68 47.68 91 2-4 9.50 16.75 80 69 50.43 91 17.25 70 53.29 5-8 9.75 79 91

PureLife-plus is permanent life insurance to Attained Age 121 that can never be cancelled as long as you pay the necessary premiums. After the Guaranteed Period, the premiums can be lower, the same, or higher than the Table Premium. See the brochure under "Permanent Coverage".

Form ICC18-PRFNG-NI-18, Form Series PRFNG-NI-18 or PRFNG-NI-20-OHIO

Accelerated Death Benefit for Chronic Illness Rider Form ICC15-ULABR-CI-15, ULABR-CI-15 or CA-ULABR-CI-18

Accidental Death Benefit Form ICC 07-ULCL-ADB-07 or Form Series ULCL-ADB-07

9-10 17.75 10.00 79 11-16 10.25 18.25 77 17-20 12.25 22.25 75 21-22 12.50 22.75 74 23 12.75 23.25 75 24-25 13.00 23.75 74 26 13.50 24.75 75

Indicates
Spouse
Coverage
Available



PureLife-plus — Standard Risk Table Premiums — Tobacco — **Express Issue** GUARANTEED Monthly Premiums for Life Insurance Face Amounts Shown PERIOD Includes Added Cost for Age to Which Accidental Death Benefit (Ages 17-59) Coverage is Issue and Accelerated Death Benefit for Chronic Illness (All Ages) Guaranteed at Age \$10,000 \$25,000 \$50,000 \$75,000 \$100,000 \$150,000 \$200,000 \$250,000 \$300,000 Table Premium (ALB) 17-20 18.55 34.85 51.15 67.45 100.05 132.65 165.25 197.85 21-22 19.38 36.50 53.63 70.75 105.00 139.25 173.50 207.75 71 109.95 72 20.20 38.15 56.10 74.05 145.85 181.75 217.65 23 24-25 39.25 76.25 113.25 150.25 187.25 224.25 20.75 57.75 71 21.30 40.35 116.55154.65 192.75 72 26 59.40 78.45230.8527 - 2821.8541.4561.0580.65 119.85159.05 198.25 237.457129 22.13 42.00 61.88 81.75 121.50161.25 201.00 240.75 71 30-31 24.88 47.50 70.13 92.75 138.00 183.25 228.50 273.75 72 32 25.70 49.1572.60 96.05 142.95 189.85 236.75283.65 72 33 25.98 49.70 73.43 97.15144.60 192.05 239.50 286.95 72 34 26.25 50.25 74.25 98.25 146.25194.25 242.25 290.25 71 157.80 72 35 28 18 54.10 80.03 105.95 209.65 261.50 313.35 162.75 36 29.00 55.7582.50 109.25 216.25269.75 323.2572 231.6537 30.93 59.60 88.28 116.95 174.30 289.00 346.35 73 38 31.75 61.2590.75 120.25179.25238.25297.25356.25 73 39 33.95 65.6597.35 129.05 192.45 255.85 319.25 382.65 74 16.14 106.43 141.15 210.60 76 40 36.98 71.70280.05349.50 418.95 41 17.13 39.45 76.65 113.85 151.05 225.45299.85 374.25 448.65 77 42 18.34 42.48 82.70 122.93 163.15 243.60 324.05 404.50 484.95 78 43 134.48 178.55 80 19.88 46.33 90.40 266.70 354.85 443.00 531.15 186.25278.25 80 20.65 48.25 94.25140.25 370.25 462.25 554.25 44 148.50 197.25 294.75 392.25 489.75587.25 81 45 21.7551.00 99.75 46 22.6353.20104.15 155.10206.05 307.95409.85511.75613.6581 47 23.73 55.95 109.65 163.35 217.05 324.45 431.85 539.25 646.65 82 48 24.7258.43114.60 170.78 226.95339.30451.65 564.00 676.3582 49 241.25 360.75 599.75 719.25 83 26.15 62.00 121.75 181.50 480.25 50 27.3665.03127.80 190.58 253.3583 51 28.57 68.05 133.85 199.65 265.4583 142.65 212.85 84 52 30.33 72.45 283.05 224.40 31.87 76.30 150.35 298.4585 53 157.50235.13312.7554 33.30 79.88 85 55 34.84 83.73 165.20246.68328.1585 174.00259.88 85 56 36.60 88.13 345.75 38.36 92.53182.80 273.08 363.35 86 57 287.1058 40.23 97.20 192.15 382.05 86 59 42.10 101.88 201.50 301.13 400.75 86 60 43.28 104.83 207.40 309.98 412.55 86 61 45.81 111.15 220.05 328.95 437.85 86 87 62 48.23117.20232.15347.10 462.0563 50.65 123.25 486.25244.25365.2587 **CHILDREN AND** 64 53.07 129.30 256.35 383.40 510.45 87 **GRANDCHILDREN** 65 135.90 269.55 403.20 536.85 87 55.71 (TOBACCO) 88 66 58.57 with Accidental Death Rider 67 61.65 88 68 64.84 88 Grandchild coverage available

PureLife-plus is permanent life insurance to Attained Age 121 that can never be cancelled as long as you pay the necessary premiums. After the Guaranteed Period, the premiums can be lower, the same, or higher than the Table Premium. See the brochure under "Permanent Coverage".

Form ICC18-PRFNG-NI-18, Form Series PRFNG-NI-18 or PRFNG-NI-20-OHIO

Accelerated Death Benefit for Chronic Illness Rider Form ICC15-ULABR-CI-15, ULABR-CI-15 or CA-ULABR-CI-18

Accidental Death Benefit Form ICC 07-ULCL-ADB-07 or Form Series ULCL-ADB-07

Issue	Pren	nium	Guaranteed
Age	\$25,000	\$50,000	Period
17-20	17.25	32.25	71
21-22	18.00	33.75	71
23	18.75	35.25	72
24-25	19.25	36.25	71
26	19.75	37.25	72

through age 18.

Indicates Spouse Coverage Available

88

89

68.25

71.88

69

70

Disability Insurance



American Fidelity | www.americanfidelity.com | 1.800.654.8489

Have you ever wondered what would happen to your income if you had an accidental injury, sickness, or pregnancy? That is why you need disability coverage. It replaces a portion of income for the period of time you are unable to work due to those reasons. You are able to choose the benefit amount, which is the amount of your income to replace, and the waiting period that you begin receiving payments.

How do you decide if you need disability insurance? Consider these questions when making your decision:

- How much employer leave do you have?
- Do you have savings?
- Do you have other income you can rely on, such as from your spouse or from child support?
- How close are you to retirement?
- Could you go on Social Security Disability or take a Disability Retirement?
- What are your other sources of income?

Cancer Insurance



American Fidelity | www.americanfidelity.com | 1.800.654.8489

Thousands of Americans are diagnosed with cancer each day. No doubt, the news is devastating, both personally and financially. It's impossible to anticipate a cancer diagnosis, but it is possible to prepare for it with a cancer insurance plan.

It is likely that your major medical coverage will not cover all of the costs associated with a cancer diagnosis. Supplementing your major medical with cancer insurance may help you pay for related expenses, such as copays and deductibles, specialists, experimental treatment, specialty hospitals, travel expenses, in-home care and more.

Premiums are paid through convenient payroll deduction to ensure your policy remains in force if you should need it. Benefits are paid directly to you, so you can choose how to spend the money. Visit the Employee Benefits Center and view policy for more details.



AF™ Long-Term Disability Income Insurance

Enhanced Plus Plans

Marketed by:

First
Financial
Group
of America
First in Service and Expertise



EMPLOYER BENEFIT SOLUTIONS FOR YOUR INDUSTRY

Focus on Recovery, Not Expenses

How would you cover your everyday expenses if you experienced an Injury or Sickness and couldn't work for a period of time? AF™ **Long-Term Disability Income Insurance** provides a steady benefit to cover everyday expenses while you are unable to work due to a covered Disability.

Plan Highlights



Benefits are Payable Directly to You

You have the freedom to use the funds for your daily expenses such as: groceries, mortgage, daycare, etc.



Customized to Meet Your Individual Needs

You can select a benefit amount and elimination period that best meets your financial needs.



Return-to-Work Benefit

Employees may receive a partial benefit for going back to work parttime while still on Disability.

Choose the Right Plan for You

BENEFITS BEGIN on the day of Disability due to a covered Injury or Sickness. Plan IV On the 1st/4th day Plan IV On the 61st day

Plan I	On the 1st/4th day	Plan IV	On the 61st day
Plan II	On the 15th day	Plan V	On the 91st day
Plan III	On the 31st day	Plan VI	On the 151st day



Injury means physical harm or damage to the body you sustained which results directly from an accidental bodily Injury, is independent of disease or bodily infirmity; and takes place while your coverage is active.



Sickness means a disease or illness (including pregnancy). Disability must begin while your coverage is active.



Hospital - the term "Hospital" shall not include an institution used by you as a place for rehabilitation; a place for rest or for the aged; a nursing or convalescent home; a long-term nursing unit or geriatrics ward; or an extended care facility for the care of convalescent, rehabilitative, or ambulatory patients.



Disability or disabled for the first 12 months of Disability means that you are unable to perform the material and substantial duties of your regular occupation. After that, Disability means you are unable to perform the material and substantial duties of any gainful occupation for wage or profit for which you are reasonably qualified by training, education, or experience.

Benefit Policy Schedule

Several benefit options are available to you. You may participate in the plan under any one of the benefit levels outlined below, provided the Monthly Disability Benefit level selected does not exceed 70% of your monthly compensation.

			Monthly Premiums					
Monthly Salary	Monthly Disability Benefit	Accidental Death Benefit	Plan I (1st/4th)	Plan II (15th)	Plan III (31st)	Plan IV (61st)	Plan V (91st)	Plan VI (151st)
\$286.00 - \$428.99	\$200.00	\$20,000.00	\$10.16	\$7.28	\$5.80	\$4.92	\$4.16	\$3.12
\$429.00 - \$571.99	\$300.00	\$20,000.00	\$15.24	\$10.92	\$8.70	\$7.38	\$6.24	\$4.68
\$572.00 - \$714.99	\$400.00	\$20,000.00	\$20.32	\$14.56	\$11.60	\$9.84	\$8.32	\$6.24
\$715.00 - \$857.99	\$500.00	\$20,000.00	\$25.40	\$18.20	\$14.50	\$12.30	\$10.40	\$7.80
\$858.00 - \$999.99	\$600.00	\$20,000.00	\$30.48	\$21.84	\$17.40	\$14.76	\$12.48	\$9.36
\$1,000.00 - \$1,142.99	\$700.00	\$20,000.00	\$35.56	\$25.48	\$20.30	\$17.22	\$14.56	\$10.92
\$1,143.00 - \$1,285.99	\$800.00	\$20,000.00	\$40.64	\$29.12	\$23.20	\$19.68	\$16.64	\$12.48
\$1,286.00 - \$1,428.99	\$900.00	\$20,000.00	\$45.72	\$32.76	\$26.10	\$22.14	\$18.72	\$14.04
\$1,429.00 - \$1,571.99	\$1,000.00	\$20,000.00	\$50.80	\$36.40	\$29.00	\$24.60	\$20.80	\$15.60
\$1,572.00 - \$1,714.99	\$1,100.00	\$20,000.00	\$55.88	\$40.04	\$31.90	\$27.06	\$22.88	\$17.16
\$1,715.00 - \$1,857.99	\$1,200.00	\$20,000.00	\$60.96	\$43.68	\$34.80	\$29.52	\$24.96	\$18.72
\$1,858.00 - \$1,999.99	\$1,300.00	\$20,000.00	\$66.04	\$47.32	\$37.70	\$31.98	\$27.04	\$20.28
\$2,000.00 - \$2,142.99	\$1,400.00	\$20,000.00	\$71.12	\$50.96	\$40.60	\$34.44	\$29.12	\$21.84
\$2,143.00 - \$2,285.99	\$1,500.00	\$20,000.00	\$76.20	\$54.60	\$43.50	\$36.90	\$31.20	\$23.40
\$2,286.00 - \$2,428.99	\$1,600.00	\$20,000.00	\$81.28	\$58.24	\$46.40	\$39.36	\$33.28	\$24.96
\$2,429.00 - \$2,571.99	\$1,700.00	\$20,000.00	\$86.36	\$61.88	\$49.30	\$41.82	\$35.36	\$26.52
\$2,572.00 - \$2,714.99	\$1,800.00	\$20,000.00	\$91.44	\$65.52	\$52.20	\$44.28	\$37.44	\$28.08
\$2,715.00 - \$2,857.99	\$1,900.00	\$20,000.00	\$96.52	\$69.16	\$55.10	\$46.74	\$39.52	\$29.64
\$2,858.00 - \$2,999.99	\$2,000.00	\$20,000.00	\$101.60	\$72.80	\$58.00	\$49.20	\$41.60	\$31.20
\$3,000.00 - \$3,142.99	\$2,100.00	\$20,000.00	\$106.68	\$76.44	\$60.90	\$51.66	\$43.68	\$32.76
\$3,143.00 - \$3,285.99	\$2,200.00	\$20,000.00	\$111.76	\$80.08	\$63.80	\$54.12	\$45.76	\$34.32
\$3,286.00 - \$3,428.99	\$2,300.00	\$20,000.00	\$116.84	\$83.72	\$66.70	\$56.58	\$47.84	\$35.88
\$3,429.00 - \$3,571.99	\$2,400.00	\$20,000.00	\$121.92	\$87.36	\$69.60	\$59.04	\$49.92	\$37.44
\$3,572.00 - \$3,714.99	\$2,500.00	\$20,000.00	\$127.00	\$91.00	\$72.50	\$61.50	\$52.00	\$39.00
\$3,715.00 - \$3,857.99	\$2,600.00	\$20,000.00	\$132.08	\$94.64	\$75.40	\$63.96	\$54.08	\$40.56
\$3,858.00 - \$3,999.99	\$2,700.00	\$20,000.00	\$137.16	\$98.28	\$78.30	\$66.42	\$56.16	\$42.12
\$4,000.00 - \$4,142.99	\$2,800.00	\$20,000.00	\$142.24	\$101.92	\$81.20	\$68.88	\$58.24	\$43.68
\$4,143.00 - \$4,285.99	\$2,900.00	\$20,000.00	\$147.32	\$105.56	\$84.10	\$71.34	\$60.32	\$45.24
\$4,286.00 - \$4,428.99	\$3,000.00	\$20,000.00	\$152.40	\$109.20	\$87.00	\$73.80	\$62.40	\$46.80
\$4,429.00 - \$4,571.99	\$3,100.00	\$20,000.00	\$157.48	\$112.84	\$89.90	\$76.26	\$64.48	\$48.36
\$4,572.00 - \$4,714.99	\$3,200.00	\$20,000.00	\$162.56	\$116.48	\$92.80	\$78.72	\$66.56	\$49.92
\$4,715.00 - \$4,857.99	\$3,300.00	\$20,000.00	\$167.64	\$120.12	\$95.70	\$81.18	\$68.64	\$51.48
\$4,858.00 - \$4,999.99	\$3,400.00	\$20,000.00	\$172.72	\$123.76	\$98.60	\$83.64	\$70.72	\$53.04
\$5,000.00 - \$5,142.99	\$3,500.00	\$20,000.00	\$177.80	\$127.40	\$101.50	\$86.10	\$72.80	\$54.60
\$5,143.00 - \$5,285.99	\$3,600.00	\$20,000.00	\$182.88	\$131.04	\$104.40	\$88.56	\$74.88	\$56.16
\$5,286.00 - \$5,428.99	\$3,700.00	\$20,000.00	\$187.96	\$134.68	\$107.30	\$91.02	\$76.96	\$57.72
\$5,429.00 - \$5,571.99	\$3,800.00	\$20,000.00	\$193.04	\$138.32	\$110.20	\$93.48	\$79.04	\$59.28

Benefit Policy Schedule (continued)

			Monthly Premiums					
Monthly Salary	Monthly Disability Benefit	Accidental Death Benefit	Plan I (1st/4th)	Plan II (15th)	Plan III (31st)	Plan IV (61st)	Plan V (91st)	Plan VI (151st)
\$5,572.00 - \$5,714.99	\$3,900.00	\$20,000.00	\$198.12	\$141.96	\$113.10	\$95.94	\$81.12	\$60.84
\$5,715.00 - \$5,857.99	\$4,000.00	\$20,000.00	\$203.20	\$145.60	\$116.00	\$98.40	\$83.20	\$62.40
\$5,858.00 - \$5,999.99	\$4,100.00	\$20,000.00	\$208.28	\$149.24	\$118.90	\$100.86	\$85.28	\$63.96
\$6,000.00 - \$6,142.99	\$4,200.00	\$20,000.00	\$213.36	\$152.88	\$121.80	\$103.32	\$87.36	\$65.52
\$6,143.00 - \$6,285.99	\$4,300.00	\$20,000.00	\$218.44	\$156.52	\$124.70	\$105.78	\$89.44	\$67.08
\$6,286.00 - \$6,428.99	\$4,400.00	\$20,000.00	\$223.52	\$160.16	\$127.60	\$108.24	\$91.52	\$68.64
\$6,429.00 - \$6,571.99	\$4,500.00	\$20,000.00	\$228.60	\$163.80	\$130.50	\$110.70	\$93.60	\$70.20
\$6,572.00 - \$6,714.99	\$4,600.00	\$20,000.00	\$233.68	\$167.44	\$133.40	\$113.16	\$95.68	\$71.76
\$6,715.00 - \$6,857.99	\$4,700.00	\$20,000.00	\$238.76	\$171.08	\$136.30	\$115.62	\$97.76	\$73.32
\$6,858.00 - \$6,999.99	\$4,800.00	\$20,000.00	\$243.84	\$174.72	\$139.20	\$118.08	\$99.84	\$74.88
\$7,000.00 - \$7,142.99	\$4,900.00	\$20,000.00	\$248.92	\$178.36	\$142.10	\$120.54	\$101.92	\$76.44
\$7,143.00 - \$7,285.99	\$5,000.00	\$20,000.00	\$254.00	\$182.00	\$145.00	\$123.00	\$104.00	\$78.00
\$7,286.00 - \$7,428.99	\$5,100.00	\$20,000.00	\$259.08	\$185.64	\$147.90	\$125.46	\$106.08	\$79.56
\$7,429.00 - \$7,571.99	\$5,200.00	\$20,000.00	\$264.16	\$189.28	\$150.80	\$127.92	\$108.16	\$81.12
\$7,572.00 - \$7,714.99	\$5,300.00	\$20,000.00	\$269.24	\$192.92	\$153.70	\$130.38	\$110.24	\$82.68
\$7,715.00 - \$7,857.99	\$5,400.00	\$20,000.00	\$274.32	\$196.56	\$156.60	\$132.84	\$112.32	\$84.24
\$7,858.00 - \$7,999.99	\$5,500.00	\$20,000.00	\$279.40	\$200.20	\$159.50	\$135.30	\$114.40	\$85.80
\$8,000.00 - \$8,142.99	\$5,600.00	\$20,000.00	\$284.48	\$203.84	\$162.40	\$137.76	\$116.48	\$87.36
\$8,143.00 - \$8,285.99	\$5,700.00	\$20,000.00	\$289.56	\$207.48	\$165.30	\$140.22	\$118.56	\$88.92
\$8,286.00 - \$8,428.99	\$5,800.00	\$20,000.00	\$294.64	\$211.12	\$168.20	\$142.68	\$120.64	\$90.48
\$8,429.00 - \$8,571.99	\$5,900.00	\$20,000.00	\$299.72	\$214.76	\$171.10	\$145.14	\$122.72	\$92.04
\$8,572.00 - \$8,713.99	\$6,000.00	\$20,000.00	\$304.80	\$218.40	\$174.00	\$147.60	\$124.80	\$93.60
\$8,714.00 - \$8,856.99	\$6,100.00	\$20,000.00	\$309.88	\$222.04	\$176.90	\$150.06	\$126.88	\$95.16
\$8,857.00 - \$8,999.99	\$6,200.00	\$20,000.00	\$314.96	\$225.68	\$179.80	\$152.52	\$128.96	\$96.72
\$9,000.00 - \$9,142.99	\$6,300.00	\$20,000.00	\$320.04	\$229.32	\$182.70	\$154.98	\$131.04	\$98.28
\$9,143.00 - \$9,285.99	\$6,400.00	\$20,000.00	\$325.12	\$232.96	\$185.60	\$157.44	\$133.12	\$99.84
\$9,286.00 - \$9,428.99	\$6,500.00	\$20,000.00	\$330.20	\$236.60	\$188.50	\$159.90	\$135.20	\$101.40
\$9,429.00 - \$9,570.99	\$6,600.00	\$20,000.00	\$335.28	\$240.24	\$191.40	\$162.36	\$137.28	\$102.96
\$9,571.00 - \$9,713.99	\$6,700.00	\$20,000.00	\$340.36	\$243.88	\$194.30	\$164.82	\$139.36	\$104.52
\$9,714.00 - \$9,856.99	\$6,800.00	\$20,000.00	\$345.44	\$247.52	\$197.20	\$167.28	\$141.44	\$106.08
\$9,857.00 - \$9,999.99	\$6,900.00	\$20,000.00	\$350.52	\$251.16	\$200.10	\$169.74	\$143.52	\$107.64
\$10,000.00 - \$10,142.99	\$7,000.00	\$20,000.00	\$355.60	\$254.80	\$203.00	\$172.20	\$145.60	\$109.20
\$10,143.00 - \$10,285.99	\$7,100.00	\$20,000.00	\$360.68	\$258.44	\$205.90	\$174.66	\$147.68	\$110.76
\$10,286.00 - \$10,428.99	\$7,200.00	\$20,000.00	\$365.76	\$262.08	\$208.80	\$177.12	\$149.76	\$112.32
\$10,429.00 - \$10,570.99	\$7,300.00	\$20,000.00	\$370.84	\$265.72	\$211.70	\$179.58	\$151.84	\$113.88
\$10,571.00 - \$10,713.99	\$7,400.00	\$20,000.00	\$375.92	\$269.36	\$214.60	\$182.04	\$153.92	\$115.44
\$10,714.00 - And Over	\$7,500.00	\$20,000.00	\$381.00	\$273.00	\$217.50	\$184.50	\$156.00	\$117.00

Plan Benefit Highlights

Maximum Benefit Period

Benefits are payable up to the period of time shown in the chart below, based on your age as of the Disability date for when a covered Injury or Sickness begins.

Age Maximum Benefit Period	
Less than age 60	To Social Security Normal Retirement Age (SSNRA)*
60	60 months, or to SSNRA*, whichever is greater
61	48 months, or to SSNRA*, whichever is greater
62	42 months, or to SSNRA*, whichever is greater
63	36 months, or to SSNRA*, whichever is greater
64	30 months, or to SSNRA*, whichever is greater
65	24 months, or to SSNRA*, whichever is greater
66	21 months, or to SSNRA*, whichever is greater
67	18 months, or to SSNRA*, whichever is greater
68	15 months, or to SSNRA*, whichever is greater
Age 69 or older	12 months, or to SSNRA*, whichever is greater

^{*}Age at which you are entitled to unreduced Social Security benefits based on current Social Security Amendments.

Social Security Filing Assistance

If you are a candidate for social security Disability benefits, we can assist you with the application and appeal process.

When Coverage Begins

Certificates will become effective on the requested effective date following the date we approve the application, provided you are on active employment and premium has been paid.

Physician Expense Benefit

Injury - \$150.00 per Injury Sickness - \$50.00

If you need personal treatment by a physician due to an Injury or Sickness, we will pay the amount shown above provided no other claim has been paid under the policy. This benefit will be paid for Sickness only if the treatment is received during one full day of Disability during which you missed one full day of work. To be eligible for more than one payment for the same or related condition due to Sickness, you must have returned to work for at least 14 consecutive scheduled workdays. You are not required to miss one full day of work in order to receive the Injury Benefit.

Accidental Death Benefit

A lump sum of \$20,000 will be paid to your designated beneficiary if you die as the direct result of an Injury within 90 days after the Injury.

Hospital Confinement Benefit

A Hospital Confinement Benefit will be paid each day you are confined as a patient in a Hospital due to an Injury or Sickness, for up to 60 days. The amount payable is 1 times the Disability Benefit which will be pro-rated on a daily basis. This benefit will not be reduced by Deductible Sources of Income. The Hospital confinement must be at least 18 continuous hours in duration. This benefit will begin after you've met your elimination period.

Waiver of Premium

No premium payments are required while you are receiving payments under the plan after Disability payments have been received for 180 consecutive days. We will require proof annually that you remain Disabled during that time.

Donor Benefit

If you are Disabled as a result of being an organ or tissue donor, we will pay your benefit as any other Sickness under the terms of the plan.



Plan Benefit Highlights

Offsets With Other Sources of Income

Deductible Sources of Income include:

- · Other group Disability income.
- Governmental or other retirement system, whether due to Disability, normal retirement or voluntary election of retirement benefits.
- United States Social Security Act or similar plan or act, including any amounts due your dependent(s) on account of your Disability.
- · State Disability.
- Unemployment compensation.
- Sick leave or other salary or wage continuance plans provided by the employer which extend beyond 60 (Plans I, II, III, & IV), 90 (Plan V) and 150 (Plan VI) calendar days from the date of Disability.

We reserve the right to estimate these Deductible Sources of Income that you may receive as defined in your certificate.

Minimum Disability Benefit

The Minimum Disability Benefit is 10% of the Monthly Disability Benefit or \$100.00, whichever is greater.

If You Are Disabled Due to a Covered Disability and Not Working

Your Disability payment will be the Disability Benefit described in the benefit schedule less any Deductible Sources of Income you receive or are entitled to receive. No Disability payment will be provided for any period in which you are not under the regular and appropriate care of a physician.

Return To Work Incentives: Disabled and Working

If you are Disabled and working, you may be eligible to continue to receive a percentage of your Disability payment in addition to your Disability earnings. If your Disability earnings exceed 80% of your monthly compensation, payments will stop and your claim will end.

Family Care Benefit

If you are Disabled and working and have one or more eligible family members, you may be eligible for a Family Care Benefit. This benefit is for expenses incurred up to 25% of your Monthly Disability Benefit. Your Disability earnings, gross Disability Benefit, and Family Care Benefit cannot exceed 100% of your monthly compensation. Payment of this benefit ends when you cease to be eligible for benefits under the Disabled and working provision of the policy.

Worksite Accommodation

As a part of our claims evaluation process, if worksite modifications may assist your return to work, we will evaluate your claim for appropriate action.

Mental Illness Limited Benefit

If you are Disabled due to a mental illness, benefits will be provided for up to 2 years, not to exceed the maximum Disability period.

Alcoholism and Drug Addiction Limited Benefit

If you are Disabled due to alcoholism or drug addiction, a limited benefit of up to 15 days for each Disability will be paid. Benefits will not be paid beyond the maximum benefit period. If drug addiction is sustained at the hands of, or while under the regular and appropriate care of a physician in the course of treatment for Injury or Sickness, it will be covered the same as any other Sickness.

Special Conditions Limited Benefit

If you are Disabled due to Special Conditions and under the regular and appropriate care of a physician, benefits will be provided for up to 2 years. Special Conditions means: chronic fatigue syndrome; fibromyalgia; any disease, disorder, accident or Injury of the neck or back not resulting in hemiplegia, paraplegia, or quadriplegia; environmental allergic illness including, but not limited to sick building syndrome and multiple chemical sensitivity; and Self-Reported Symptoms. Self-Reported Symptoms are symptoms that the insured tells their physician that are not verifiable using tests, procedures or clinical examinations. Examples include: headaches, pain, fatigue, stiffness, soreness, ringing in ears, dizziness, numbness, or loss of energy.

Pre-Existing Condition Limitation

A limited benefit up to 1 month's Disability Benefit will be payable for Disability due to a Pre-Existing Condition. This provision will not apply if you have: gone treatment-free; incurred no expense; taken no medication; and received no diagnosis or advice from a physician, for 12 consecutive months for such condition(s).

This limitation will not apply to a Disability resulting from a Pre-Existing Condition that begins after you have been continuously covered under the policy for 24 months.

Any increase in benefits will be subject to this Pre-Existing Condition limitation. A new Pre-Existing Condition period must be met with respect to any increase applied for and approved by us.

Pre-Existing Condition means a disease, Injury, Sickness, physical condition or mental illness for which you: had treatment; incurred expense; took medication; received care or services including diagnostic testing or related measures; or received a diagnosis or advice from a physician, during the 12 month period immediately before your effective date of coverage. The term Pre-Existing Condition will also include conditions which are related to such disease, Injury, Sickness, physical condition, or mental illness.

Benefit Riders and Limitations

Hospital Indemnity Limited Benefit Rider

This rider is designed to pay a daily benefit amount for a Hospital Confinement, up to a maximum of 90 days, if you are confined to a Hospital.

Benefits are not payable for Injury or Sickness incurred in the first 12 months of coverage due to a Pre-Existing Condition as defined in the base policy. Patient must be confined to a Hospital for a minimum of 18 hours and charged room and board.

Daily Benefit	Monthly Premium
\$100.00	\$6.00
\$150.00	\$9.00



Spousal Accident Only Disability Benefit Rider

This rider is designed to provide a monthly benefit if your Spouse suffers a Disability due to a non-occupational accident.

Pays a monthly benefit amount to you for your Spouse who is Disabled as a result of a non-occupational accident. Benefits begin on the 31st consecutive day after the Injury and will continue for up to two years.

Monthly Benefit Amount	Annual Salary	Monthly Premium
\$500.00	up to \$10,000.00	\$4.00
\$1,000.00	\$10,001.00 - \$20,000.00	\$8.00
\$1,500.00	\$20,001.00 - \$30,000.00	\$12.00
\$2,000.00	\$30,001.00 and over	\$16.00

COBRA Funding Rider

This rider is designed to help cover the cost of COBRA premiums if you elect COBRA coverage while you are receiving Disability Benefits.

In order to receive benefits under this rider, you must: be receiving benefits under your Disability base plan; elect medical COBRA coverage; and be paying medical COBRA premiums. This benefit will pay up to the end of the Disability benefit period or to the end of your medical COBRA benefit period, whichever occurs first.

Monthly Benefit Amount	Monthly Premium
\$300.00	\$4.50
\$400.00	\$6.00
\$500.00	\$7.50
\$600.00	\$9.00

Survivor Benefit Rider

This rider is designed to provide a benefit to your beneficiary or estate, if you die while receiving Disability Benefits.

Benefits are payable if you have been Disabled and not working for at least 90 days, and die while receiving Disability Benefits. Pays a monthly benefit up to one year or until the maximum Disability period is exhausted, whichever occurs first.

Monthly Benefit Amount	Monthly Premium
\$2,000.00	\$6.80

Critical Illness Benefit Rider

This rider is designed to provide a lump sum benefit based on diagnosis of a certain Critical Illness.

Benefits are payable at a one-time lump sum benefit amount based on diagnosis of the following conditions heart attack, stroke, kidney failure, paralysis, or major organ failure. In the case of heart attack, a physician must make the diagnosis and treatment must occur within 72 hours of the onset of symptoms.

Benefit Amount	Monthly Premium
\$10,000.00	\$9.80
\$15,000.00	\$13.18
\$20,000.00	\$16.56
\$25,000.00	\$19.94

Benefit Rider Limitations and Exclusions

Hospital Indemnity Limited Benefit Rider

The Hospital Confinement Benefit will not be payable for an Injury or Sickness incurred in the first 12 months of coverage if the Injury or Sickness is caused by or resulting from a Pre-Existing Condition as defined in the policy. In addition to the exclusions listed in the policy, no benefits will be payable under this rider for any Hospital confinement that is caused by or resulting from mental illness or drug or alcohol abuse. Benefits are reduced by 50% at age 70. Successive Hospital stays will be considered as one confinement if they are separated by less than 90 days of confinement to a Hospital.

The term "Hospital" shall not include an institution used by you as a place for rehabilitation; a place for rest or for the aged; a nursing or convalescent home; a long-term nursing unit or geriatrics ward; or as an extended care facility for the care of convalescent, rehabilitative, or ambulatory patients.

Critical Illness Benefit Rider

The Critical Illness Benefit rider will not be payable for any loss caused by or resulting from: a Critical Illness when the date of diagnosis occurs during the waiting period; a Critical Illness diagnosed outside of the United States; or a Sickness or Injury not specifically defined in this Rider.

No Critical Illness Benefit will be payable for a Critical Illness which is caused by or resulting from a Pre-Existing Condition when the Critical Illness date of diagnosis occurs before you have been continuously covered under this rider for 12 consecutive months. Following 12 consecutive months this exclusion does not apply.

Pre-Existing Condition means a disease, Injury, Sickness, physical condition or mental illness for which you have experienced any of the following: treatment; incurred expense; took medication; received care or services including diagnostic testing or related measures; or received a diagnosis or advise from a physician, during the 12-month period immediately before the effective date of this rider. The term Pre-Existing Condition will also include conditions which are related to such disease, Injury, Sickness, physical condition or mental illness. Benefits reduce by 50% at age 70. No benefits will be paid for a Critical Illness when the date of diagnosis occurs during the Critical Illness waiting period. The waiting period is 30 days from the effective date of this rider.

COBRA Funding Benefit Rider

Proof of election of medical COBRA continuation must be provided to American Fidelity. Proof of continued medical COBRA participation will be required before benefits are paid under this rider. Your employment must have terminated for the benefit to be payable.

Spousal Accident Only Disability Benefit Rider

This rider does not provide benefits for your Spouse for any Disability, fatal or non-fatal, which results from any of the following: intentionally self-inflicted Injury while sane or insane; an act of war, declared or undeclared; Injury sustained or contracted while in the service of the armed forces of any country; committing a felony; penal incarceration. American

Fidelity will not pay benefits during any period for which your Spouse is incarcerated in a penal or correctional institution or for any Injury that occurs while your Spouse is incarcerated in a penal or correctional institution; Injury arising out of and in the course of any occupation for wage or profit or for which your Spouse is entitled to Workers' Compensation. The term "entitled to Workers' Compensation" shall also include Workers' Compensation claim settlements which occur via compromise and release. Further, no benefits will be paid under this policy for any period during which your Spouse is entitled to Workers' Compensation benefits; participation in any sport for wage or profit; participation in any contest of speed in a power driven vehicle for wage or profit.

Spouse means the person you are lawfully married to who is less than age 70. Your spouse must be engaged in Full Time Employment for benefits to be payable. Full Time Employment means your spouse is employed an average of 25 or more hours per week for pay or benefits. Full Time Employment does not include any hours your spouse is working while self-employed. No benefits are payable for your Spouse under this rider for a Disability from an Injury that occurred outside of the United States or its territories. No benefit will be provided for any period in which your Spouse is not under the regular and appropriate care of a physician. No benefits will be paid for any Injury to your Spouse which is caused by or resulting from Spousal abuse.

Survivor Benefit Rider

The policy does not cover any loss, fatal or non-fatal, which results from: intentionally self-inflicted Injury while sane or insane; an act of war, declared or undeclared; Injury sustained or Sickness contracted while in the service of the armed forces of any country; committing a felony; penal incarceration.

American Fidelity will not pay benefits for Disability or any other loss for any period for which you are incarcerated in a penal or correctional institution for a period of 30 consecutive days or longer; or Injury or Sickness arising out of and in the course of any occupation for wage or profit or for which you are entitled to Workers' Compensation. No Disability payment will be provided for any period in which you are not under the regular and appropriate care of a physician.

Your coverage with respect to the riders listed above will end on the earliest of these dates: the end of the last period for which premium has been paid; the date you notify us in writing to terminate coverage; the date the rider is discontinued; the date the policy is discontinued; or the date your employment terminates.

Availability of riders may vary by state, employer and shortterm coverage with a benefit period of less than 12 months. Additional riders are subject to our general underwriting guidelines and coverage is not guaranteed. Riders have limitations, exclusions, and waiting periods. Refer to your policy for complete details. These riders will terminate on the same date as the policy or certificate to which it is attached.

Policy Exclusions

The policy does not cover any loss, fatal or non-fatal, resulting from:

- Intentionally self-inflicted Injury while sane or insane.
- An act of war, declared or undeclared.
- Injury sustained or Sickness contracted while in the service of the armed forces of any country.
- · Committing a felony.
- Penal incarceration. We will not pay benefits for Disability or any other loss during any period for which you are incarcerated in a penal or correctional institution for a period of 30 consecutive days or longer.
- Injury or Sickness arising out of and in the course of any occupation for wage or profit or for which you are entitled to Workers' Compensation.

The term "entitled to Workers' Compensation" shall also include Workers' Compensation claim settlements that occur via compromise and release. Further, no benefits will be paid under this policy for any period during which you are entitled to Workers' Compensation benefits.

Your coverage may be extended for up to 1 year during a leave of absence approved in writing by your employer. Coverage will continue as long as the group policy remains in force, the premiums are paid and you remain eligible for the coverage under the policy. Your coverage will end when you no longer qualify as an insured, you retire, you are not on active employment, or your employment terminates. Your coverage can be terminated on any premium due date with 31 days advance notice. If premium rates are increased, we will provide a 60 day advance notice.



Your benefits, all in one place.

Manage your American Fidelity benefits and reimbursement accounts through your online account or the AFmobile® app.

Policy provisions and benefits may vary if you reside in a state other than your employer's state of domicile.

Pre-Existing Conditions may apply.

This brochure highlights important features of the policy. Please refer to your certificate for complete details.



Underwritten and administered by: American Fidelity Assurance Company 800-662-1113 • americanfidelity.com

C11 CANCER Insurance Plan

Underwritten by American Fidelity Assurance Company



Limited Benefit Cancer Expense Insurance Policy



Cancer C11 Insurance

Focus on the fight

A Cancer diagnosis may be both a physical and emotional drain. But thanks to advances in medicine and procedures to treat Cancer, more and more people are beating the disease. However, with the arrival of these advances also comes the continuing rise in the cost of Cancer treatment.

AF™ Limited Benefit Individual Cancer Insurance offers a solution to help you and your family focus on fighting the disease.

Cancer Insurance Benefits

With over 25 benefits specifically designed to help with the financial impact of being diagnosed, **Individual Cancer Insurance** may help pay for expenses not covered by your major medical insurance.

Example Cancer insurance benefits include:



Experimental Treatment

This benefit may help pay for experimental treatment to give you alternatives in your healing. These treatment types may not be covered by major medical plans.



Transportation and Lodging

This benefit may help pay for qualified transportation and lodging for the patient and a family member.

Plan Highlights

This plan is designed to help cover expenses, should you be diagnosed with cancer. With more than 25 built-in plan benefits, this plan provides benefits for the treatment of cancer, transportation, hospitalization, and more.

In addition, this is a portable plan, so you own the policy. You can take the coverage with you if you choose to leave your current job, and your premiums will not increase because you left your employment.

American Fidelity's Limited Benefit Cancer Insurance features:

- Helps cover expenses for the treatment of Cancer, transportation, hospitalization, and more.
- Benefits paid directly to you to be used however you see fit.
- Portable to take with you even if you leave employment.
- Coverage options available for you, your spouse, and your children under age 26.

SCREENING BENEFIT+

Receive a benefit for your annual internal cancer screening test, including but not limited to Mammogram, PAP, Prostate-Specific Antigen Blood Test (PSA), Chest X-ray, Flexible Sigmoidoscopy, ThinPrep Pap test, and Colonoscopy.

DIAGNOSTIC AND PREVENTION BENEFIT (per calendar year)		
Basic	Enhanced	
\$60	\$75	

Plan Options

You can take advantage of the following options to extend coverage to your family:

Individual Plan

The Insured, age 18 through 70, at the date of policy issue, is the only Covered Person.

• Single Parent Family Plan

The Insured, age 18 through 70, at the date of policy issue, and each Eligible Child, to age 26, or as defined in the policy.

Family Plan

The Insured and spouse age 18 through 70, at the date of policy issue, and Eligible Child, to age 26, or as defined in the policy.

[†]The premium and amount of benefits vary based upon the plan selected.

Schedule of Benefits by Plan

Marketed by: First Financial Group of America

	Basic	Enhanced
SCREENING BENEFITS		
Diagnostic and Prevention Benefit (one per calendar year)	\$60	\$75
Cancer Screening Follow-Up Benefit (one per calendar year)	\$60	\$75
TREATMENT BENEFITS		
Radiation Therapy/Chemotherapy/Immunotherapy Benefit (per 12-month period) (Actual Charges)	up to \$15,000	up to \$20,000
Medical Imaging Benefit (per image - max 2 per calendar year)	\$200	\$300
Hormone Therapy Benefit (per treatment - max 12 treatments/calendar year)	\$50	\$50
Administrative/Lab Work Benefit (per calendar month)	\$75	\$100
Blood, Plasma, and Platelets Benefit (per day) (per calendar year max)	\$150 \$7,500	\$200 \$10,000
Experimental Treatment Benefit	Paid as any non-ex	perimental benefit
Bone Marrow/Stem Cell Transplant Benefit Autologous (Patient provided) (per calendar year) Non-autologous (Donor provided) (per calendar year)	\$1,000 \$3,000	\$1,500 \$4,500
Donor Benefit	\$1,000 per donation	
Inpatient Special Nursing Services Benefit (benefit per day while Hospital Confined)	\$150	\$150
Dread Disease Benefit (benefit per day for the first 30 days per Hospital Confinement) (benefit per day thereafter)	\$200 \$400	\$300 \$600
HOSPITALIZATION BENEFITS		
Hospital Confinement Benefit* (per day for the first 30 days) (per day after the first 30 days of Hospital Confinement)	\$200 \$400	\$300 \$600
Drugs & Medicine Benefit Hospital Confinement (per Confinement) Outpatient (per prescription - \$100 monthly max for Basic; \$150 for Enhanced) per calendar month	\$200 \$50	\$300 \$50
Attending Physician Benefit (per day while Hospital Confined)	\$40	\$50
U.S. Government/Charity Hospital or HMO Benefit (per day in lieu of most benefits) Hospital Confinement Outpatient Services	\$200 \$200	\$300 \$300
AMBULANCE, TRANSPORTATION, & LODGING BENEFITS		
Ambulance Benefit (per trip - max 2 trips any combination per confinement) Ground Air	\$200 \$2,000	\$200 \$2,000
Transportation & Lodging Benefit (Patient and/or Family) Transportation (\$1,500 max per round trip; max 12 trips/calendar year) Outpatient Lodging (per day up to 90 days per calendar year)	Coach fare or \$.50/mile by car \$60	Coach fare or \$.50/mile by car \$80

Schedule of Benefits by Plan⁺ (continued)

	Basic	Enhanced
SURGICAL TREATMENT BENEFITS		
Surgical Benefit Unit Dollar Amount (per surgical unit) Maximum Per Operation	\$30 \$3,000	\$40 \$4,000
Anesthesia Benefit	25% of the amount paid for covered surgery	
Outpatient Hospital or Ambulatory Surgical Center Benefit (per day)	\$400	\$600
Second & Third Surgical Opinion Benefit (per diagnosis) (Additional \$300 for 3rd if required)	\$300	\$300
CONTINUING CARE BENEFITS		
Prosthesis Benefit Non-Surgical (per device - 1 per site, lifetime max of 3) Surgical Implantation (per device, includes surgical fee - 1 per site, lifetime max of 2) Hair Prosthesis (once per life)	\$150 \$1,500 \$150	\$200 \$2,000 \$200
Extended Care Facility Benefit (per day for up to the same number of days of paid Hospital Confinement)	\$75	\$100
Physical or Speech Therapy Benefit (per visit up to 4 per calendar month - lifetime max of \$1,000)	\$25	\$25
Hospice Care Benefit (per day - \$13,500 lifetime max for Basic; \$18,000 lifetime max for Enhanced)	\$75	\$100
Home Health Care Benefit (per day for up to the same number of days of paid Hospital Confinement)	\$75	\$100
Waiver of Premium (as long as the primary insured remains disabled)	pays 90 continuous days	

Refer to Plan Benefit Highlights for more complete Benefit Descriptions and limits on the Cancer Insurance Plan.

Enhance your plan⁺⁺ Critical Illness Rider

Thanks to medical technology, more people are surviving critical illnesses. This rider is designed to help with the cost associated with surviving these types of illnesses.

Schedule of Benefits		
	Cancer Benefit (per unit - maximum \$10,000)	\$2,500
	Heart Attack/Stroke Benefit (per unit - maximum \$10,000)	\$2,500

Summary of Critical Illness Rider Benefits:

- Pays when diagnosed after 30-day Critical Illness Waiting Period with Internal Cancer or Heart Attack/Stroke, depending upon the Critical Illness coverage elected at time of application.
- Pays the specified Maximum Benefit Amount per Covered Critical Illness, as defined under this rider (this rider only pays a benefit for the first to occur of either a heart attack or stroke).
- Each benefit is a one-time paid benefit.
- All Critical Illness amounts reduce by 50% at age 70.

Hospital Intensive Care Unit Rider

This rider can provide a benefit to help by paying for each day a Covered Person is confined in an Intensive Care Unit (ICU), as defined in the rider.

Schedule of Benefits		
ICU Confinement Benefit (per day up to 30 days)	\$600	
Ambulance Benefit (per admission in an ICU)	\$100	

Summary of Hospital ICU Rider Benefits:

- Confinement must be due to an accident or sickness and begin after the effective date of coverage under this rider.
- A day is defined as a 24-hour period.
- If confined to an ICU for a portion of a day, a pro rata share of the daily benefit will be paid.
- For ambulance charges, \$100 for transportation to a Hospital where the Covered Person is admitted to an ICU within 24 hours of arrival.
- All ICU amounts reduce by 50% at age 70.

⁺The premium and amount of benefits provided vary based upon the plan selected.

⁺⁺Availability of riders may vary by state and employer. Additional riders are subject to our general underwriting guidelines and coverage is not guaranteed.

Plan Benefits Highlights

Plan Benefit Highlights

Only loss for Cancer The policy pays only for loss resulting from definitive Cancer treatment including direct extension, metastatic spread or recurrence. Proof must be submitted to support each claim. The policy also covers other conditions or diseases directly caused by Cancer or the treatment of Cancer. The policy does not cover any other disease, sickness, or incapacity, even though after contracting Cancer it may have been aggravated or affected by Cancer or the treatment of Cancer except for conditions specifically provided in the dread disease benefit.

Cancer means a disease which is manifested by autonomous growth (malignancy) in which there is uncontrolled growth, function, or spread (local or distant) of cells in any part of the body. This includes Cancer in situ and malignant melanoma. It does not include other conditions which may be considered precancerous or having malignant potential such as: leukoplakia; hyperplasia; polycythemia; actinic keratosis; myelodysplastic and non-malignant myeloproliferative disorders; aplastic anemia; atypia; non-malignant monoclonal gammopathy; carcinoid; or pre-malignant lesions, benign tumors or polyps.

All diagnosis of Cancer must be positively diagnosed by a legally licensed doctor of medicine certified by the American Board of Pathology or American Board of Osteopathic Pathology. Benefits under this policy pays the benefit amount shown per covered person due to a covered Cancer unless otherwise specified.

Diagnostic, Prevention and Cancer Screening Benefit Pays for a generally medically recognized internal Cancer screening test when a charge is incurred for the test. Tests include but are not limited to mammogram, ThinPrep pap test, prostate-specific antigen blood test (PSA), colonoscopy, and chest x-ray. Refer to the policy for more examples. Screening tests payable under this benefit will ONLY be paid under this benefit and does not include any test payable under the medical imaging benefit. This benefit is available without a diagnosis of Cancer.

Cancer Screening Follow-Up Benefit Payable for one invasive follow-up screening test needed due to an abnormal result from a covered screening test. Diagnostic surgeries which result in a positive diagnosis of Cancer will be paid under the surgical benefit.

Radiation/Chemotherapy/Immunotherapy Benefit Pays the Actual Charges up to the maximum amount shown when radiation therapy, chemotherapy, or immunotherapy is received as defined in the policy, per 12-month period. The 12-month period begins on the first day the covered radiation therapy, chemotherapy, or immunotherapy is received. This benefit does not cover other procedures related to radiation/ chemotherapy/immunotherapy. This benefit does not include any drugs/ medicines covered under the drugs and medicine benefit or the hormone therapy benefit. Actual Charges means the amount actually paid by or on behalf of the insured person and accepted by the provider for services provided.

Medical Imaging Benefit Pays the indemnity amount for either an MRI; CT scan; CAT scan; or PET scan when performed at the request of a physician.

Hormone Therapy Benefit Drugs and medicines covered under the drugs and medicine benefit or the radiation/chemotherapy/ immunotherapy benefit are not included. This benefit does not cover associated administrative processes.

Administrative/Lab Work Benefit Pays when procedures related to radiation therapy/chemotherapy/immunotherapy treatment occur and benefits are payable during the same calendar month as the radiation therapy/chemotherapy/immunotherapy benefit.

Blood, Plasma and Platelets Benefit Benefits for blood, plasma and platelets are only provided under this benefit. Laboratory processes and colony stimulating factors are not covered.

Bone Marrow/Stem Cell Transplant Benefit Harvesting of bone marrow or stem cells from a donor are not covered under this benefit.

Hospital Confinement Benefit Payable while confined to a Hospital for at least 18 continuous hours. *A Hospital is not an institution, or part thereof, used as: a hospice unit, including any bed designated as a hospice or swing bed; a convalescent home; a rest or nursing facility; a rehabilitative facility; an extended care facility; a skilled nursing facility; or a facility primarily affording custodial, educational care, or care or treatment for persons suffering from mental diseases or disorders, or care for the aged, or drug or alcohol addiction. This benefit is not payable for outpatient treatment.

Drugs and Medicine Benefit Pays for anti-nausea and pain medication prescribed by a physician and administered while also receiving radiation therapy/chemotherapy/immunotherapy, a covered surgery, or a bone marrow/stem cell transplant. It does not include associated administrative processes or drugs or medicines covered under the radiation therapy/chemotherapy/immunotherapy benefit or the hormone therapy benefit.

Attending Physician Benefit Pays for one physician's visit per day when the services of a physician, other than a surgeon, are required while confined in a Hospital.

U.S. Government/Charity Hospital /HMO Benefit Payable when an itemized list of services is not available due to confinement in a charity Hospital or a Hospital owned or operated by the U.S. government or covered under an HMO or diagnostic related group where no charges are made for treatment of Cancer or a covered dread disease. This benefit will be paid in lieu of most benefits covered under this policy.

Ambulance Benefit If air and ground ambulance services are both required on the same day, we will only pay the higher benefit amount. The covered person must be admitted as an inpatient and Hospital confined for at least 18 consecutive hours.

Transportation and Lodging Benefits Pays a benefit for transportation by scheduled bus, plane or train, or by car and outpatient lodging to receive radiation therapy, chemotherapy, or immunotherapy treatment, bone marrow or stem cell transplant, or surgery in a Hospital not available locally and at least 50 miles from the covered person's residence. Payable for the covered person and one adult family member. If traveling in the same car or lodging in the same room, the benefit is payable only for the covered person. Travel must be within the United States or its Territories.

Surgical Benefit Payable when a surgical operation is performed for covered diagnosed Cancer, skin Cancer, or reconstructive surgery due to Cancer. Benefits are calculated up to a maximum benefit by multiplying the surgical unit value assigned to the procedure, as shown in the most current physician's relative value table, by the unit dollar amount shown in the policy. Two or more surgical procedures performed through the same incision will be considered one operation and benefits will be limited to the most expensive procedure. Diagnostic surgeries that result in a negative diagnosis of Cancer are not covered under this benefit. Bone marrow surgeries, surgeries to implant a permanent prosthetic device, are not covered under this benefit. This benefit is payable for reconstructive breast surgery performed on a non-diseased breast to establish symmetry with a diseased breast when reconstructive surgery on the diseased breast is performed while covered under this policy. Reconstructive surgery to the non-diseased breast must occur within 24 months of the reconstructive surgery of the diseased breast.

Plan Benefit Highlights (continued)

Anesthesia Benefit Services of an anesthesiologist for bone marrow transplants, skin Cancer or surgical prosthesis implantation are not covered.

Outpatient Hospital or Ambulatory Surgical Center Benefit Surgical procedures for skin Cancer are not covered.

Second and Third Surgical Opinion Benefit Payable once per diagnosis of Cancer for a second surgical opinion, and a third if the second disagrees with the first. Surgical opinions for reconstructive, skin Cancer, or prosthesis surgeries are not covered.

Prosthesis Benefit Payable for a prosthetic device and, if surgery required, its surgical implantation. Prosthetic related supplies such as special bras or ostomy pouches and supplies are not covered. **Hair Prosthesis Benefit** is payable once per covered person per lifetime when a hair prosthesis is needed.

Extended Care Facility Benefit Pays for physician authorized confinement that begins within 14 days after a Hospital confinement.

Physical or Speech Therapy Benefit Therapy must be provided by a caregiver licensed in physical or speech therapy.

Hospice Care Benefit Payable when a physician determines terminal illness with life expectancy of 6 months or less and approves hospice care at home or in a hospice facility. This benefit does not include well baby care, volunteer services, meals, housekeeping services, or family support after the death.

Home Health Care Benefit Pays for physician authorized private nursing care that begins within 14 days of a hospital confinement. This benefit does not include nutrition counseling, medical social services, medical supplies, prosthesis or orthopedic appliances, rental or purchase of durable medical equipment, drugs or medicines, child care, meals or housekeeping services, or physical or speech therapy. The service must be provided by a nurse or home health nurse's aid and can not be a family member.

Waiver of Premium Benefit If the primary insured becomes disabled due to Cancer and remains so for more than 90 continuous days, we will pay all premiums for policy and rider(s) due after the 90th day so long as the primary insured remains disabled. "Disabled" means the primary insured's inability because of Cancer: to work at any job for which (s)he is qualified by education, training or experience; not working at any job for pay or benefits; and under the care of a physician for the treatment of Cancer. The policy must be in force at the time disability begins and the primary insured must be under age 65.

Experimental Treatment Benefit Benefits for experimental treatment prescribed by a physician for treatment of Cancer will be provided the same as non-experimental treatment. Coverage for treatments received outside of the United States or its territories is not provided.

Donor Benefit Pays if a donor incurs expenses on behalf of a covered person for a covered surgery due to organ transplant or a bone marrow/ stem cell transplant. Blood donor expenses are not covered under this benefit.

Dread Disease Benefit Covered dread diseases are: addison's disease; amyotrophic lateral sclerosis; cystic fibrosis; diphtheria; encephalitis; grand mal epilepsy; legionnaire's disease; meningitis; multiple sclerosis; muscular dystrophy; myasthenia gravis; niemann-pick disease; osteomyelitis; poliomyelitis; reye's syndrome; rheumatic fever; rocky mountain spotted fever; sickle cell anemia; systemic lupus erythematosus; tay-sach's disease; tetanus; toxic epidermal; toxic shock syndrome; tuberculosis; tularemia; typhoid fever; whipple's disease.

Inpatient Special Nursing Services Benefit Pays when Hospital confined and receiving physician authorized special nursing care (other than that regularly furnished by a Hospital) of at least 8 consecutive hours during a 24 hour period.

See your policy for more information regarding the benefits listed above.

Eligibility The policy/rider(s) will be issued only to those persons who meet American Fidelity's insurability requirements, which includes satisfactory responses to medical questions. You, your lawful spouse and each natural, adopted or step child who is under 26 years of age are eligible to apply for coverage.

Limitations and Exclusions This policy pays only for loss resulting from definitive Cancer treatment including direct extension, metastatic spread, or recurrence. Proof must be submitted to support each claim. This policy also covers other conditions or diseases directly caused by Cancer or the treatment of Cancer.

Pre-Existing Condition A Pre-Existing Condition is a Cancer or dread disease for which, within 12 months prior to the effective date of coverage, medical advice, consultation or treatment, including prescribed medications, was recommended by or received from a member of the medical profession; or which symptoms manifested in such a manner as would cause an ordinarily prudent person to seek diagnosis, medical advice, or treatment. Pre–Existing Conditions specifically named or described as excluded in any part of the policy are never covered. No benefits are payable for any covered person for any loss incurred during the first year of the policy as a result of a Pre–Existing Condition.

Waiting Period The policy contains a 30-day waiting period during which no benefits will be paid under the policy. If any Cancer or dread disease is diagnosed before the end of the 30-day period immediately following the effective date, coverage will apply only to loss that is incurred after one year from the effective date. If any covered person is diagnosed as having a Cancer or dread disease during the 30-day period immediately following the effective date, you may elect to void the policy from the beginning and receive a full refund of premium. All benefits are payable only up to the maximum amount listed in the schedule of benefits in the policy.

Termination of Insurance Policy/rider(s) will terminate and coverage will end on the earliest of: the end of the grace period if the premium remains unpaid; or the end of the policy/rider(s) month in which we receive a written request from you to terminate the policy/rider(s); or the date of your death, if this is an Individual Plan. If the plan is other than individual the remaining covered persons may have the right to continue or convert their coverage. Coverage will terminate when they no longer meet the eligibility requirements.

For the spouse, policy/rider(s) will terminate and coverage will end on the earliest of: The end of the policy/rider(s) month in which we receive a written request from you to delete the spouse from the policy/rider(s); the end of the premium term in which a divorce, annulment, legal separation is obtained; or upon their death. For the child(ren), policy/rider(s) will terminate and coverage will end the earliest of: The end of the policy/rider(s) month in which we receive a written request from you to delete the child(ren) from the policy/rider(s); or upon their death.

Guaranteed Renewable You are guaranteed the right to renew your policy/rider(s) during your lifetime as long as you pay premiums when due or within the premium grace period. We have the right to increase premiums by class.

Limitations and Exclusions

Critical Illness Rider

Limitations and Exclusions Benefits will only be paid for a Covered Critical Illness as shown on the Policy Schedule page in the policy. No benefits will be provided for any loss caused by or resulting from: intentionally self-inflicted bodily injury, suicide or attempted suicide, whether sane or insane; or intentional self-injury; or alcoholism or drug addiction; or any act of war, declared or undeclared or any act related to war; or military service for any country at war; or a Pre-Existing Condition during the 12 month period following the Covered Person's Effective Date or a Covered Critical Illness when the Date of Diagnosis occurs during the Waiting Period, if applicable; or participation in any activity or event while intoxicated or under the influence of any narcotic unless administered by a Physician or taken according to the Physician's instructions; or participation in, or attempting to participate in, a felony, riot or insurrection (A felony is as defined by the law of the jurisdiction in which the activity takes place.) All Critical Illness amounts reduce by 50% at age 70.

Pre-Existing Condition as defined in the rider means any sickness or condition for which, within 12 months prior to the Effective Date of coverage under the rider, medical advice, consultation or treatment, including prescribed medications, was recommended by or received from a member of the medical profession, or for which symptoms manifested in such a manner as would cause an ordinarily prudent person to seek diagnosis, medical advice or treatment.) Internal Cancer does not include: other conditions that may be considered pre-cancerous or having malignant potential such as: Acquired immune deficiency syndrome (AIDS); or Actinic keratosis; or Myelodysplastic and nonmalignant myeloproliferative disorders; or Aplastic anemia; or Atypia; or Non-malignant monoclonal gammopathy; or Pre-malignant lesions, benign tumors or polyps; or Leukoplakia; or Hyperplasia; or Carcinoid; or Polycythemia; or Cancer in situ or any skin Cancer other than invasive malignant melanoma into the dermis or deeper. Heart Attack does not include congestive heart failure, atherosclerotic heart disease, angina, including unstable angina, coronary disease or any other dysfunction of the cardiovascular system. Stroke does not mean a head injury, transient ischemic attack, multi-infarct dementia, or chronic cerebrovascular insufficiency.

Waiting Period pays when diagnosed by a Physician after a 30-day Critical Illness Waiting Period with Internal Cancer or Heart Attack/ Stroke, depending upon the Critical Illness coverage elected at time of application.

Termination each Covered Person's coverage will terminate when the maximum benefit amount for the Covered Critical Illness(es) has been paid for him/her.

Hospital Intensive Care Unit Rider

Limitations and Exclusions No benefits will be provided during the first two years of the rider for Hospital Intensive Care Unit confinement caused by any heart condition when any heart condition was diagnosed or treated prior to the 30th day following the Covered Person's Effective Date of the rider (The heart condition causing the confinement need not be the same condition diagnosed or treated prior to the Effective Date.) Confinement caused by any other pre-existing condition will be covered as long as the confinement begins on or after the effective date of this rider. No benefits will be provided if the loss results from: attempted suicide whether sane or insane; intentional self-injury; alcoholism or drug addiction; or any act of war, declared or undeclared, or any act related to war; or military service for any country at war. No benefits will be paid for confinements in units such as: Surgical Recovery Rooms, Progressive Care, Burn Units, Intermediate Care, Private Monitored Rooms, Observation Units, Telemetry Units or Psychiatric Units not involving intensive medical care; or facilities which do not meet the standards for Intensive Care Unit as defined in the Rider. For a newborn child born within the tenmonth period following the effective date of the rider, no benefits will be provided for Hospital Intensive Care Unit Confinement that begins within the first 30 days following the birth of such child. All ICU and Ambulance amounts reduce by 50% at age 70.

Termination of Insurance this policy/rider(s) will terminate and coverage will end for all Covered Persons on the earliest of: the end of the grace period if the premium remains unpaid; or the end of the Policy/Rider(s) Month in which we receive a written request from you to terminate this policy/rider(s); or the date of your death, if this is an Individual Plan; or the date insurance has ceased on all persons covered under this policy/rider(s).

Cancer Insurance Premiums

Base Plan Monthly Premiums*

Basic	18-40	41-50	51-60	61+
Individual	16.30	23.60	32.60	44.20
1 Parent Family	24.40	35.20	48.70	65.90
2 Parent Family	31.80	45.70	63.30	85.80

Enhanced	18-40	41-50	51-60	61+
Individual	21.00	30.80	42.40	57.30
1 Parent Family	31.40	45.80	63.30	85.60
2 Parent Family	40.80	59.50	82.30	111.30

Optional Benefit Rider Monthly Premiums*

Hospital Intensive Care Unit Rider Monthly Premiums

ICU RIDER	18-40	41-50	51-60	61+
Individual	3.40	4.20	5.50	7.10
1 Parent Family	5.10	6.30	8.20	10.60
2 Parent Family	6.60	8.20	10.70	13.80

Optional Benefit Rider Monthly Premiums*

Critical Illness Rider Monthly Premiums

	CANCER ONLY												
	\$2,500			\$5,000			\$7,500			\$10,000			
	Ind	1 Parent Family	2 Parent Family	Ind	1 Parent Family	2 Parent Family	Ind	1 Parent Family	2 Parent Family	Ind	1 Parent Family	2 Parent Family	
18-40	1.50	2.20	2.90	3.00	4.40	5.80	4.50	6.60	8.70	6.00	8.80	11.60	
41-50	3.00	4.50	5.80	6.00	9.00	11.60	9.00	13.50	17.40	12.00	18.00	23.20	
51-60	4.90	7.30	9.40	9.80	14.60	18.80	14.70	21.90	28.20	19.60	29.20	37.60	
61+	7.10	10.60	13.80	14.20	21.20	27.60	21.30	31.80	41.40	28.40	42.40	55.20	

	Heart Attack/Stroke Only												
	\$2,500			\$5,000			\$7,500			\$10,000			
	Ind	1 Parent Family	2 Parent Family	Ind	1 Parent Family	2 Parent Family	Ind	1 Parent Family	2 Parent Family	Ind	1 Parent Family	2 Parent Family	
18-40	0.80	1.20	1.50	1.60	2.40	3.00	2.40	3.60	4.50	3.20	4.80	6.00	
41-50	2.10	3.10	4.10	4.20	6.20	8.20	6.30	9.30	12.30	8.40	12.40	16.40	
51-60	3.10	4.60	6.00	6.20	9.20	12.00	9.30	13.80	18.00	12.40	18.40	24.00	
61+	4.60	6.90	8.90	9.20	13.80	17.80	13.80	20.70	26.70	18.40	27.60	35.60	

*The premium and amount of benefits provided vary based upon the plan selected.
This is a brief description of the coverage. For complete benefits and other provisions, please refer to the policy and riders. This coverage does not replace Workers' Compensation Insurance. These products are inappropriate for people who are eligible for Medicaid Coverage.



View and print your policies or file a claim at americanfidelity.com

American Fidelity's Online Service Center provides you convenient, secure access to manage your account.

Guaranteed Renewable

You are guaranteed the right to renew your base policy during your lifetime as long as you pay premiums when due or within the premium grace period. We have the right to increase premiums by class.

Underwritten and administered by:



9000 Cameron Parkway • Oklahoma City, Oklahoma 73114 • 800-654-8489 • www.americanfidelity.com

Critical Illness Insurance



AFLAC | www.aflacgroupinsurance.com | 1.800.433.3036

If you've heard of heart attacks, strokes, organ transplants or paralysis, then you're familiar with critical illness. It's likely you or someone you know has experienced one of these life-altering events. Oftentimes, a critical illness has a powerful impact on people's lives, affecting their livelihood and finances.

A critical illness plan can help with the treatment costs of covered illnesses. Benefits are paid directly to you, unless otherwise assigned, giving you the choice of how to spend the money. Plus, there are plans available to provide coverage for you, your spouse and dependent children.

Prepare now for the unexpected with a critical illness insurance plan. The plan helps you focus on getting well rather than worrying about finances. Visit the Employee Benefits Center and view policy for more details.

Accident Insurance



Metlife | www.metlife.com | 1.800.438.6388

The costs associated with an injury can add up. Between hospital visits, exams and treatment, out-of-pocket costs could put you in a financial hardship. An accident plan pays benefits directly to you so you can determine where to spend the money. It's comforting to know that an accident insurance policy can be there through all stages of your care, from initial treatment to follow-up care. Accident coverage is available to you through payroll deduction and may provide a benefit for costs associated with:


- Concussions
- Lacerations
- Broken teeth

- Emergency room visits
- Ambulance, ground or air
- Intensive care unit

Aflac Group Critical Illness Advantage

INSURANCE – PLAN INCLUDES BENEFITS FOR CANCER AND HEALTH SCREENING

We help take care of your expenses while you take care of yourself.



The plan does not contain comprehensive adult wellness benefits as defined by law.



AGC1702007

AFLAC GROUP CRITICAL ILLNESS ADVANTAGE



Aflac can help ease the financial stress of surviving a critical illness.

Chances are you may know someone who's been diagnosed with a critical illness. You can't help notice the difference in the person's life—both physically and emotionally. What's not so obvious is the impact a critical illness may have on someone's personal finances.

That's because while a major medical plan may pay for a good portion of the costs associated with a critical illness, there are a lot of expenses that may not be covered. And, during recovery, having to worry about out-of-pocket expenses is the last thing anyone needs.

That's the benefit of an Aflac Group Critical Illness plan.

It can help with the treatment costs of covered critical illnesses, such as a heart attack or stroke.

More importantly, the plan helps you focus on recuperation instead of the distraction of out-of-pocket costs. With the Critical Illness plan, you receive cash benefits directly (unless otherwise assigned)—giving you the flexibility to help pay bills related to treatment or to help with everyday living expenses.

What you need, when you need it.

Group critical illness insurance pays cash benefits that you can use any way you see fit.



Here's why the Aflac Group Critical Illness plan may be right for you. For more than 60 years, Aflac has been dedicated to helping provide individuals and families peace of mind and financial security when they've needed it most. The Aflac Group Critical Illness plan is just another innovative way to help make sure you're well protected under our wing.

But it doesn't stop there. Having group critical illness insurance from Aflac means that you may have added financial resources to help with medical costs or ongoing living expenses.

The Aflac Group Critical Illness plan benefits include:

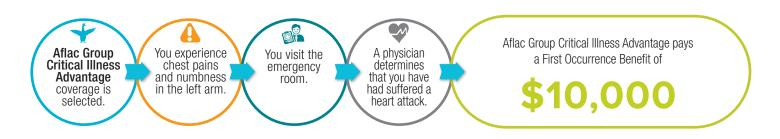
- Critical Illness Benefit payable for:
 - Cancer
 - Heart Attack (Myocardial Infarction)
 - Stroke
 - Kidney Failure (End-Stage Renal Failure)
 - Major Organ Transplant
 - Bone Marrow Transplant (Stem Cell Transplant)
 - Sudden Cardiac Arrest
- Health Screening Benefit

- Coronary Artery Bypass Surgery
- Non-Invasive Cancer
- Skin Cancer
- Coma
- Severe Burns
- Paralysis
- Loss of Sight/Speech/Hearing

Features:

- Benefits are paid directly to you, unless otherwise assigned.
- Coverage is available for you, your spouse, and dependent children.
- Coverage may be continued (with certain stipulations). That means you can take it with you if you change jobs or retire
- Fast claims payment. Most claims are processed in about four days.

How it works



Amount payable based on \$10,000 First Occurrence Benefit.

Benefits Overview

COVERED CRITICAL ILLNESSES:

CANCER (Internal or Invasive)	100%
HEART ATTACK (Myocardial Infarction)	100%
STROKE (Ischemic or Hemorrhagic)	100%
MAJOR ORGAN TRANSPLANT	100%
KIDNEY FAILURE (End-Stage Renal Failure)	100%
BONE MARROW TRANSPLANT (Stem Cell Transplant)	100%
SUDDEN CARDIAC ARREST	100%
SEVERE BURNS*	100%
PARALYSIS**	100%
COMA**	100%
LOSS OF SPEECH / SIGHT / HEARING**	100%
NON-INVASIVE CANCER	25%
CORONARY ARTERY BYPASS SURGERY	25%

INITIAL DIAGNOSIS

We will pay a lump sum benefit upon initial diagnosis of a covered critical illness when such diagnoses is caused by or solely attributed to an underlying disease. Cancer diagnoses are subject to the cancer diagnosis limitation. Benefits will be based on the face amount in effect on the critical illness date of diagnosis.

ADDITIONAL DIAGNOSIS

We will pay benefits for each different critical illness after the first when the two dates of diagnoses are separated by at least 6 consecutive months. Cancer diagnoses are subject to the cancer diagnosis limitation.

REOCCURRENCE

We will pay benefits for the same critical illness after the first when the two dates of diagnoses are separated by at least 6 consecutive months. Cancer diagnoses are subject to the cancer diagnosis limitation.

CHILD COVERAGE AT NO ADDITIONAL COST

Each dependent child is covered at 50 percent of the primary insured's benefit amount at no additional charge. Children-only coverage is not available.

SKIN CANCER BENEFIT

We will pay \$250 for the diagnosis of skin cancer. We will pay this benefit once per calendar year.

The plan has limitations and exclusions that may affect benefits payable. This brochure is for illustrative purposes only. Refer to your certificate for complete details, definitions, limitations, and exclusions.

^{*}This benefit is only payable for burns due to, caused by, and attributed to, a covered accident.

^{**}These benefits are payable for loss due to a covered underlying disease or a covered accident.

WAIVER OF PREMIUM

If you become totally disabled due to a covered critical illness prior to age 65, after 90 continuous days of total disability, we will waive premiums for you and any of your covered dependents. As long as you remain totally disabled, premiums will be waived up to 24 months, subject to the terms of the plan.

SUCCESSOR INSURED BENEFIT

If spouse coverage is in force at the time of the primary insured's death, the surviving spouse may elect to continue coverage. Coverage would continue at the existing spouse face amount and would also include any dependent child coverage in force at the time.

HEALTH SCREENING BENEFIT (Employee and Spouse only)

We will pay \$100 for health screening tests performed while an insured's coverage is in force. We will pay this benefit once per calendar year.

This benefit is only payable for health screening tests performed as the result of preventive care, including tests and diagnostic procedures ordered in connection with routine examinations. This benefit is payable for the covered employee and spouse.

This benefit is not paid for dependent children.

COVERED HEALTH SCREENING TESTS INCLUDE:

- · Blood test for triglycerides
- · Bone marrow testing
- Breast ultrasound
- CA 15-3 (blood test for breast cancer)
- CA 125 (blood test for ovarian cancer)
- CEA (blood test for colon cancer)
- Chest X-ray
- Colonoscopy
- DNA stool analysis
- · Fasting blood glucose test
- Flexible sigmoidoscopy

- · Hemocult stool analysis
- Mammography
- Pap smear
- PSA (blood test for prostate cancer)
- Serum cholesterol test to determine level of of HDL and LDL
- Serum protein electrophoresis (blood test for myeloma)
- · Spiral CT screening for lung cancer
- · Stress test on a bicycle or treadmill
- Thermography

PROGRESSIVE DISEASES RIDER

AMYOTROPHIC LATERAL SCLEROSIS (ALS or Lou Gehrig's Disease)	100%
SUSTAINED MULTIPLE SCLEROSIS	100%
This benefit is paid based on your selected Progressive Disease Benefit amount. We will pay the benefit sho	own upon

This benefit is paid based on your selected Progressive Disease Benefit amount. We will pay the benefit shown upor diagnosis of one of the covered diseases if the date of diagnosis is while the rider is in force.

OPTIONAL BENEFITS RIDER

BENIGN BRAIN TUMOR	100%
ADVANCED ALZHEIMER'S DISEASE	25%
ADVANCED PARKINSON'S DISEASE	25%

These benefits will be paid based on the face amount in effect on the critical illness date of diagnosis. We will pay the optional benefit if the insured is diagnosed with one of the conditions listed in the rider schedule if the date of diagnosis is while the rider is in force.

SPECIFIED DISEASES RIDER

Ilnesses Covered Under Plan: Addison's Disease • Cerebrospinal Meningitis • Diphtheria • Huntington's Chorea • Legionnaire's Disease • Malaria • Muscular Dystrophy • Myasthenia Gravis • Necrotizing Fasciitis • Osteomyelitis • Poliomyelitis (Polio) • Rabies • Sickle Cell Anemia • Systemic Lupus • Systemic Sclerosis (Scleroderma) • Tetanus • Tuberculosis.	25%
Benefits are payable if an insured is diagnosed with one of the diseases listed.	

CHILDHOOD CONDITIONS RIDER

CYSTIC FIBROSIS	50%
CEREBRAL PALSY	50%
CLEFT LIP OR CLEFT PALATE	50%
DOWN SYNDROME	50%
PHENYLALANINE HYDROXYLASE DEFICIENCY DISEASE (PKU)	50%
SPINA BIFIDA	50%
TYPE 1 DIABETES	50%
Benefits are payable if a dependent child is diagnosed with one of the conditions listed.	

CRITICAL ILLNESS NON-TOBACCO / EMPLOYEE / MONTHLY RATES

Ages	\$5,000	\$10,000	\$15,000	\$20,000	\$25,000	\$30,000	\$35,000	\$40,000	\$45,000	\$50,000
18-29	\$5.19	\$7.46	\$9.72	\$11.99	\$14.25	\$16.52	\$18.78	\$21.05	\$23.31	\$25.58
30-39	\$6.45	\$9.96	\$13.48	\$17.00	\$20.51	\$24.03	\$27.55	\$31.06	\$34.58	\$38.10
40-49	\$9.53	\$16.12	\$22.72	\$29.31	\$35.91	\$42.51	\$49.10	\$55.70	\$62.30	\$68.89
50-59	\$14.84	\$26.75	\$38.66	\$50.57	\$62.47	\$74.38	\$86.29	\$98.20	\$110.11	\$122.02
60-69	\$22.44	\$41.94	\$61.45	\$80.96	\$100.47	\$119.97	\$139.48	\$158.99	\$178.50	\$198.00

CRITICAL ILLNESS NON-TOBACCO / SPOUSE / MONTHLY RATES

Ages	\$5,000	\$7,500	\$10,000	\$12,500	\$15,000	\$17,500	\$20,000	\$22,500	\$25,000
18-29	\$4.92	\$5.92	\$6.91	\$7.91	\$8.91	\$9.90	\$10.90	\$11.90	\$12.89
30-39	\$6.17	\$7.80	\$9.42	\$11.04	\$12.66	\$14.29	\$15.91	\$17.53	\$19.15
40-49	\$9.25	\$12.42	\$15.58	\$18.74	\$21.90	\$25.06	\$28.23	\$31.39	\$34.55
50-59	\$14.58	\$20.41	\$26.23	\$32.06	\$37.88	\$43.71	\$49.54	\$55.36	\$61.19
60-69	\$22.22	\$31.86	\$41.50	\$51.14	\$60.79	\$70.43	\$80.07	\$89.71	\$99.36

CRITICAL ILLNESS TOBACCO / EMPLOYEE / MONTHLY RATES

Ages	\$5,000	\$10,000	\$15,000	\$20,000	\$25,000	\$30,000	\$35,000	\$40,000	\$45,000	\$50,000
18-29	\$6.00	\$9.07	\$12.15	\$15.22	\$18.29	\$21.36	\$24.44	\$27.51	\$30.58	\$33.65
30-39	\$8.26	\$13.59	\$18.93	\$24.26	\$29.59	\$34.92	\$40.26	\$45.59	\$50.92	\$56.25
40-49	\$13.15	\$23.36	\$33.58	\$43.79	\$54.01	\$64.22	\$74.44	\$84.65	\$94.87	\$105.08
50-59	\$22.00	\$41.06	\$60.13	\$79.19	\$98.26	\$117.32	\$136.39	\$155.45	\$174.52	\$193.58
60-69	\$33.24	\$63.56	\$93.87	\$124.19	\$154.50	\$184.82	\$215.13	\$245.45	\$275.76	\$306.08

CRITICAL ILLNESS TOBACCO / SPOUSE / MONTHLY RATES

Ages	\$5,000	\$7,500	\$10,000	\$12,500	\$15,000	\$17,500	\$20,000	\$22,500	\$25,000
18-29	\$5.73	\$7.13	\$8.53	\$9.93	\$11.33	\$12.73	\$14.13	\$15.53	\$16.93
30-39	\$7.99	\$10.52	\$13.05	\$15.58	\$18.11	\$20.64	\$23.17	\$25.70	\$28.23
40-49	\$12.87	\$17.84	\$22.82	\$27.79	\$32.76	\$37.73	\$42.70	\$47.67	\$52.65
50-59	\$21.74	\$31.14	\$40.55	\$49.95	\$59.35	\$68.76	\$78.16	\$87.57	\$96.97
60-69	\$33.02	\$48.07	\$63.11	\$78.16	\$93.21	\$108.25	\$123.30	\$138.34	\$153.39

LIMITATIONS AND EXCLUSIONS

AT AGE 70, BENEFITS REDUCE BY 50%.

Cancer Diagnosis Limitation Benefits are payable for cancer and/or non-invasive cancer as long as the insured:

- Is treatment-free from cancer for at least 12 months before the diagnosis date; and
- Is in complete remission prior to the date of a subsequent diagnosis, as evidenced by the absence of all clinical, radiological, biological, and biochemical proof of the presence of the cancer.

EXCLUSIONS

We will not pay for loss due to:

- Self-Inflicted Injuries injuring or attempting to injure oneself intentionally
 or taking action that causes oneself to become injured;
 - In Alaska: injuring or attempting to injure oneself intentionally
- Suicide committing or attempting to commit suicide, while sane or insane;

- In Missouri: committing or attempting to commit suicide, while sane
- In Illinois and Minnesota: this exclusion does not apply
- **Illegal Acts** participating or attempting to participate in an illegal activity, or working at an illegal job:
 - In Arizona: participating in or attempting to commit a felony, or being engaged in an illegal occupation;
 - In Florida: participating or attempting to participate in an illegal activity, or working at an illegal occupation;
 - In Illinois and Pennsylvania: Illegal Occupation committing or attempting to commit a felony or being engaged in an illegal occupation;
 - In Michigan: Illegal Occupation the commission of or attempt to commit a felony, or being engaged in an illegal occupation;
 - In Nebraska: being engaged in an illegal occupation, or commission of or attempting to commit a felony;
 - In Ohio: committing or attempting to commit a felony, or working at an illegal job

Accident Insurance

Coverage that helps offset costs that may not be covered under your medical plan.

Accident Insurance Benefits

With MetLife, you'll have a choice of two plans (called the "Low Plan and the "High Plan) that provide payment in addition to any other insurance payment you may receive. Here are just some of the covered events/services.1

Benefit Type	Low Plan MetLife Accident Insurance Pays YOU	High Plan MetLife Accident Insurance Pays YOU	
Injuries			
Fractures ²	\$50 - \$3,000	\$100 – \$6,000	
Dislocations ²	\$50 - \$3,000	\$100 – \$6,000	
Second- and Third- Degree Burns	\$50 - \$5,000	\$100 - \$10,000	
Concussions	\$200	\$400	
Cuts/Lacerations	\$25 – \$200	\$50 - \$400	
Eye Injuries	\$200	\$300	
Medical Services & Treatment ¹			
Ambulance	\$200 – \$750	\$300 - \$1,000	
Emergency Care	\$25 – \$50	\$50 - \$100	
Non-Emergency Care	\$25	\$50	
Physician Follow-Up	\$50	\$75	
Therapy Services (including physical therapy)	\$15	\$25	
Medical Testing Benefit	\$100	\$200	
Medical Appliances	\$50 – \$500	\$100 - \$1,000	
Inpatient Surgery	\$100 – \$1,000	\$200 – \$2,000	
Hospital ³ Coverage (Accident)			
Admission	\$500 (non-Intensive Care Unit (ICU)) – \$1,000 (ICU) per accident	\$1,000 (non-ICU) - \$2,000 (ICU) per accident	
Confinement	\$100 a day (non-ICU) — up to 365 days \$200 a day (ICU) — up to 30 days	\$200 a day (non-ICU) — up to 365 days \$400 a day (ICU) — up to 30 days	
Inpatient Rehabilitation (paid per accident)	\$100 a day, up to 15 days	\$200 a day, up to 15 days	



Accident Insurance

Benefit Type	Low Plan MetLife Accident Insurance Pays YOU	High Plan MetLife Accident Insurance Pays YOU				
Accidental Death						
Employee receives 100% of amount shown, spouse receives 50% and children receive 20% of amount shown.	\$25,000 \$75,000 for common carrier ⁴	\$50,000 \$150,000 for common carrier ⁴				
Dismemberment, Loss & Paralysis						
Dismemberment, Loss & Paralysis	\$250 - \$10,000 per injury	\$500 - \$50,000 per injury				
Other Benefits						
Lodging ⁵ — Pays for lodging for companion — up to 30 nights per calendar year	\$100 per night — up to 30 nights	\$200 per night — up to 30 nights				

Benefit Payment Example

Kathy's daughter, Molly, plays soccer on the varsity high school team. During a recent game, she collided with an opposing player, was knocked unconscious and taken to the local emergency room (ER) by ambulance for treatment. The ER doctor diagnosed a concussion and a broken tooth. He ordered a CT scan to check for facial fractures too, since Molly's face was very swollen. Molly was released to her primary care physician for follow-up treatment, and her dentist repaired her broken tooth with a crown. Depending on her health insurance, Kathy's out-of-pocket costs could run into hundreds of dollars to cover expenses like insurance co-payments and deductibles. MetLife Group Accident Insurance payments can be used to help cover these unexpected costs.

Covered Event ¹	Benefit Amount
Ambulance (ground)	\$300
Emergency Care	\$100
Physician Follow-Up (\$75 x 2)	\$150
Medical Testing	\$200
Concussion	\$400
Broken Tooth (repaired by crown)	\$200
Benefits paid by MetLife Group Accident Insurance	\$1,350



Accident Insurance

Questions & Answers

- Q. Who is eligible to enroll for this accident coverage?
- A. You are eligible to enroll yourself and your eligible family members! You need to enroll during your Enrollment Period and to be actively at work for your coverage to be effective.
- Q. How do I pay for my accident coverage?
- A. Premiums will be paid through payroll deduction, so you don't have to worry about writing a check or missing a payment.
- Q. What happens if my employment status changes? Can I take my coverage with me?
- A. Yes, you can take your coverage with you.⁷ You will need to continue to pay your premiums to keep your coverage in force. Your coverage will only end if you stop paying your premium or if your employer offers you similar coverage with a different insurance carrier.
- Q. Who do I call for assistance?
- A. Contact a MetLife Customer Service Representative at Monday through Friday from 8:00 a.m. to 8:00 p.m., EST.

Insurance Rates

MetLife offers group rates and payroll deduction, so you don't have to worry about writing a check or missing a payment! Your employee rates are outlined below.

Accident Insurance	Monthly Cost to You			
Coverage Options	Low Plan	High Plan		
Employee	\$8.10	\$15.40		
Employee & Spouse	\$12.23	\$23.21		
Employee & Child(ren)	\$15.66	\$29.71		
Employee & Spouse/Child(ren)	\$20.15	\$38.22		

¹ Covered services/treatments must be the result of an accident or sickness as defined in the group policy/certificate. See your Disclosure Statement or Outline of Coverage/Disclosure Document for more details.

limitations. For more information, contact your MetLife representative.

METLIFE'S ACCIDENT INSURANCE IS A LIMITED BENEFIT GROUP INSURANCE POLICY. The policy is not intended to be a substitute for medical coverage and certain states may require the insured to have medical coverage to enroll for the coverage. The policy or its provisions may vary or be unavailable in some states. There are benefit reductions that begin at age 65, if applicable. Like most group accident and health insurance policies, policies offered by MetLife may include waiting periods and contain certain exclusions, limitations and terms for keeping them in force. For complete details of coverage and availability, please refer to the group policy form GPNP12-AX or contact MetLife. Benefits are underwritten by Metropolitan Life Insurance Company, New York, NY. Hospital does not include certain facilities such as nursing homes, convalescent care or extended care facilities. See MetLife's Disclosure Statement or Outline of Coverage/Disclosure Document for full details



² Chip fractures are paid at 25% of Fracture Benefit and partial dislocations are paid at 25% of Dislocation Benefit.

³ Hospital does not include certain facilities such as nursing homes, convalescent care or extended care facilities. See MetLife's Disclosure Statement or Outline of Coverage/Disclosure Document for full details.

⁴ Common Carrier refers to airplanes, trains, buses, trolleys, subways and boats. Certain conditions apply. See your Disclosure Statement or Outline of Coverage/Disclosure Document for specific details. Be sure to review other information contained in this booklet for more details about plan benefits, monthly rates and other terms and conditions.

⁵ The lodging benefit is not available in all states. It provides a benefit for a companion accompanying a covered insured while hospitalized, provided that lodging is at least 50 miles from insured's primary residence.

⁶ Coverage is guaranteed provided (1) the employee is actively at work and (2) dependents to be covered are not subject to medical restrictions as set forth on the enrollment form and in the Certificate. Some states require the insured to have medical coverage. Additional restrictions apply to dependents serving in the armed forces or living overseas. Children may be covered to age 26. There are benefit reductions that may begin at age 65.

Teligibility for portability through the Continuation of Insurance with Premium Payment provision may be subject to certain eligibility requirements and

AFLAC GROUP HOSPITAL INDEMNITY



Policy Series C80000

The plan that can help with expenses and protect your savings.

Does your major medical insurance cover all of your bills?

Even a minor trip to the hospital can present you with unexpected expenses and medical bills. And even with major medical insurance, your plan may only pay a portion of your entire stay.

That's how the Aflac Group Hospital Indemnity plan can help.

It provides financial assistance to enhance your current coverage. So you may be able to avoid dipping into savings or having to borrow to address out-of-pocket-expenses major medical insurance was never intended to cover. Like transportation and meals for family members, help with child care, or time away from work, for instance.

The Aflac Group Hospital Indemnity plan benefits include the following:

- Hospital Confinement Benefit
- Hospital Admission Benefit
- Hospital Intensive Care Benefit and more



How it works



Amount payable was generated based on benefit amounts for: Hospital Admission (\$2,000), and Hospital Confinement (\$200 per day).

The plan has limitations and exclusions that may affect benefits payable. This brochure is for illustrative purposes only. Refer to your certificate for complete details, definitions, limitations, and exclusions.

Benefits Overview
BENEFIT AMOUNT

HOSPITAL ADMISSION BENEFIT per confinement (once per covered sickness or accident per calendar year for each insured) Payable when an insured is admitted to a hospital and confined as an in-patient because of a covered accidental injury or covered sickness. We will not pay benefits for confinement to an observation unit, or for emergency room treatment or outpatient treatment. We will not pay benefits for admission of a newborn child following his birth; however, we will pay for a newborn's admission to a Hospital Intensive Care Unit if, following birth, he is confined as an inpatient as a result of a covered accidental injury or covered sickness (including congenital defects, birth abnormalities, and/or premature birth).	\$2,000
HOSPITAL CONFINEMENT per day (maximum of 31 days per confinement for each covered sickness or accident for each insured) Payable for each day that an insured is confined to a hospital as an in-patient as the result of a covered accidental injury or covered sickness. If we pay benefits for confinement and the insured becomes confined again within six months because of the same or related condition, we will treat this confinement as the same period of confinement. This benefit is payable for only one hospital confinement at a time even if caused by more than one covered accidental injury, more than one covered sickness, or a covered accidental injury and a covered sickness.	\$200
HOSPITAL INTENSIVE CARE BENEFIT per day (maximum of 10 days per confinement for each covered sickness or accident for each insured) Payable for each day when an insured is confined in a Hospital Intensive Care Unit because of a covered accidental injury or covered sickness. We will pay benefits for only one confinement in a Hospital's Intensive Care Unit at a time. Once benefits are paid, if an insured becomes confined to a Hospital's Intensive Care Unit again within six months because of the same or related condition, we will treat this confinement as the same period of confinement. This benefit is payable in addition to the Hospital Confinement Benefit.	\$400

SUCCESSOR INSURED BENEFIT

If spouse coverage is in force at the time of the employee's death, the surviving spouse may elect to continue coverage. Coverage would continue according to the existing plan and would also include any dependent child coverage in force at the time.

In order to receive benefits for accidental injuries due to a covered accident, an insured must be admitted within six months of the date of the covered accident (in Washington, twelve months).

LIMITATIONS AND EXCLUSIONS

EXCLUSIONS

We will not pay for loss due to:

- War voluntarily participating in war, any act of war, or military conflicts, declared
 or undeclared, or voluntarily participating or serving in the military, armed forces, or
 an auxiliary unit thereto, or contracting with any country or international authority.
 (We will return the prorated premium for any period not covered by the certificate
 when the insured is in such service.) War also includes voluntary participation in an
 insurrection, riot, civil commotion or civil state of belligerence. War does not include
 acts of terrorism (except in Illinois).
 - In Connecticut: a riot is not excluded.
 - In Oklahoma: War, or any act of war, declared or undeclared, when serving in the
 military, armed forces, or an auxiliary unit thereto. (We will return the prorated
 premium for any period not covered by the certificate when the insured is in
 such service.) War does not include acts of terrorism.
- Suicide committing or attempting to commit suicide, while sane or insane.
 - In Missouri, Montana, and Vermont: committing or attempting to commit suicide, while sane.
 - In Minnesota: this exclusion does not apply.
- Self-Inflicted Injuries injuring or attempting to injure oneself intentionally.

- In Missouri: injuring or attempting to injure oneself intentionally which is obviously not an attempted suicide.
- In Vermont: injuring or attempting to injure oneself intentionally, while sane.
- Racing riding in or driving any motor-driven vehicle in a race, stunt show or speed test in a professional or semi-professional capacity.
- Illegal Occupation voluntarily participating in, committing, or attempting to commit
 a felony or illegal act or activity, or voluntarily working at, or being engaged in, an
 illegal occupation or job.
 - In Connecticut: voluntarily participating in, committing, or attempting to commit a felony.
 - In Illinois: committing or attempting to commit a felony or being engaged in an illegal occupation.
 - In Nebraska and Tennessee: voluntarily participating in, committing, or attempting to commit a felony or voluntarily working at, or being engaged in, an illegal occupation or job.
 - In Pennsylvania: committing or attempting to commit a felony, or being engaged in an illegal occupation.
 - In South Dakota: voluntarily committing a felony.
- Sports participating in any organized sport in a professional or semi-professional

RATES TABLE FOR: PLEASANTON ISD - GP-28487 / GROUP HOSPITAL INDEMNITY - PLAN-178698

DEDUCTION FREQUENCY: Monthly (12pp / yr)

Deduction Frequency Monthly (12pp / yr)

Employee Periodic Cost

\$31.66

Employee And Spouse Periodic Cost

\$64.08

Employee And Child Periodic Cost

\$50.30

Family Periodic Cost

\$82.72







EMERGENCY TRANSPORTATION COSTS

MASA MTS is here to protect its members and their families from the shortcomings of health insurance coverage by providing them with comprehensive financial protection for lifesaving emergency transportation services, both at home and away from home.

Many American employers and employees believe that their health insurance policies cover most, if notall ambulance expenses. The truth is, they DO NOT!

Even after insurance payments for emergency transportation, you could receive a bill up to \$5,000 for ground ambulance and as high as \$70,000 for air ambulance. The financial burdens for medical transportation costs are very real.



HOW MASA IS DIFFERENT

Across the US there are thousands of ground ambulance providers and hundreds of air ambulance carriers. ONLY MASA offers comprehensive coverage since MASA is a PAYER and not a PROVIDER!

ONLY MASA provides over 1.6 million members with coverage for BOTH ground ambulance and air ambulance transport, REGARDLESS of which provider transports them.

Members are covered ANYWHERE in all 50 states and Canada!

Worldwide coverage is also available with our Platinum Membership.

Additionally, MASA provides a repatriation benefit: if a member is hospitalized more than 100 miles from home, MASA can arrange and pay to have them transported to a hospital closer to their place of residence.



Any Ground. Any Air. Anywhere.™

OUR BENEFITS

Benefit*	Platinum \$39/Month	Emergent Plus\$14/Month
Emergent Ground Transportation	U.S./Canada	U.S./Canada
Emergent Air Transportation	U.S./Canada	U.S./Canada
Non-Emergent Air Transportation	Worldwide	U.S./Canada
Repatriation	Worldwide	U.S./Canada
Es cort Trans portation	Worldwide	
Mortal Remains Transportation	Worldwide	
Visitor Transportation	BCA**	
Minor Children/Grandchildren Return	BCA**	
Vehicle Return	BCA**	
Pet Return	BCA**	
Organ Retrieval	U.S./Canada	
Organ Recipient Transportation	U.S./Canada	<i>5.</i> 4 5 7 7.

^{*} Please refer to the MSA for a detailed explanation of benefits and eligibility,



A MASA Membership prepares you for the unexpected and gives you the peace of mind to access vital emergency medical transportation no matter where you live, for aminimal monthly fee.

- One low fee for the entire family
- NO deductibles
- NO health questions
- Easy claim process

For more information, please contact Jaran Floyd or Brice Calahan

830-377-8637 | <u>Jfloyd@masamts.com</u> 956-252-6818 / Bcalahan@masamts.com

EVERY FAMILY DESERVES A MASA MEMBERSHIP

^{**} Basic Coverage Area (BCA) includes U.S., Canada, Mexico, and Caribbean (excluding Cuba).

Clever RX



Clever RX | https://partner.cleverrx.com/ffga | 1.800.873.1195

Clever RX helps you save money by using a prescription drug savings card. They partner with the healthcare community to bring state-of-the-art, money-savings tools to participants. It helps you save up to 80% off prescriptions drugs and often beats the average copay. Plus, it's completely free. Thanks to Clever RX, you will never overpay for prescriptions again!

HIGHLIGHTS

- 100% FREE to use.
- Unlock discounts on thousands of medications.
- Save up to 80% on prescription medication Often beats your copay!
- Download the Clever RX app by using the information on your card below to unlock exclusive savings at over 60,000 pharmacies nationwide.
- Available to use now!

Use Clever RX every time you pay for a medication for instant savings! Download the app or visit the site to price a drug: https://partner.cleverrx.com/ffga.





PLEASANTON ISD BENEFITS OFFICE

831 Stadium Dr Pleasanton, TX 78064 830-569-1200 www.pisd.us

FIRST FINANCIAL GROUP OF AMERICA

Thomas Marroquin, Account Executive thomas.marroquin@ffga.com | 210-849-2088

EMPLOYEE BENEFITS CENTER – https://ffbenefits.ffga.com/pleasantonisd

The Employee Benefits Center (EBC) is a one-stop-shop for you to find all things benefits related. On the website, you'll find open enrollment and plan year dates, benefit descriptions, carrier contact information, product brochures, claim forms and enrollment details. Visit https://ffbenefits.ffga.com/pleasantonisd today!