Pleasanton ISD 2025-2026 BENEFITS GUIDE





Thomas Marroquin Account Manager 512-707-9666 https://ffbenefits.ffga.com/pleasantonisd

Patrick Roby 830-569-1200 www.pisd.us

Contents

- EMPLOYEE BENEFITS CENTER
- HOW TO ENROLL
- BENEFIT ELIGIBILITY & COVERAGE
- SECTION 125 PLANS
- MEDICAL
- DENTAL
- <u>VISION</u>
- FSA
- HSA
- FSA & HSA RESOURCES
- VOLUNTARY SUPPLEMENTAL INSURANCE PRODUCTS
 - TERM LIFE & AD&D
 - TEXAS LIFE
 - DISABILITY INSURANCE
 - CANCER INSURANCE
 - CRITICAL ILLNESS INSURANCE
 - ACCIDENT ONLY INSURANCE
 - MEDICAL TRANSPORT
 - VOLUNTARY RETIREMENT PLANS
 - 403(b) RETIREMENT PLANS
 - 457(b) RETIREMENT PLANS
 - FFINVEST
 - HOSPITAL INDEMNITY INSURANCE
 - COBRA
 - CLEVER RX
- BENEFIT CONTACT INFORMATION

Employee Benefits Center

A guide to your benefits!

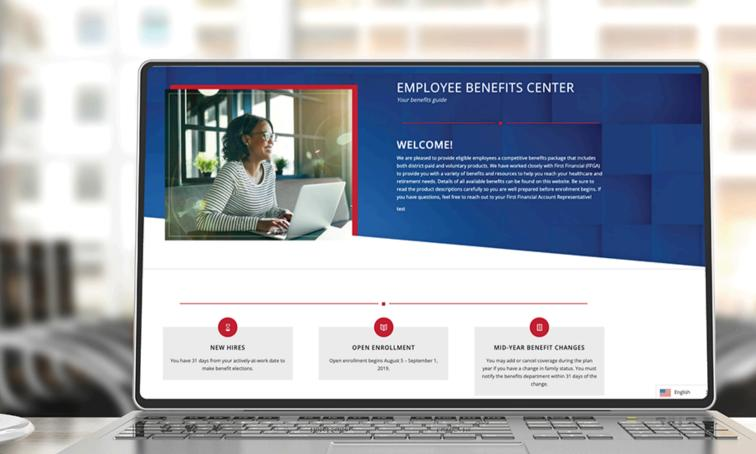
Pleasanton ISD and FFGA are excited to provide you with a custom website filled with information about your benefits. Visit the Employee Benefits Center to see current benefit options for your employer as well as find claim forms, important phone numbers and enrollment information.

There's no need to register for site access. Simply type the URL below into your browser and you will be directed to your Employee Benefits Center.



Scan the QR code to learn more about the plans that are available this year!

https://ffbenefits.ffga.com/pleasantonisd



How to Enroll

Benefits Enrollment

On-Site Enrollment

When it's time to enroll in your benefits, your FFGA Account Representative will be on-site to assist you with making your elections. Visit your EBC for more information.

Online Enrollment

To begin online enrollment, visit https://ffga.benselect.com/Enroll/login.aspx.

Enroll Now

Login

- Login: Your Employee ID or Social Security Number (no dashes)
- PIN (first login only): The last four digits of your Social Security Number and the last two digits of the year you were born (six digits total)
- New PIN: The first time you log in you will be required to change to a new PIN. Please note your new PIN because you will use the new PIN from that point forward.

View Current Benefits

After logging in, you will arrive at the welcome screen. Your current benefits and premium deductions will be listed on this screen.

View/Add Dependents

Click next to view your dependents. It is very important to make sure the social security numbers and birth dates listed are correct. If you plan to add dependents, you will need to enter their legal name, social security numbers and birth dates.

Begin Elections

Click next again to begin making your benefit elections. Remember, no changes to your elections can be made during the plan year unless you have either a qualified mid-year change under Section 125 or a special enrollment event.

Enrollment Assistance Center Instructions

Call 855-765-4473 and follow the prompts to be connected to your local FFGA branch office. Hours of operation are 8 a.m. to 5 p.m. (local time) Monday through Friday. There is an option to leave a voice message for a representative to call you back. Phone calls will be returned as soon as possible or the next business day if it is after hours.

Benefit Eligibility & Coverage

Employee Coverage

Eligibility

Eligible employees must be actively at work on the plan effective date for new benefits to be effective.

New Employees

You have 31 days from your actively-at-work date to make benefit elections. Insurance coverage becomes effective on the first day of the month that follows a waiting period of 30 calendar days.

Existing Employees

When it's time to enroll in your benefits, your FFGA Account Representative will be available to assist you with making your elections. Your elections can be made anytime during annual enrollment online from your work or home computer. Before enrollment, take time to educate yourself on the available benefits and what options would work best for you and your family by visiting the Employee Benefits Center.

Mid-year Benefit Changes

You may add or cancel coverage during the plan year if you have a change in family status. You must notify the benefits department within 31 days of the change.

Qualifying Life Events Include:

- Changes in household, including marriage, divorce, legal separation, annulment, death of a spouse, birth, adoption, placement for adoption or death of a dependent child
- Loss of health coverage, attributable to your spouse's employment, losing existing health coverage including job-based, individual and student plans, losing eligibility for Medicare, Medicaid, or CHIP, turning 26 and losing coverage through a parent's plan

Declining Coverage

If you are eligible for benefits, but wish to DECLINE coverage, please complete the online enrollment either on your work or home computer. Under each option, you will need to select "waive." **You must still complete the beneficiary information.**

Section 125 Plans

Section 125 Plan Information & Rules

A Section 125 Plan provides a tax-saving way to pay for eligible medical or dependent care expenses. The funds are automatically deducted from your paycheck on a pre-tax basis.

Here's How It Works

A Section 125 Plan reduces your taxes and increases your spendable income by allowing you to deduct the cost of eligible benefits from your earnings before tax. Plus, the plan is available to you at no cost, and you're already eligible – all you must do is enroll.

Is It Right For Me?

The savings you may experience with a Section 125 Plan are outlined in the example below. For instance, you could potentially take home about \$70 more each month if you participated in your employer's Section 125 Plan – that's a savings of \$840 a year!

You cannot change your benefit elections for the plan year unless the benefits office receives notification in writing within 31 days of the status change. If the benefits office is not notified within 31 days of the status change, no benefit change can be made until the next annual open enrollment.

IRS specified changes in family status include:

- Change in legal married status
- Change in number of dependents
- Termination or commencement of employment
- Dependent satisfies or ceases to satisfy dependent eligibility requirements
- Change in residence or worksite that affects eligibility for coverage


Section 125 Plan Sample Paycheck			
	Without S125	With S125	
Monthly Salary	\$2,000	\$2,000	
Less Medical Deductions	-N/A	-\$250	
Tax Gross Income	\$2,000	\$1,750	
Less Taxes (Fed/State at 20%)	-\$400	-\$350	
Less Estimated FICA (7.65%)	-\$153	-\$133	
Less Medical Deductions	-\$250	-N/A	
Take Home Pay	\$1,197	\$1,267	

You could save \$70 per month in taxes by paying for your benefits on a pre-tax basis!

^{*}The figures in the sample paycheck above are for illustrative purposes only.

Dental Insurance

Plan Choices



Ameritas | www.ameritas.com | 800-487-5553

Taking care of your oral health is not a luxury, it is a necessity to long-term optimal health. Dental insurance can greatly reduce your costs when it comes to preventative, restorative, and emergency procedures. Review the plan benefits to see which option is best for you and your family's dental needs. A range of procedures may be covered, such as:

- Comprehensive Exams
- Cleanings
- X-Rays

- Fillings
- Tooth Extractions
- General Anesthesia
- Crown
- Root Canals

	Low	High
Employee Only	\$15.92	\$30.56
Employee + Spouse	\$35.12	\$67.84
Employee + Children	\$40.32	\$69.40
Employee + Family	\$62.68	\$108.40

Dental Monthly Premiums

PLEASANTON ISD

Dental Highlight Sheet



Effective Date: 9/1/2025

Low Dental Plan Summary

Plan Benefit Type 1 Type 2 Deductible

100% 50% \$50/Calendar Year Type 2 Waived Type 1 3 Family Maximum \$1,000 per calendar year Discounted Fee None

Included

Maximum (per person)
Allowance

Waiting Period
Annual Open Enrollment

Sample Procedure Listing (Current Dental Terminology @ American Dental Association.)

Type 1

- Routine Exam
- (1 in 6 months)
- Bitewing X-rays (1 in 12 months)
- Full Mouth/Panoramic X-rays
 - (1 in 5 years)
- Periapical X-rays
- Cleaning
 - (1 in 6 months)
- Fluoride for Children 13 and under
 - (1 in 12 months)
- Sealants (age 13 and under)

Type 2

- Fillings for Cavities
- Restorative Composites
 (anterior and posterior teeth)
- Denture Repair
- Simple Extractions

Monthly Rates

Employee Only (EE)	\$15.92
EE + Spouse	\$35.12
EE + Children	\$40.32
EE + Spouse & Children	\$62.68

Ameritas Information

Our customer relations associates will be pleased to assist you 7 a.m. to midnight (Central Time) Monday through Thursday, and 7 a.m. to 6:30 p.m. on Friday. You can speak to them by calling toll-free: 800-487-5553. For plan information any time, access our automated voice response system or go online to ameritas.com.

Dental Health Scorecard

How would you rate your dental health? In 2016, you can receive your Dental Health Report Card by signing into your secure member account online. Your assessment is based on claims submitted. The report card also offers suggestions if you strive to improve your dental health. Ameritas members can access the personalized report card by going to ameritas.com, click Account Access in the top right corner and choose the Dental/Vision/Hearing drop down. Select the Secure Member Account link and sign in to see your report.

Rx Savings

Our valued plan members and their covered dependents can save on prescription medications at over 60,000 pharmacies across the nation including CVS, Walgreens, Rite Aid and Walmart. This Rx discount is offered at no additional cost, and it is not insurance. To receive this Rx discount, Ameritas plan members just need to visit us at ameritas.com and sign into (or create) a secure member account where they can access and print an online-only Rx discount savings ID card.

Evewear Savings

Ameritas plan members may receive up to 10% off eyewear frames and lenses purchased at any Walmart Vision Center nationwide. Members may also bring in their current vision prescription from any vision care provider and purchase eyewear at Walmart. This savings arrangement is not insurance: it is available to members at no additional cost to their plan premium. To receive the eyewear savings identification card, Ameritas plan members can visit ameritas.com and sign-in (or create) a secure member account. Members must present the Ameritas Eyewear Savings Card at time of purchase to receive the discount.

PLEASANTON ISD

Dental Highlight Sheet



Effective Date: 9/1/2025

High Dental Plan Summary

Plan Benefit Type 1 100% Type 2 80% Type 3 50% **Deductible** \$10/visit Type 1 \$50 Calendar Year Type 2,3 No Family Maximum \$1,250 per calendar year **Maximum** (per person) Discounted Fee Allowance Dental Rewards® Included **Waiting Period** None Included **Annual Open Enrollment**

Orthodontia Summary - Child Only Coverage

oranouonaa oanninary onina only ooverage	
Allowance	U&C
Plan Benefit	50%
Lifetime Maximum (per person)	\$1,000
Waiting Period	None

Sample Procedure Listing (Current Dental Terminology © American Dental Association.)

Type 1	Type 1 Type 2	
Routine Exam	Space Maintainers	 Onlays
(1 in 6 months)	 Fillings for Cavities 	 Crowns
Bitewing X-rays	Restorative Composites	(1 in 10 years per tooth)
(1 in 12 months)	Denture Repair	Crown Repair
Full Mouth/Panoramic X-rays	Simple Extractions	 Endodontics (nonsurgical)
(1 in 5 years)		 Endodontics (surgical)
Periapical X-rays		 Periodontics (nonsurgical)
Cleaning		 Periodontics (surgical)
(1 in 6 months)		 Implants
Fluoride for Children 13 and under		 Prosthodontics (fixed bridge; removable
(1 in 12 months)		complete/partial dentures)
Sealants (age 13 and under)		(1 in 10 years)
		 Complex Extractions
		 Anesthesia

Monthly Rates

monthly reason		
Employee Only (EE)	\$30.56	
EE + Spouse	\$67.84	
EE + Children	\$69.40	
EE + Spouse & Children	\$108.40	

Ameritas Information

Our customer relations associates will be pleased to assist you from 7 a.m. to midnight (Central Time) Monday through Thursday, and 7 a.m. to 6:30 p.m. on Friday. You can speak to them by calling toll-free: 800-487-5553. For plan information any time, access our automated voice response system or go online to ameritas.com.

Dental Network Information

To find a provider, visit ameritas.com and select **FIND A PROVIDER**, then **DENTAL**. Enter your criteria to search by location or for a specific dentist or practice. California Residents: When prompted to select your network, choose the Ameritas Network found on your ID Card or contact Customer Connections at 800-487-5553. Your provider network is Ameritas Classic Network.

Rx Savings

Our valued plan members and their covered dependents can save on prescription medications at over 60,000 pharmacies across the nation including CVS, Walgreens, Rite Aid and Walmart. This Rx discount is offered at no additional cost, and it is not insurance. To receive this Rx discount, Ameritas plan members just need to visit us at ameritas.com and sign into (or create) a secure member account where they can access and print an online-only Rx discount savings ID card.

Vision Insurance

Eyetopia | www.eyetopia.org | 800-662-8264

Proper vision care is essential to your overall well-being. Regular eye exams at any age will help prevent eye disease and keep your vision strong for years to come.

Your employer provides you with a vision plan to take care of you and your family's needs. You must enroll in the vision plan each plan year and premiums are typically paid through payroll deduction. Here are just a few of the areas where you will save money with your plan:

• Eye Exams

Contact lenses

Vision correction

• Eyeglasses

• Eye surgeries

Vision Monthly Premium			
	Low	High	
Employee Only	\$8.00	\$20.00	
Employee + One	\$15.00	\$37.00	
Employee + Children	\$18.00	\$44.00	
Employee + Family	\$25.00	\$52.00	





Eyetopia 130/150 (Standard) Pleasanton ISD Summary of Benefits

Eyetopia Benefits

Eyetopia provides two vision benefits each eligibility period. You may have the opportunity to maximize your Eyetopia benefits by coordinating benefits with your Health Insurance coverage.

BENEFIT ONE ² (choose either one of the following 2 options every 12 months):		Allowance	Co-pay ¹
1. Refractive Exam. One routine Vision Exam.		N/A	\$10.00
2.	Coverage towards a medical eye exam copay or other services or materials. ²	\$45.00	None

BENEFIT TWO (choose only one of the following Vision Correction Options): Eyetopia provides you with 3 options for correcting your vision

every 12 months. ³			
1. Prescription Lenses 4		Allowance	Co-pay ¹
CR-39 plastic single vision	on, bifocal, trifocal lenses.	N/A	\$20.00
CR-39 plastic Progre	essive (no-line multi-focal) lenses that retail for up to \$199.	N/A	\$20.00
CR-39 plastic Progre	essive (no-line multi-focal) lenses that retail for more than \$199.	\$200.00	\$20.00
Polycarbonate mater	rial upgrade	N/A	\$25.00
Polycarbonate mater	rial upgrade for child dependents (under age 26)	Covered	None
Basic Coating (Ultra	aviolet Protection & Scratch Resistant Coating)	Covered	None
Mid-Level Anti-Ref	lective Coatings that retail up to \$99.	Covered	None
Premium Anti-Refle	ective Coatings that retail for \$100 or more copay not to exceed:	N/A	\$130.00
Premium blue light	blocking lenses or premium blue light blocking anti-reflective coating.	N/A	\$105.00
Tint (Solid or Gradie	ent)	N/A	\$12.00
Photochromatic or P	Polarized Lenses	N/A	\$90.00
♦ Medically necessary spec	ctacles for Aniseikonia or Amblyopia. ⁵	\$400.00	None
♦ Anti-Fatigue lenses.		Covered	\$20.00
♦ Frame: The member may	y select any frame on display and is responsible for any amount exceeding the allowance.	\$130	None
	lieu of spectacles. Allowance to be applied toward prescription contact lenses. applied toward the contact lens fitting fee and all other charges including follow-up visits	\$150.00	None
♦ Medically necessary co	ontact lenses - \$145.00 evaluation allowance and \$400.00 contact lens allowance. ⁷	\$550.00	None
contracted surgeons or a	Pption. 8 In lieu of spectacles or contact lenses. A \$350.00 per eye allowance with \$75.00 per eye allowance with non-contracted surgeons toward the fees for refractive wing procedures: LASIK, PRK, ICL or RLE. The member pays any amount exceeding the	\$350/eye \$75/eye	None

¹ The co-pay must be paid to the Participating Provider at the time of service.

Exclusions & Limitations

Included Services and/or Eye Wear. Only those professional vision care services and/or vision correction options specifically referenced herein are included in the Evetopia.

In-Network coverage is available through Participating Providers. Out of network services are not covered.

Additional Professional Services and/or Vision Corrections. The member may select professional services and/or vision correction items not specifically referenced as included in Eyetopia. However, these services and/or items are the member's responsibility at the Participating Provider's (U&C) charge, payable at the time of service or of ordering.



Find us on Facebook.com/eyetopiavision

Emp - \$8 E+1 - \$15 E+Ch - \$18 Fam - \$25

When Health Insurance Carriers offer a comprehensive medical eye exam it creates an overlap in benefits for Eyetopia Members. If this occurs, the Member may choose another option under Benefit One as described, no co-pay is required to exercise these other options.

If your prescription has changed at least ½ diopter or your eye doctor recommends a change of lenses, you may select one of three vision correction options every 12 months.

Special Lens Materials and Non-covered Items: Ultra-light, premium PALs, rush service, service agreements, other special lens materials, oversize, other extras and any items not specifically mentioned above may be substituted provided the Member pays any amount exceeding the price of the covered benefit and the Participating Provider's usual and customary fees for the upgrade at the time of service.

The Shaw Lens coverage includes a premium anti-reflective coating and an upgraded lens material. .

If the contact lens evaluation, fitting or dispensing service is performed and the Member decides to use their benefit toward an alternative vision correction option, the Member must pay the cost of the contact lens evaluation, fitting or dispensing service before another vision correction benefit option can be used.

⁷ Total maximum benefit allowance is \$550.00 the Participating Provider must pre-authorize medical necessity.

Non-covered Items and Exclusions - Facility fees, surgical procedures, medications and enhancements or treatments related to medical procedures.



Eyetopia 180/300H (Gold) Pleasanton ISD Summary of Benefits

Evetopia Benefits

Eyetopia provides two vision benefits each eligibility period. You may have the opportunity to maximize your Eyetopia benefits by coordinating benefits with your Health Insurance coverage.

BENEFIT ONE ² (choose either one of the following 2 options every 12 months):		Allowance	Co-pay ¹
1.	Refractive Exam. One routine vision exam.	N/A	\$5.00
2.	Coverage toward medical eye exam co-pay or other services or materials. ²	\$65.00	None

BENEFIT TWO (choose only 1 of the following Vision Correction Options) Eyetopia provides you with 3 options for correcting your vision every 12 months.³

eve	every 12 months. ³			
1.	Prescription Lenses ^{3,4}	Allowance	Co-pay ¹	
	Single Vision, Bi-focal or Tri-focal lenses	Covered	None	
	• Progressive (no line multifocal) lenses that retail for up to \$219.	Covered	None	
	• Progressive (no line multifocal) lenses that retail for more than \$219.	\$219.00	None	
	• Lens Materials: polycarbonate, Trivex®, 1.60 or 1.67 index plastic.	Covered	None	
	Basic Coating (ultraviolet protection and scratch resistant coating)	Covered	None	
	Mid-Level Anti-Reflective Coatings that retail up to \$99.	Covered	None	
	Premium Anti-Reflective Coatings that retail for \$100 or more.	\$60.00	None	
	Premium blue light blocking lenses or premium blue light blocking anti-reflective coating.	N/A	\$50.00	
	Tint (Solid and Gradient)	N/A	\$12.00	
	Photochromic or polarized lens upgrade	N/A	\$90.00	
•	Medically necessary spectacles for Aniseikonia or Amblyopia. ⁵	\$400.00	None	
•	Anti-Fatigue lenses.	Covered	None	
•	Frame : The member may select any frame on display and is responsible for any amount exceeding the allowance.	\$180.00	None	
2.	 Contact Lens Option in lieu of spectacles. Allowance to be applied toward prescription contact lenses. This allowance can be applied toward the contact lens fitting fee and all other charges including follow-up visits and contact lenses.⁶ 	\$300.00	None	
	♦ Medically necessary contact lenses - \$300.00 evaluation allowance and \$400.00 contact lens allowance. ⁷	\$700.00	None	
3.	Refractive Surgery Option ⁸ in lieu of spectacles or contact lenses. A \$500.00 per eye allowance with contracted surgeons or a \$150.00 per eye allowance with non-contracted surgeons toward the fees for refractive surgery care for the following procedures: LASIK, PRK, ICL or RLE. The member pays any amount exceeding the per eye allowance.	\$500/eye \$150/eye	None	
4.	Hearing Aid Option. ⁹ If you do not use any other benefit options you can elect to apply your benefit toward hearing aids. Please see the attached Eartopia benefit forms. The benefit increases each year for 3 years if not used.	N/A	See Eartopia Forms	

¹ The co-pay must be paid to the Participating Provider at the time of service.

Exclusions & Limitations

Included Services and/or Eye Wear. Only those professional vision care services and/or vision correction options specifically referenced herein are included in the Eyetopia plan. In-Network coverage is available through Participating Providers. Out of network services are not covered.

Additional Professional Services and/or Vision Corrections. The member may select professional services and/or vision correction items not specifically referenced as included in Eyetopia. However, these services and/or items are the member's responsibility at the Participating Provider's (U&C) charge, payable at the time of service or of ordering.

Emp - \$20 E+1 - \$37 E+Ch - \$44 Fam - \$52

² When Health Insurance Carriers offer a comprehensive medical eye exam it creates an overlap in benefits for Eyetopia Members. If this occurs, the Member may choose another option under Benefit One as described, no co-pay is required to exercise these other options.

³ If your prescription has changed at least ½ diopter or your eye doctor recommends a change of lenses, you may select one of three vision correction options every 12 months.

⁴ Special Lens Materials and Non-covered Items: Ultra-light, premium PALs, rush service, service agreements, other special lens materials, oversize, other extras and any items not specifically mentioned above may be substituted provided the Member pays any amount exceeding the price of the covered benefit and the Participating Provider's usual and customary fees for the upgrade at the time of service.

⁵ The Shaw Lens coverage includes a premium anti-reflective coating and an upgraded lens material.

⁶ If the contact lens evaluation, fitting or dispensing service is performed and the Member decides to use their benefit toward an alternative vision correction option, the Member must pay the cost of the contact lens evaluation, fitting or dispensing service before another vision correction benefit option can be

⁷ Total maximum benefit allowance is \$700.00. The Participating Provider must pre-authorize medical necessity.

⁸ Non-covered Items and Exclusions - Facility fees, surgical procedures, medications and enhancements or treatments related to medical procedures.

⁹To access your hearing aid benefit, you must call AudioNet America at (568) 250-2731or go to www.AudioNetAmerica.com to arrange for a hearing evaluation. Your copay will vary based on your choice of hearing aid and which year of three possible years you qualify for the benefit.

Flexible Spending Accounts

First Financial Administrators, Inc. | www.ffga.com 1.866.853.3539 P.O. Box 161968 | Altamonte Springs, FL 32716

Medical FSA

A Medical Flexible Spending Account (Medical FSA) is an IRS-approved program to help you save taxes and pay for out-of-pocket medical expenses not covered under your medical plan. If your plan includes a grace period option, you have additional time to incur and claim against unused funds in the new plan year. Keep in mind that remaining balances after the grace period is exhausted will be forfeited under the use-it-or-lose-it rule.

Your maximum contribution amount for 2025 is \$3,300.

Medical FSA Highlights

- Contributions are automatically deducted from your paycheck on a pre-tax basis, which helps reduce your taxable income and increase your spendable income.
- Your full election will be available to you at the beginning of the plan year.
- Be conservative any money left in your account at the end of the plan year will be forfeited.
- Use your benefits card to pay for qualified expenses upfront without spending money out of pocket.
- Keep all receipts in case you need to substantiate a claim for tax purposes.

NOTE: The IRS requires proof that all expenses are eligible. Keep all receipts in case you need to substantiate a claim for tax purposes. Your receipt must include the date of purchase or service, amount you were required to pay after insurance, description of the product or service, merchant or provider name, and the patient's name.

Dependent Care FSA

With a Dependent Care Flexible Spending Account, you can set aside part of your pay on a pre-tax basis to pay for eligible dependent care expenses like childcare, babysitters, and adult day care.

You may allocate up to \$5,000 per tax year for reimbursement of dependent care services.

If you are married and file a separate tax return, the limit is \$2,500.

Dependent Care FSA Highlights

- Eligible dependents must be claimed as an exemption on your tax return.
- Eligible dependents must be children under age 13 or an adult dependent incapable of self-care.
- Funds become available as contributions are made to your account.
- Keep all receipts in case you need to substantiate a claim for tax purposes.
- Balances will be forfeited at the end of the runoff or grace period.

Health Savings Account

First Financial Administrators, Inc. | www.ffga.com | 1.866.853.3539 P.O. Box 161968 | Altamonte Springs, FL 32716

A Health Savings Account (HSA) is a great way to help you control your healthcare costs. It works in conjunction with a qualified High Deductible Health Plan (HDHP) to combine tax-free savings earmarked for qualified medical expenses. An HSA allows you to set aside money to pay for higher deductibles associated with a lower monthly premium HDHP. The money you save in monthly insurance premiums is reserved for eligible medical expenses you incur in the future. Eligible expenses include things like co-pays and deductibles, prescriptions, vision expenses, dental care, therapy and medical supplies.

Health Savings Account Highlights

- Balances roll over from year to year and earn interest along the way.
- Portable you keep it even after you leave employment.
- Tax advantages invest money in mutual funds to grow your tax savings for either future healthcare costs or retirement.
- Pay for expenses with a benefits debit card that gives you immediate access to your money at the time of purchase.
- Expenses also can be reimbursed through our online portal, online bill pay directly to your provider or submitting a distribution request form.
- Receipts are not required for reimbursement but be sure to save them for tax purposes.

Who Can Participate in an HSA?

- You must be enrolled in a qualified High Deductible Health Plan (HDHP).
- You cannot be enrolled in Tricare or Medicare or covered under your spouse's traditional (non-HDHP) health care plan.
- You cannot participate in a general purpose Flexible Spending Account (FSA) or Health Reimbursement Arrangement.
- Limited Purpose Flexible Spending Accounts are permitted (dental and vision expenses only).
- You cannot participate if your spouse has a general purpose FSA or HRA at their place of employment.
- You cannot participate if you are being claimed as a dependent on another person's tax return.

	2025	2026
HSA Contribution Limits	Self: \$4,300Family: \$8,550	Self Only: \$4,400Family: \$8,750
Health Insurance Deductible Limits	Self Only: \$1,650Family: \$3,300	Self Only: \$1,700Family: \$3,400

\$1,000 catch-up contributions (age 55 or older)

FSA & HSA Resources

Benefits Card

The FFGA Benefits Card is available to all employees that participate in a Flexible Spending Account or Health Savings Account. The Benefits Card gives you immediate access to your money at the point of purchase. Cards are available for participating employees, their spouse and any eligible dependents who are at least 18 years old.

View Your Account Details Online

Sign up to view your account balance, find tax forms and check claims status on our secure website. Log in at www.ffga.com. After you log in, you may sign up to have reimbursements directly deposited to your bank account.



Good morning Chris! Your account balance is... \$5,800 HSA HSA Breakdown: Contributions: \$3,112.54 IRS Limit: \$7,000.00 Investments: \$1000.00 Details You have 10 opportunities! Max out your prior year's contributions to prepare for the future View All Niew All PRO CARE PRO CARE OCICIADOR CACALAGOR PRO CARE OCICIADOR CACALAGOR PRO CARE CACALAGOR CACALAGOR PRO CARE CACALAGOR CACALAGOR

FF Mobile Account App

With the FF Mobile Account App, you can submit claims, view account balance and history, check claims status, view alerts, upload receipts and documentation and more! The FF Mobile Account App is available for Apple® and Android™ devices on either the App Store or Google Play Store.

FSA/HSA Store

FFGA has partnered with the FSA Store and HSA Store to bring you easy-to-use online stores to better understand and manage your account. You can shop for eligible medical items like bandages and contact solution, browse for products and services using the Eligibility List and visit the Learning Center to find answers to commonly asked questions. Visit the stores at

http://www.ffga.com/individuals/#stores for more details and special deals.





Term Life & AD&D

Employer-Paid & Voluntary

Met Life | www.metlife.com | 800-438-6388

Employer-Paid Term Life & AD&D Insurance

Life insurance protects your loved ones. It pays a benefit so they can afford to pay for funeral expenses, pay off debt and maintain their current standard of living. It is one of the best ways to show you care. Your employer provides all eligible employees a \$20,000. The cost of this policy is paid for 100% by your employer. This is a term life policy that is in effect while you are employed.



Texas Life

Permanent Life



Texas Life | www.texaslife.com | 800-283-9233

Texas Life Insurance - Permanent, Portable Life Insurance

The peace of mind voluntary, permanent life insurance provides is unmatched. It is a solid companion to your group life insurance plan. Texas Life provides life insurance that you can keep for a lifetime. The plan is easy to purchase, pay for, and keep through the convenience of payroll deduction. Coverage is affordable and dependable. Plus, Texas Life has over a century of experience protecting families and giving the peace of mind only permanent life insurance can provide.

Texas Life -Permanent Life Highlights

- You own the policy, even if you change jobs or retire.
- The policy remains in force until you die or up to age 121 if you pay the necessary premium on time.
- It is a permanent, universal life policy which means you can rest easy knowing your loved ones will be well taken care of when you're gone.

TEXASLIFE INSURANCE

Standard Risk Table Premiums — Non-Tobacco — PureLife-plus **Express Issue** GUARANTEED Monthly Premiums for Life Insurance Face Amounts Shown PERIOD Includes Added Cost for Age to Which Accidental Death Benefit (Ages 17-59) Coverage is Issue and Accelerated Death Benefit for Chronic Illness (All Ages) Guaranteed at Age \$10,000 \$25,000 \$50,000 \$75,000 \$100,000 \$150,000 \$200,000 \$250,000 \$300,000 Table Premium (ALB) 17-20 13.05 23.85 34.65 45.45 67.05 88.65 110.25 131.85 21-22 13.33 24.40 35.48 46.5568.70 90.85 113.00 135.15 74 24.95 47.65 70.35 93.05 115.75 75 23 13.60 36.30 138.45 95.25 24-25 25.50 37.13 48.75 72.00118.50 141.75 74 13.88 50.95 75.30 99.65 124.00 75 26 14.43 26.60 38.78 148.35 27 - 2814.70 27.1539.60 52.0576.95101.85126.75151.6574 29 14.98 27.7040.43 53.1578.60 104.05129.50 154.95 74 30-31 15.2528.25 41.25 54.25 80.25 106.25 132.25 158.25 73 32 16.08 29.90 43.73 57.5585.20 112.85140.50 168.1574 33 16.63 31.00 45.38 59.7588.50 117.25 146.00 174.7574 34 17.4532.65 47.85 63.05 93.45123.85 154.25 184.65 75 100.05 132.65 76 35 18.55 34.85 51.15 67.45165.25 197.85 103.35 137.05 76 36 19.10 35.95 52.80 69.65 170.75 204.4537.6072.95214.35 37 19.93 55.28 108.30 143.65 179.00 77 113.2538 20.7539.2557.75 76.25150.25 187.25 224.2577 39 22.13 42.00 61.88 81.75 121.50161.25 201.00 240.7578 10.75 87.25 129.75 172.25 214.75 257.25 79 40 23.5044.75 66.00 41 11.52 25.43 48.60 71.78 94.95 41.30187.65 234.00 280.35 80 42 12.40 27.63 53.00 78.38 103.75 154.50 205.25 256.00 306.75 81 43 13.17 29.55 84.15 220.65 275.25 82 56.85 111.45166.05329.8583 44 13.94 31.48 60.70 89.93 119.15 177.60 236.05 294.50 352.95 14.71 33.40126.85 189.15251.45313.75 376.05 83 45 64.5595.70 102.30 46 15.59 35.6068.95135.65202.35269.05335.75402.4584 108.08 47 16.36 37.53 72.80 143.35 213.90 284.45 355.00 425.55 84 48 17.1339.4576.65113.85151.05 225.45299.85 374.25448.65 85 49 41.93 160.95240.30 319.65 399.00 478.35 85 18.12 81.60 121.28 50 19.2244.68 87.10 129.53 171.95 86 51 20.54 47.98 93.70139.43 185.15 87 150.15 52 21.97 51.55 100.85 199.45 88 158.40 53 23.07 54.30 106.35 210.4588 57.05 166.65 221.4554 24.17111.8588 55 25.38 60.08 117.90 175.73 233.5589 56 26.48 62.83 123.40 183.98 244.5589 CHILDREN AND 57 27.80 66.13130.00 193.88 257.75 89 136.05 202.95 GRANDCHILDREN 58 29.01 69.15 269.85 89 59 30.33 72.45 142.65212.85283.05 89 (NON-TOBACCO) 60 31.18 74.58 146.90 219.23 291.55 90 with Accidental Death Rider 61 154.05229.95 90 32.61 78.15305.85 162.8590 62 34.37 82.55243.15323.4563 171.65256.35341.0590 36.1386.95 64 38.00 91.63 181.00 270.38 359.75 90 Premium Issue Guaranteed 65 40.09 96.85191.45 286.05 380.65 90 Age Period 42.40 \$25,000 \$50,000 90 66 67 44.93 91 15D-1 9.25 16.25 81 68 47.68 91 2-4 9.50 16.75 80 69 50.43 91 17.25 70 53.29 5-8 9.75 79 91

PureLife-plus is permanent life insurance to Attained Age 121 that can never be cancelled as long as you pay the necessary premiums. After the Guaranteed Period, the premiums can be lower, the same, or higher than the Table Premium. See the brochure under "Permanent Coverage".

Form ICC18-PRFNG-NI-18, Form Series PRFNG-NI-18 or PRFNG-NI-20-OHIO

Accelerated Death Benefit for Chronic Illness Rider Form ICC15-ULABR-CI-15, ULABR-CI-15 or CA-ULABR-CI-18

Accidental Death Benefit Form ICC 07-ULCL-ADB-07 or Form Series ULCL-ADB-07

9-10 17.75 10.00 79 11-16 10.25 18.25 77 17-20 12.25 22.25 75 21-22 12.50 22.75 74 23 12.75 23.25 75 24-25 13.00 23.75 74 26 13.50 24.75 75

Indicates Spouse Coverage Available



Sage			PureLife	e-plus _	Standa	ard Risk	Table Pi	remium	s — Tob	acco —	Express Issue
Rectard Accidental Death Benefit (Ages 17-59)											
Basic Accidental Death Benefit (Ages 17-59)			Monthly	y Premiu	ms for Li	fe Insura	nce Face	Amount	s Shown		PERIOD
Age					Includ	les Added (Cost for				Age to Which
ALB	Issue	e Accidental Death Benefit (Ages 17-59)								Coverage is	
17-20	Age	, - ,									Guaranteed at
21-22	(ALB)	\$10,000	\$25,000	\$50,000	\$75,000	\$100,000	\$150,000	\$200,000	\$250,000	\$300,000	Table Premium
23 20.20 38.15 56.10 74.05 109.95 145.85 181.75 21.765 72 26 21.30 40.35 59.40 78.45 116.55 154.65 192.75 230.85 72 27-28 21.85 41.45 61.05 80.65 119.85 159.06 198.25 227.45 71 30-31 24.88 447.50 70.13 92.75 138.00 183.25 228.50 273.75 72 30-31 24.88 447.50 70.13 92.75 138.00 183.25 228.50 273.75 72 33 25.98 49.70 74.43 971.5 144.60 192.05 228.05 273.75 72 34 26.25 50.25 74.25 98.25 146.25 194.25 242.25 290.25 71 35 28.18 541.0 80.03 165.95 167.80 290.05 261.50 313.35 72 36 29.18	17-20		18.55	34.85	51.15	67.45	100.05	132.65	165.25	197.85	71
24-25 9 20.75 39.25 57.75 76.25 113.25 150.25 187.25 224.25 71 26 21.30 40.35 59.40 78.45 116.55 159.65 198.25 230.85 72 27-28 21.85 41.45 61.05 80.65 119.85 159.05 198.25 237.45 71 30-31 24.88 47.50 70.13 92.75 183.00 182.52 228.36.75 223.65 72 32 25.70 49.15 72.60 96.05 142.96 189.85 236.75 283.65 72 34 26.25 50.25 74.25 98.25 146.25 194.25 242.25 296.95 72 36 29.00 55.75 82.50 100.25 162.75 216.25 290.25 71 37 30.93 59.60 88.28 116.93 17.79 228.25 290.75 322.25 72 37 30.93	21-22		19.38	36.50	53.63			139.25		207.75	
27-28	23		20.20	38.15	56.10	74.05	109.95	145.85	181.75	217.65	72
27-28 21.85 41.45 61.05 80.65 119.85 159.05 198.25 237.45 71 30-31 24.88 47.50 70.13 92.75 138.00 183.25 228.50 273.75 72 32 25.70 49.16 72.00 96.05 142.95 188.86 236.75 288.65 72 34 26.25 50.25 74.25 98.25 144.60 192.05 239.50 286.95 72 34 26.25 50.25 74.25 98.25 146.25 194.25 242.25 290.25 71 36 29.00 55.75 82.50 109.25 162.75 216.25 269.75 323.25 72 37 30.93 50.60 88.28 116.95 77.30 231.65 280.00 346.35 73 38 31.75 61.28 90.75 120.25 179.25 238.25 297.25 366.25 73 39 33.95											
29	1										
30-31											
32											
33	1										
34											
28.18 54.10 80.03 105.95 157.80 209.65 261.50 313.35 72											
36 29.00 55.75 82.50 109.25 162.75 216.25 299.75 323.25 72 37 30.93 59.60 88.28 116.95 174.30 231.65 289.00 346.35 73 38 31.75 61.25 90.75 120.25 179.25 288.25 297.25 386.25 73 39 33.95 65.65 97.35 129.06 192.45 255.85 319.25 382.65 74 40 16.14 36.98 71.70 106.43 141.15 219.00 80.05 349.50 418.95 76 41 17.13 39.45 76.65 113.85 151.05 225.45 299.85 374.25 448.65 77 42 18.34 42.88 82.70 122.93 163.15 225.45 299.85 374.25 448.65 77 43 19.88 46.33 90.40 134.48 178.55 266.70 354.85 443.00 531.15<											
38	36		29.00	55.75	82.50				269.75		
33.9	37		30.93	59.60	88.28	116.95	174.30	231.65	289.00	346.35	73
40 16.14 36.98 71.70 106.43 141.15 210.60 280.05 349.50 418.95 76 41 17.13 39.45 76.65 113.85 151.05 225.45 299.85 374.25 448.65 77 42 18.34 42.48 82.70 122.93 163.15 243.60 324.05 404.50 484.95 78 43 19.88 46.33 90.40 134.48 178.55 266.70 354.85 443.00 531.15 80 44 20.65 48.25 94.25 140.25 186.25 278.25 370.25 462.25 554.25 80 45 21.75 51.00 99.75 148.50 197.25 294.75 392.25 489.75 587.25 81 46 22.63 53.20 104.15 155.10 206.05 307.95 409.85 511.75 613.65 81 47 23.73 55.95 109.65 163.35 217.	38		31.75	61.25	90.75	120.25		238.25	297.25	356.25	73
41 17.13 39.45 76.65 113.85 151.05 225.45 299.85 374.25 448.65 77 42 18.34 42.48 82.70 122.93 163.15 243.60 324.05 404.50 484.95 78 43 19.88 46.33 90.40 134.48 178.55 266.70 354.85 443.00 531.15 80 44 20.65 48.25 94.25 140.25 186.25 278.25 370.25 462.25 554.25 80 45 21.75 51.00 99.75 148.50 197.25 294.75 392.25 489.75 587.25 81 46 22.63 53.20 104.15 155.10 206.05 307.95 409.85 511.75 613.65 81 47 23.73 55.95 109.65 265.35 339.30 451.65 564.00 676.35 82 49 261.5 62.00 121.75 181.50 221.25 360											
42 18.34 42.48 82.70 122.93 163.15 243.60 324.05 404.50 484.95 78 43 19.88 46.33 90.40 134.48 178.85 266.70 334.85 443.00 531.15 80 44 20.65 48.25 94.25 140.25 186.25 278.25 370.25 462.25 554.25 80 45 21.75 51.00 99.75 148.50 197.25 294.75 392.25 469.75 587.25 81 46 22.63 53.20 104.15 155.10 206.05 307.95 409.85 511.75 613.65 81 47 23.73 55.95 109.65 163.35 217.05 324.45 431.85 539.25 646.65 82 48 24.72 58.43 114.60 170.78 226.95 339.30 451.65 564.00 676.35 82 49 26.15 62.00 121.75 181.50 241.25 360.75 480.25 599.75 719.25 83 50 27.36 66.03 123.85 190.58 263.35 265.45 83 51 28.57 66.03 138.51											
43 19.88 46.33 90.40 134.48 178.55 266.70 354.85 443.00 531.15 80 44 20.65 48.25 94.25 140.25 186.25 278.25 370.25 462.25 554.25 80 45 21.75 51.00 99.75 148.50 197.25 294.75 587.25 81 46 22.63 53.20 104.15 155.10 206.05 307.95 409.85 511.75 613.65 81 47 23.73 55.95 190.65 163.35 217.05 324.45 431.85 539.25 646.65 82 48 24.72 58.43 114.60 170.78 226.95 339.30 451.65 564.00 676.35 82 49 26.15 62.00 121.75 181.50 240.5 480.25 599.75 719.25 83 50 27.36 65.03 127.80 190.58 253.35 360.75 480.25 59	1						10.				
44 20.65 48.25 94.25 140.25 186.25 278.25 370.25 462.25 554.25 80 45 21.75 51.00 99.75 148.50 197.25 294.75 392.25 489.75 587.25 81 46 22.63 53.20 104.15 155.10 206.05 307.95 409.85 511.75 613.65 81 47 23.73 55.95 109.65 163.35 217.09 324.45 431.85 539.25 646.65 82 48 24.72 58.43 114.60 170.78 226.95 339.30 451.65 564.00 676.35 82 49 26.15 62.00 121.75 181.50 241.25 360.75 480.25 599.75 719.25 83 50 27.36 65.03 127.80 190.58 263.45 80.25 599.75 719.25 83 51 28.57 68.05 133.85 199.65 265.45 8											
45 21.75 51.00 99.75 148.50 197.25 294.75 392.25 489.75 587.25 81 46 22.63 53.20 104.15 155.10 206.05 307.95 409.95 511.75 613.65 81 47 23.73 555.95 109.65 163.35 217.05 324.45 431.85 539.25 666.65 82 48 24.72 58.43 114.60 170.78 226.95 339.30 451.65 564.00 676.35 82 49 26.15 62.00 121.75 181.50 241.25 360.75 480.25 599.75 719.25 83 50 27.36 65.03 127.80 190.58 253.35 83	1										
46 22.63 53.20 104.15 155.10 206.05 307.95 409.85 511.75 613.65 81 47 23.73 55.95 109.65 163.35 217.05 324.45 431.85 539.25 646.65 82 48 24.72 58.43 114.60 170.78 226.95 339.30 451.65 564.00 676.35 82 49 26.15 62.00 121.75 181.50 241.25 360.75 480.25 599.75 719.25 83 50 27.36 65.03 127.80 190.58 253.35 190.65 265.45 83 83 83 51 28.57 68.05 133.85 199.65 265.45 83 84 283.05 83 84 83 33 31.87 666.45 83 84 85 84 85 85 85 85 85 85 85 85 85 85 85 85 85 <											
47 23.73 55.95 109.65 163.35 217.05 324.45 431.85 539.25 646.65 82 48 24.72 58.43 114.60 170.78 226.95 339.30 451.65 564.00 676.35 82 49 26.15 62.00 121.75 181.50 241.25 360.75 480.25 599.75 719.25 83 50 273.6 65.03 127.80 190.58 253.35 50.75 480.25 599.75 719.25 83 51 28.57 68.05 133.85 199.65 265.45 83 83 52 30.33 72.45 142.65 212.85 283.05 84 85 53 31.87 76.30 150.35 224.40 298.45 85 85 54 33.30 79.88 157.50 235.13 312.75 85 85 55 34.84 83.73 165.20 246.68 328.15 85 <td></td>											
49 26.15 62.00 121.75 181.50 241.25 360.75 480.25 599.75 719.25 83 50 27.36 65.03 127.80 190.58 253.35 181.50 241.25 360.75 480.25 599.75 719.25 83 51 28.57 68.05 133.85 199.65 265.45 83 52 30.33 72.45 142.65 212.85 283.05 84 53 31.87 76.30 150.35 224.40 298.45 85 54 33.30 79.88 157.50 235.13 312.75 85 55 34.84 83.73 165.20 246.68 328.15 85 56 36.60 88.13 174.00 259.88 345.75 85 57 38.36 92.53 182.80 273.08 363.35 86 58 40.23 97.20 192.15 287.10 382.05 86 59											
50 27.36 65.03 127.80 190.58 253.35 83 51 28.57 68.05 133.85 199.65 265.45 83 52 30.33 72.45 142.65 212.85 283.05 84 53 31.87 76.30 150.35 224.40 298.45 85 54 33.30 79.88 157.50 235.13 312.75 85 55 34.84 83.73 165.20 246.68 328.15 85 56 36.60 88.13 174.00 259.88 345.75 85 57 38.36 92.53 182.80 273.08 363.35 86 58 40.23 97.20 192.15 287.10 382.05 86 59 42.10 101.88 201.50 301.13 400.75 86 60 43.28 104.83 207.40 309.98 412.55 86 61 45.81 111.15 220.05<	48	24.72	58.43	114.60	170.78	226.95	339.30	451.65	564.00	676.35	82
51 28.57 68.05 133.85 199.65 265.45 83 52 30.33 72.45 142.65 212.85 283.05 84 53 31.87 76.30 150.35 224.40 298.45 85 54 33.30 79.88 157.50 235.13 312.75 85 55 34.84 83.73 165.20 246.68 328.15 85 56 36.60 88.13 174.00 259.88 345.75 85 57 38.36 92.53 182.80 273.08 363.35 86 58 40.23 97.20 192.15 287.10 382.05 86 59 42.10 101.88 201.50 301.13 400.75 86 60 43.28 104.83 207.40 309.98 412.55 86 61 45.81 111.15 220.05 328.95 437.85 86 62 48.23 117.20 232.15	49	26.15	62.00	121.75	181.50		360.75	480.25	599.75	719.25	83
52 30.33 72.45 142.65 212.85 283.05 53 31.87 76.30 150.35 224.40 298.45 54 33.30 79.88 157.50 235.13 312.75 85 55 34.84 83.73 165.20 246.68 328.15 85 56 36.60 88.13 174.00 259.88 345.75 85 57 38.36 92.53 182.80 273.08 363.35 86 58 40.23 97.20 192.15 287.10 382.05 86 59 42.10 101.88 201.50 301.13 400.75 86 60 43.28 104.83 207.40 309.98 412.55 86 61 45.81 111.15 220.05 328.95 437.85 86 62 48.23 117.20 232.15 347.10 462.05 87 63 50.65 123.25 244.25 365.25 486.25 486.25 64 53.07 129.30 256.35 383.40 510.45 67 67.65 55.71 135.90 269.55 403.20 536.85 CHILDREN AND 87 GRANDC	50										
53 31.87 76.30 150.35 224.40 298.45 54 33.30 79.88 157.50 235.13 312.75 85 55 34.84 83.73 165.20 246.68 328.15 85 56 36.60 88.13 174.00 259.88 345.75 85 57 38.36 92.53 182.80 273.08 363.35 86 58 40.23 97.20 192.15 287.10 382.05 86 59 42.10 101.88 201.50 301.13 400.75 86 60 43.28 104.83 207.40 309.98 412.55 86 61 45.81 111.15 220.05 328.95 437.85 86 62 48.23 117.20 232.15 347.10 462.05 87 63 50.65 123.25 244.25 365.25 486.25 CHILDREN AND 87 66 58.57 87 67 61.65 68 64.84 69 68.25 403.20 536.85 CHILDREN AND GRANDCHILDREN (TOBACCO) 88 69 68.25											
54 33.30 79.88 157.50 235.13 312.75 85 55 34.84 83.73 165.20 246.68 328.15 85 56 36.60 88.13 174.00 259.88 345.75 85 57 38.36 92.53 182.80 273.08 363.35 86 58 40.23 97.20 192.15 287.10 382.05 86 59 42.10 101.88 201.50 301.13 400.75 86 60 43.28 104.83 207.40 309.98 412.55 86 61 45.81 111.15 220.05 328.95 437.85 86 62 48.23 117.20 232.15 347.10 462.05 87 63 50.65 123.25 244.25 365.25 486.25 CHILDREN AND 87 64 53.07 129.30 256.35 383.40 510.45 GRANDCHILDREN (TOBACCO) 66 58.57 403.20 536.85 CHILDREN AND 88 68 64.84 69 68.25 CHILDREN AND (TOBACCO) 88 69 68.25 68.25											
55 34.84 83.73 165.20 246.68 328.15 56 36.60 88.13 174.00 259.88 345.75 57 38.36 92.53 182.80 273.08 363.35 58 40.23 97.20 192.15 287.10 382.05 59 42.10 101.88 201.50 301.13 400.75 60 43.28 104.83 207.40 309.98 412.55 61 45.81 111.15 220.05 328.95 437.85 62 48.23 117.20 232.15 347.10 462.05 63 50.65 123.25 244.25 365.25 486.25 64 53.07 129.30 256.35 383.40 510.45 65 55.71 135.90 269.55 403.20 536.85 67 61.65 64.84 69 68.25 64.84 69 68.25 64.84 69 68.25	1										
56 36.60 88.13 174.00 259.88 345.75 85 57 38.36 92.53 182.80 273.08 363.35 86 58 40.23 97.20 192.15 287.10 382.05 86 59 42.10 101.88 201.50 301.13 400.75 86 60 43.28 104.83 207.40 309.98 412.55 86 61 45.81 111.15 220.05 328.95 437.85 86 62 48.23 117.20 232.15 347.10 462.05 87 63 50.65 123.25 244.25 365.25 486.25 CHILDREN AND SR 64 53.07 129.30 256.35 383.40 510.45 GRANDCHILDREN (TOBACCO) 87 66 58.57 403.20 536.85 CHILDREN AND SR 67 61.65 64.84 GRANDCHILDREN (TOBACCO) 88 68 64.84 GRANDCHILDREN (TOBACCO) 88 <td></td>											
57 38.36 92.53 182.80 273.08 363.35 86 58 40.23 97.20 192.15 287.10 382.05 86 59 42.10 101.88 201.50 301.13 400.75 86 60 43.28 104.83 207.40 309.98 412.55 86 61 45.81 111.15 220.05 328.95 437.85 62 48.23 117.20 232.15 347.10 462.05 63 50.65 123.25 244.25 365.25 486.25 64 53.07 129.30 256.35 383.40 510.45 65 55.71 135.90 269.55 403.20 536.85 67 61.65 68 64.84 69 68 25 68 25 The state of the state											
58 40.23 97.20 192.15 287.10 382.05 86 59 42.10 101.88 201.50 301.13 400.75 86 60 43.28 104.83 207.40 309.98 412.55 86 61 45.81 111.15 220.05 328.95 437.85 86 62 48.23 117.20 232.15 347.10 462.05 87 63 50.65 123.25 244.25 365.25 486.25 87 64 53.07 129.30 256.35 383.40 510.45 GRANDCHILDREN (TOBACCO) 87 66 58.57 403.20 536.85 With Accidental Death Rider 88 67 61.65 68 64.84 69 68.25 68.25 68											
60 43.28 104.83 207.40 309.98 412.55 86 61 45.81 111.15 220.05 328.95 437.85 86 62 48.23 117.20 232.15 347.10 462.05 87 63 50.65 123.25 244.25 365.25 486.25 87 64 53.07 129.30 256.35 383.40 510.45 GRANDCHILDREN (TOBACCO) 87 65 55.71 135.90 269.55 403.20 536.85 (TOBACCO) 88 67 61.65 68 64.84 69 68 25 68 25 68 68.25 Grandchild coverage available 88	58	40.23	97.20	192.15		382.05					86
61 45.81 111.15 220.05 328.95 437.85 86 62 48.23 117.20 232.15 347.10 462.05 87 63 50.65 123.25 244.25 365.25 486.25 87 64 53.07 129.30 256.35 383.40 510.45 GRANDCHILDREN 87 65 55.71 135.90 269.55 403.20 536.85 (TOBACCO) 88 66 58.57 with Accidental Death Rider 88 68 64.84 88 69 68.25 Grandchild coverage available 88	59	42.10			301.13	400.75					86
62 48.23 117.20 232.15 347.10 462.05 63 50.65 123.25 244.25 365.25 486.25 64 53.07 129.30 256.35 383.40 510.45 GRANDCHILDREN 87 65 55.71 135.90 269.55 403.20 536.85 (TOBACCO) 88 67 61.65 68 64.84 69 68.25 68.25 Grandchild coverage available 88											
63 50.65 123.25 244.25 365.25 486.25 64 53.07 129.30 256.35 383.40 510.45 65 55.71 135.90 269.55 403.20 536.85 66 58.57 67 61.65 68 64.84 69 68.25 CHILDREN AND GRANDCHILDREN (TOBACCO) with Accidental Death Rider S8 Grandchild coverage available 88 Grandchild coverage available 88 Grandchild coverage available											
64 53.07 129.30 256.35 383.40 510.45 65 55.71 135.90 269.55 403.20 536.85 66 58.57 67 61.65 68 64.84 69 68.25 CHILDREN AND 87 (TOBACCO) 88 With Accidental Death Rider 88 Grandchild coverage available 88 88 88 69 68.25	1										
65 55.71 135.90 269.55 403.20 536.85 GRANDCHILDREN (TOBACCO) 87 66 58.57 61.65 88 68 64.84 69 68.25 68.25 68.25 GRANDCHILDREN (TOBACCO) 88 With Accidental Death Rider 88 Grandchild coverage available 88 88 88 88 88 88 88 88 88											
66 58.57 (TOBACCO) 88 67 61.65 (With Accidental Death Rider 88 68 64.84 (Grandchild coverage available 88							G	RANDO	HILDRE	N	
67 61.65 68 64.84 69 68.25 With Accidental Death Rider 88 Grandchild coverage available 88			199.30	209.00	400.20	550.05		(TOB	ACCO)		
68 64.84 69 68.25 Grandchild coverage available 88 88							w			ler	
	1										
	69	68.25					Gra			ible	88

PureLife-plus is permanent life insurance to Attained Age 121 that can never be cancelled as long as you pay the necessary premiums. After the Guaranteed Period, the premiums can be lower, the same, or higher than the Table Premium. See the brochure under "Permanent Coverage".

Form ICC18-PRFNG-NI-18, Form Series PRFNG-NI-18 or PRFNG-NI-20-OHIO

Accelerated Death Benefit for Chronic Illness Rider Form ICC15-ULABR-CI-15, ULABR-CI-15 or CA-ULABR-CI-18

Accidental Death Benefit Form ICC 07-ULCL-ADB-07 or Form Series ULCL-ADB-07

Issue	Pren	Guaranteed		
Age	\$25,000 \$50,000		Period	
17-20	17.25	32.25	71	
21-22	18.00	33.75	71	
23	18.75	35.25	72	
24-25	19.25	36.25	71	
26	19.75	37.25	72	

through age 18.

Indicates Spouse Coverage Available

89

71.88

Disability Insurance

American Fidelity | www.americanfidelity.com | 800-654-8489

Why Do I Need Disability Insurance?

Have you ever wondered what would happen to your income if you had an accidental injury, sickness, or pregnancy? That is why you need disability coverage. It replaces a portion of income for the period you are unable to work due to those reasons. You can choose the benefit amount, which is the amount of your income to replace, and the waiting period that you begin receiving payments.

How do you decide if you need disability insurance? Consider these questions when making your decision:

- How much employer leave do you have?
- Do you have savings?
- Do you have other income you can rely on, such as from your spouse or from child support?
- How close are you to retirement?
- Could you go on Social Security Disability or take a Disability Retirement?
- What are your other sources of income?











EMPLOYER BENEFIT SOLUTIONS FOR YOUR INDUSTRY

Focus on Recovery, Not Expenses

How would you cover your everyday expenses if you experienced an Injury or Sickness and couldn't work for a period of time? AF™ **Long-Term Disability Income Insurance** provides a steady benefit to cover everyday expenses while you are unable to work due to a covered Disability.

Plan Highlights



Benefits are Payable Directly to You

You have the freedom to use the funds for your daily expenses such as: groceries, mortgage, daycare, etc.



Customized to Meet Your Individual Needs

You can select a benefit amount and elimination period that best meets your financial needs.



Return-to-Work Benefit

Employees may receive a partial benefit for going back to work parttime while still on Disability.

Choose the Right Plan for You

BENEFITS BEGIN

Plan I	On the 1st day of Disability due to a Disability requiring hospitalization and on the 8th day of Disability due to a covered Injury or Sickness.
Plan II	On the 1st day of Disability due to a Disability requiring hospitalization and on the 15th day of Disability due to a covered Injury or Sickness.
Plan III	On the 1st day of Disability due to a Disability requiring hospitalization and on the 31st day of Disability due to a covered Injury or Sickness.
Plan IV	On the 61st day of Disability due to a covered Injury or Sickness.
Plan V	On the 91st day of Disability due to a covered Injury or Sickness.
Plan VI	On the 151st day of Disability due to a covered Injury or Sickness.



Injury means physical harm or damage to the body you sustained which results directly from an accidental bodily Injury, is independent of disease or bodily infirmity; and takes place while your coverage is active.



Sickness means a disease or illness (including pregnancy). Disability must begin while your coverage is active.



Hospital - the term "Hospital" shall not include an institution used by you as a place for rehabilitation; a place for rest or for the aged; a nursing or convalescent home; a long-term nursing unit or geriatrics ward; or an extended care facility for the care of convalescent, rehabilitative, or ambulatory patients.



Disability or disabled for the first 24 months of Disability means that you are unable to perform the material and substantial duties of your regular occupation. After that, Disability means you are unable to perform the material and substantial duties of any gainful occupation for wage or profit for which you are reasonably qualified by training, education, or experience.

Benefit Policy Schedule

Several benefit options are available to you. You may participate in the plan under any one of the benefit levels outlined below, provided the Monthly Disability Benefit level selected does not exceed 66^{2/3}% of your monthly compensation.

		Monthly Premiums					
Monthly Salary	Monthly Disability Benefit	Plan I (8th)	Plan II (15th)	Plan III (31st)	Plan IV (61st)	Plan V (91st)	Plan VI (151st)
\$300.00 - \$449.99	\$200.00	\$7.36	\$6.28	\$5.20	\$3.24	\$2.40	\$1.56
\$450.00 - \$599.99	\$300.00	\$11.04	\$9.42	\$7.80	\$4.86	\$3.60	\$2.34
\$600.00 - \$749.99	\$400.00	\$14.72	\$12.56	\$10.40	\$6.48	\$4.80	\$3.12
\$750.00 - \$899.99	\$500.00	\$18.40	\$15.70	\$13.00	\$8.10	\$6.00	\$3.90
\$900.00 - \$1,049.99	\$600.00	\$22.08	\$18.84	\$15.60	\$9.72	\$7.20	\$4.68
\$1,050.00 - \$1,199.99	\$700.00	\$25.76	\$21.98	\$18.20	\$11.34	\$8.40	\$5.46
\$1,200.00 - \$1,349.99	\$800.00	\$29.44	\$25.12	\$20.80	\$12.96	\$9.60	\$6.24
\$1,350.00 - \$1,499.99	\$900.00	\$33.12	\$28.26	\$23.40	\$14.58	\$10.80	\$7.02
\$1,500.00 - \$1,649.99	\$1,000.00	\$36.80	\$31.40	\$26.00	\$16.20	\$12.00	\$7.80
\$1,650.00 - \$1,799.99	\$1,100.00	\$40.48	\$34.54	\$28.60	\$17.82	\$13.20	\$8.58
\$1,800.00 - \$1,949.99	\$1,200.00	\$44.16	\$37.68	\$31.20	\$19.44	\$14.40	\$9.36
\$1,950.00 - \$2,099.99	\$1,300.00	\$47.84	\$40.82	\$33.80	\$21.06	\$15.60	\$10.14
\$2,100.00 - \$2,249.99	\$1,400.00	\$51.52	\$43.96	\$36.40	\$22.68	\$16.80	\$10.92
\$2,250.00 - \$2,399.99	\$1,500.00	\$55.20	\$47.10	\$39.00	\$24.30	\$18.00	\$11.70
\$2,400.00 - \$2,549.99	\$1,600.00	\$58.88	\$50.24	\$41.60	\$25.92	\$19.20	\$12.48
\$2,550.00 - \$2,699.99	\$1,700.00	\$62.56	\$53.38	\$44.20	\$27.54	\$20.40	\$13.26
\$2,700.00 - \$2,849.99	\$1,800.00	\$66.24	\$56.52	\$46.80	\$29.16	\$21.60	\$14.04
\$2,850.00 - \$2,999.99	\$1,900.00	\$69.92	\$59.66	\$49.40	\$30.78	\$22.80	\$14.82
\$3,000.00 - \$3,149.99	\$2,000.00	\$73.60	\$62.80	\$52.00	\$32.40	\$24.00	\$15.60
\$3,150.00 - \$3,299.99	\$2,100.00	\$77.28	\$65.94	\$54.60	\$34.02	\$25.20	\$16.38
\$3,300.00 - \$3,449.99	\$2,200.00	\$80.96	\$69.08	\$57.20	\$35.64	\$26.40	\$17.16
\$3,450.00 - \$3,599.99	\$2,300.00	\$84.64	\$72.22	\$59.80	\$37.26	\$27.60	\$17.94
\$3,600.00 - \$3,749.99	\$2,400.00	\$88.32	\$75.36	\$62.40	\$38.88	\$28.80	\$18.72
\$3,750.00 - \$3,899.99	\$2,500.00	\$92.00	\$78.50	\$65.00	\$40.50	\$30.00	\$19.50
\$3,900.00 - \$4,049.99	\$2,600.00	\$95.68	\$81.64	\$67.60	\$42.12	\$31.20	\$20.28
\$4,050.00 - \$4,199.99	\$2,700.00	\$99.36	\$84.78	\$70.20	\$43.74	\$32.40	\$21.06
\$4,200.00 - \$4,349.99	\$2,800.00	\$103.04	\$87.92	\$72.80	\$45.36	\$33.60	\$21.84
\$4,350.00 - \$4,499.99	\$2,900.00	\$106.72	\$91.06	\$75.40	\$46.98	\$34.80	\$22.62
\$4,500.00 - \$4,649.99	\$3,000.00	\$110.40	\$94.20	\$78.00	\$48.60	\$36.00	\$23.40
\$4,650.00 - \$4,799.99	\$3,100.00	\$114.08	\$97.34	\$80.60	\$50.22	\$37.20	\$24.18
\$4,800.00 - \$4,949.99	\$3,200.00	\$117.76	\$100.48	\$83.20	\$51.84	\$38.40	\$24.96
\$4,950.00 - \$5,099.99	\$3,300.00	\$121.44	\$103.62	\$85.80	\$53.46	\$39.60	\$25.74
\$5,100.00 - \$5,249.99	\$3,400.00	\$125.12	\$106.76	\$88.40	\$55.08	\$40.80	\$26.52
\$5,250.00 - \$5,399.99	\$3,500.00	\$128.80	\$109.90	\$91.00	\$56.70	\$42.00	\$27.30
\$5,400.00 - \$5,549.99	\$3,600.00	\$132.48	\$113.04	\$93.60	\$58.32	\$43.20	\$28.08
\$5,550.00 - \$5,699.99	\$3,700.00	\$136.16	\$116.18	\$96.20	\$59.94	\$44.40	\$28.86
\$5,700.00 - \$5,849.99	\$3,800.00	\$139.84	\$119.32	\$98.80	\$61.56	\$45.60	\$29.64

Benefit Policy Schedule (continued)

		Monthly Premiums					
Monthly Salary	Monthly Disability Benefit	Plan I (8th)	Plan II (15th)	Plan III (31st)	Plan IV (61st)	Plan V (91st)	Plan VI (151st)
\$5,850.00 - \$5,999.99	\$3,900.00	\$143.52	\$122.46	\$101.40	\$63.18	\$46.80	\$30.42
\$6,000.00 - \$6,149.99	\$4,000.00	\$147.20	\$125.60	\$104.00	\$64.80	\$48.00	\$31.20
\$6,150.00 - \$6,299.99	\$4,100.00	\$150.88	\$128.74	\$106.60	\$66.42	\$49.20	\$31.98
\$6,300.00 - \$6,449.99	\$4,200.00	\$154.56	\$131.88	\$109.20	\$68.04	\$50.40	\$32.76
\$6,450.00 - \$6,599.99	\$4,300.00	\$158.24	\$135.02	\$111.80	\$69.66	\$51.60	\$33.54
\$6,600.00 - \$6,749.99	\$4,400.00	\$161.92	\$138.16	\$114.40	\$71.28	\$52.80	\$34.32
\$6,750.00 - \$6,899.99	\$4,500.00	\$165.60	\$141.30	\$117.00	\$72.90	\$54.00	\$35.10
\$6,900.00 - \$7,049.99	\$4,600.00	\$169.28	\$144.44	\$119.60	\$74.52	\$55.20	\$35.88
\$7,050.00 - \$7,199.99	\$4,700.00	\$172.96	\$147.58	\$122.20	\$76.14	\$56.40	\$36.66
\$7,200.00 - \$7,349.99	\$4,800.00	\$176.64	\$150.72	\$124.80	\$77.76	\$57.60	\$37.44
\$7,350.00 - \$7,499.99	\$4,900.00	\$180.32	\$153.86	\$127.40	\$79.38	\$58.80	\$38.22
\$7,500.00 - \$7,649.99	\$5,000.00	\$184.00	\$157.00	\$130.00	\$81.00	\$60.00	\$39.00
\$7,650.00 - \$7,799.99	\$5,100.00	\$187.68	\$160.14	\$132.60	\$82.62	\$61.20	\$39.78
\$7,800.00 - \$7,949.99	\$5,200.00	\$191.36	\$163.28	\$135.20	\$84.24	\$62.40	\$40.56
\$7,950.00 - \$8,099.99	\$5,300.00	\$195.04	\$166.42	\$137.80	\$85.86	\$63.60	\$41.34
\$8,100.00 - \$8,249.99	\$5,400.00	\$198.72	\$169.56	\$140.40	\$87.48	\$64.80	\$42.12
\$8,250.00 - \$8,399.99	\$5,500.00	\$202.40	\$172.70	\$143.00	\$89.10	\$66.00	\$42.90
\$8,400.00 - \$8,549.99	\$5,600.00	\$206.08	\$175.84	\$145.60	\$90.72	\$67.20	\$43.68
\$8,550.00 - \$8,699.99	\$5,700.00	\$209.76	\$178.98	\$148.20	\$92.34	\$68.40	\$44.46
\$8,700.00 - \$8,849.99	\$5,800.00	\$213.44	\$182.12	\$150.80	\$93.96	\$69.60	\$45.24
\$8,850.00 - \$8,999.99	\$5,900.00	\$217.12	\$185.26	\$153.40	\$95.58	\$70.80	\$46.02
\$9,000.00 - \$9,149.99	\$6,000.00	\$220.80	\$188.40	\$156.00	\$97.20	\$72.00	\$46.80
\$9,150.00 - \$9,299.99	\$6,100.00	\$224.48	\$191.54	\$158.60	\$98.82	\$73.20	\$47.58
\$9,300.00 - \$9,449.99	\$6,200.00	\$228.16	\$194.68	\$161.20	\$100.44	\$74.40	\$48.36
\$9,450.00 - \$9,599.99	\$6,300.00	\$231.84	\$197.82	\$163.80	\$102.06	\$75.60	\$49.14
\$9,600.00 - \$9,749.99	\$6,400.00	\$235.52	\$200.96	\$166.40	\$103.68	\$76.80	\$49.92
\$9,750.00 - \$9,899.99	\$6,500.00	\$239.20	\$204.10	\$169.00	\$105.30	\$78.00	\$50.70
\$9,900.00 - \$10,049.99	\$6,600.00	\$242.88	\$207.24	\$171.60	\$106.92	\$79.20	\$51.48
\$10,050.00 - \$10,199.99	\$6,700.00	\$246.56	\$210.38	\$174.20	\$108.54	\$80.40	\$52.26
\$10,200.00 - \$10,349.99	\$6,800.00	\$250.24	\$213.52	\$176.80	\$110.16	\$81.60	\$53.04
\$10,350.00 - \$10,499.99	\$6,900.00	\$253.92	\$216.66	\$179.40	\$111.78	\$82.80	\$53.82
\$10,500.00 - \$10,649.99	\$7,000.00	\$257.60	\$219.80	\$182.00	\$113.40	\$84.00	\$54.60
\$10,650.00 - \$10,799.99	\$7,100.00	\$261.28	\$222.94	\$184.60	\$115.02	\$85.20	\$55.38
\$10,800.00 - \$10,949.99	\$7,200.00	\$264.96	\$226.08	\$187.20	\$116.64	\$86.40	\$56.16
\$10,950.00 - \$11,099.99	\$7,300.00	\$268.64	\$229.22	\$189.80	\$118.26	\$87.60	\$56.94
\$11,100.00 - \$11,249.99	\$7,400.00	\$272.32	\$232.36	\$192.40	\$119.88	\$88.80	\$57.72
\$11,250.00 - \$11,399.99	\$7,500.00*	\$276.00	\$235.50	\$195.00	\$121.50	\$90.00	\$58.50

^{*}Higher benefit amounts available up to a maximum Monthly Disability Benefit of \$10,000.

Plan Benefit Highlights

Maximum Benefit Period

Benefits are payable up to the period of time shown in the chart below, based on your age as of the Disability date for when a covered Injury or Sickness begins.

Age	Maximum Benefit Period
Less than age 60	To Social Security Normal Retirement Age (SSNRA)*
60	60 months, or to SSNRA*, whichever is greater
61	48 months, or to SSNRA*, whichever is greater
62	42 months, or to SSNRA*, whichever is greater
63	36 months, or to SSNRA*, whichever is greater
64	30 months, or to SSNRA*, whichever is greater
65	24 months, or to SSNRA*, whichever is greater
66	21 months, or to SSNRA*, whichever is greater
67	18 months, or to SSNRA*, whichever is greater
68	15 months, or to SSNRA*, whichever is greater
Age 69 or older	12 months, or to SSNRA*, whichever is greater

^{*}Age at which you are entitled to unreduced Social Security benefits based on current Social Security Amendments.

Social Security Filing Assistance

If you are a candidate for social security Disability benefits, we can assist you with the application and appeal process.

When Coverage Begins

Certificates will become effective on the requested effective date following the date we approve the application, provided you are on active employment and premium has been paid.

Hospital Confinement Benefit

A Hospital Confinement Benefit will be paid each day you are confined as a patient in a Hospital due to an Injury or Sickness, for up to 60 days. The amount payable is 1 times the Disability Benefit which will be pro-rated on a daily basis. This benefit will not be reduced by Deductible Sources of Income. The Hospital confinement must be at least 18 continuous hours in duration.

Plans IV-VI: This benefit will begin after you've met your elimination period.

Plans I-III: This benefit will begin on your first day of Hospital confinement. The remainder of your elimination period will be waived. If you are Hospital confined due to a covered Injury or Sickness, your Hospital Confinement Benefit will be paid for any days of that confinement occurring before the day your Monthly Disability Benefit would otherwise begin.

Survivor Benefit

A lump sum benefit equal to 3 times the Disability payment will be paid if on the date of your death your Disability had continued for 90 or more consecutive days and you were receiving or entitled to receive Disability payments. The Survivor Benefit may be paid earlier if you have a terminal illness.

Waiver of Premium

No premium payments are required while you are receiving payments under the plan after Disability payments have been received for 90 consecutive days. We will require proof annually that you remain Disabled during that time.

Donor Benefit

If you are Disabled as a result of being an organ or tissue donor, we will pay your benefit as any other Sickness under the terms of the plan.

Offsets With Other Sources of Income

Deductible Sources of Income include:

- · Other group Disability income.
- Governmental or other retirement system, whether due to Disability, normal retirement or voluntary election of retirement benefits.
- United States Social Security Act or similar plan or act, including any amounts due your dependent(s) on account of your Disability.
- · State Disability.
- · Unemployment compensation.
- Sick leave or other salary or wage continuance plans provided by the employer which extend beyond 365 calendar days from the date of Disability.

We reserve the right to estimate these Deductible Sources of Income that you may receive as defined in your certificate.



Plan Benefit Highlights

Minimum Disability Benefit

The Minimum Disability Benefit is 10% of the Monthly Disability Benefit or \$100.00, whichever is greater.

If You Are Disabled Due to a Covered Disability and Not Working

For the first 12 months you are disabled due to a covered disability and not working, we will pay the disability benefit described in the benefit schedule. After 12 months, your disability payment will be the disability benefit described in the benefit schedule less any deductible sources of income you receive or are entitled to receive. No disability payment will be provided for any period in which you are not under the regular and appropriate care of a physician.

Return To Work Incentives: Disabled and Working

If you are Disabled and working, you may be eligible to continue to receive a percentage of your Disability payment in addition to your Disability earnings. If your Disability earnings exceed 80% of your monthly compensation, payments will stop and your claim will end.

Worksite Accommodation

As a part of our claims evaluation process, if worksite modifications may assist your return to work, we will evaluate your claim for appropriate action.

Mental Illness Limited Benefit

If you are Disabled due to a mental illness, benefits will be provided for up to 2 years, not to exceed the maximum Disability period.

Alcoholism and Drug Addiction Limited Benefit

If you are Disabled due to alcoholism or drug addiction, a limited benefit of up to 2 years for each Disability will be paid. Benefits will not be paid beyond the maximum benefit period. If drug addiction is sustained at the hands of, or while under the regular and appropriate care of a physician in the course of treatment for Injury or Sickness, it will be covered the same as any other Sickness.

Special Conditions Limited Benefit

If you are Disabled due to Special Conditions and under the regular and appropriate care of a physician, benefits will be provided for up to 2 years. Special Conditions means: chronic fatigue syndrome; fibromyalgia; any disease, disorder, accident or Injury of the neck or back not resulting in hemiplegia, paraplegia, or quadriplegia; environmental allergic illness including, but not limited to sick building syndrome and multiple chemical sensitivity; and Self-Reported Symptoms. Self-Reported Symptoms are symptoms that the insured tells their physician that are not verifiable using tests, procedures or clinical examinations. Examples include: headaches, pain, fatigue, stiffness, soreness, ringing in ears, dizziness, numbness, or loss of energy.

Pre-Existing Condition Limitation

A limited benefit up to 1 month's Disability Benefit will be payable for Disability due to a Pre-Existing Condition. This provision will not apply if you have: gone treatment-free; incurred no expense; taken no medication; and received no diagnosis or advice from a physician, for 12 consecutive months for such condition(s).

This limitation will not apply to a Disability resulting from a Pre-Existing Condition that begins after you have been continuously covered under the policy for 12 months.

Any increase in benefits will be subject to this Pre-Existing Condition limitation. A new Pre-Existing Condition period must be met with respect to any increase applied for and approved by us.

Pre-Existing Condition means a disease, Injury, Sickness, physical condition or mental illness for which you: had treatment; incurred expense; took medication; received care or services including diagnostic testing or related measures; or received a diagnosis or advice from a physician, during the 3 month period immediately before your effective date of coverage. The term Pre-Existing Condition will also include conditions which are related to such disease, Injury, Sickness, physical condition, or mental illness.

Policy Exclusions

The policy does not cover any loss, fatal or non-fatal, resulting from:

- Intentionally self-inflicted Injury while sane or insane.
- An act of war, declared or undeclared.
- Injury sustained or Sickness contracted while in the service of the armed forces of any country.
- · Committing a felony.
- Penal incarceration. We will not pay benefits for Disability or any other loss during any period for which you are incarcerated in a penal or correctional institution for a period of 30 consecutive days or longer.
- Injury or Sickness arising out of and in the course of any occupation for wage or profit or for which you are entitled to Workers' Compensation.

The term "entitled to Workers' Compensation" shall also include Workers' Compensation claim settlements that occur via compromise and release. Further, no benefits will be paid under this policy for any period during which you are entitled to Workers' Compensation benefits.

Your coverage may be extended for up to 1 year during a leave of absence approved in writing by your employer. Coverage will continue as long as the group policy remains in force, the premiums are paid and you remain eligible for the coverage under the policy. Your coverage will end when you no longer qualify as an insured, you retire, you are not on active employment, or your employment terminates. Your coverage can be terminated on any premium due date with 31 days advance notice. If premium rates are increased, we will provide a 60 day advance notice.



Your benefits, all in one place.

Manage your American Fidelity benefits and reimbursement accounts through your online account or the AFmobile® app.

Policy provisions and benefits may vary if you reside in a state other than your employer's state of domicile.

Pre-Existing Conditions may apply.

This brochure highlights important features of the policy. Please refer to your certificate for complete details.



Cancer Insurance

Plan Options



American Fidelity | www.americanfidelity.com | 800-654-8489

Thousands of Americans are diagnosed with cancer each day. No doubt, the news is devastating, both personally and financially. It's impossible to anticipate a cancer diagnosis, but it is possible to prepare for it with a cancer insurance plan.

It is likely that your major medical coverage will not cover all the costs associated with a cancer diagnosis. Supplementing your major medical with cancer insurance may help you pay for related expenses, such as copays and deductibles, specialists, experimental treatment, specialty hospitals, travel expenses, in-home care and more.

Premiums are paid through convenient payroll deduction to ensure your policy remains in force if you should need it. Benefits are paid directly to you, so you can choose how to spend the money. Visit the Employee Benefits Center and view policy for more details.

C11 CANCER Insurance Plan

Underwritten by American Fidelity Assurance Company



Limited Benefit Cancer Expense Insurance Policy



www.ffga.com

Cancer C11 Insurance

Focus on the fight

A Cancer diagnosis may be both a physical and emotional drain. But thanks to advances in medicine and procedures to treat Cancer, more and more people are beating the disease. However, with the arrival of these advances also comes the continuing rise in the cost of Cancer treatment.

AF™ Limited Benefit Individual Cancer Insurance offers a solution to help you and your family focus on fighting the disease.

Cancer Insurance Benefits

With over 25 benefits specifically designed to help with the financial impact of being diagnosed, **Individual Cancer Insurance** may help pay for expenses not covered by your major medical insurance.

Example Cancer insurance benefits include:



Experimental Treatment

This benefit may help pay for experimental treatment to give you alternatives in your healing. These treatment types may not be covered by major medical plans.



Transportation and Lodging

This benefit may help pay for qualified transportation and lodging for the patient and a family member.

Plan Highlights

This plan is designed to help cover expenses, should you be diagnosed with cancer. With more than 25 built-in plan benefits, this plan provides benefits for the treatment of cancer, transportation, hospitalization, and more.

In addition, this is a portable plan, so you own the policy. You can take the coverage with you if you choose to leave your current job, and your premiums will not increase because you left your employment.

American Fidelity's Limited Benefit Cancer Insurance features:

- Helps cover expenses for the treatment of Cancer, transportation, hospitalization, and more.
- Benefits paid directly to you to be used however you see fit.
- Portable to take with you even if you leave employment.
- Coverage options available for you, your spouse, and your children under age 26.

SCREENING BENEFIT+

Receive a benefit for your annual internal cancer screening test, including but not limited to Mammogram, PAP, Prostate-Specific Antigen Blood Test (PSA), Chest X-ray, Flexible Sigmoidoscopy, ThinPrep Pap test, and Colonoscopy.

DIAGNOSTIC AND PREVENTION BENEFIT (per calendar year)					
Basic	Enhanced				
\$60	\$75				

Plan Options

You can take advantage of the following options to extend coverage to your family:

Individual Plan

The Insured, age 18 through 70, at the date of policy issue, is the only Covered Person.

• Single Parent Family Plan

The Insured, age 18 through 70, at the date of policy issue, and each Eligible Child, to age 26, or as defined in the policy.

Family Plan

The Insured and spouse age 18 through 70, at the date of policy issue, and Eligible Child, to age 26, or as defined in the policy.

^{*}The premium and amount of benefits vary based upon the plan selected.

Schedule of Benefits by Plan

Marketed by: First Financial Group of America

	Basic	Enhanced
SCREENING BENEFITS		
Diagnostic and Prevention Benefit (one per calendar year)	\$60	\$75
Cancer Screening Follow-Up Benefit (one per calendar year)	\$60	\$75
TREATMENT BENEFITS		
Radiation Therapy/Chemotherapy/Immunotherapy Benefit (per 12-month period) (Actual Charges)	up to \$15,000	up to \$20,000
Medical Imaging Benefit (per image - max 2 per calendar year)	\$200	\$300
Hormone Therapy Benefit (per treatment - max 12 treatments/calendar year)	\$50	\$50
Administrative/Lab Work Benefit (per calendar month)	\$75	\$100
Blood, Plasma, and Platelets Benefit (per day) (per calendar year max)	\$150 \$7,500	\$200 \$10,000
Experimental Treatment Benefit	Paid as any non-ex	perimental benefit
Bone Marrow/Stem Cell Transplant Benefit Autologous (Patient provided) (per calendar year) Non-autologous (Donor provided) (per calendar year)	\$1,000 \$3,000	\$1,500 \$4,500
Donor Benefit	\$1,000 pe	r donation
Inpatient Special Nursing Services Benefit (benefit per day while Hospital Confined)	\$150	\$150
Dread Disease Benefit (benefit per day for the first 30 days per Hospital Confinement) (benefit per day thereafter)	\$200 \$400	\$300 \$600
HOSPITALIZATION BENEFITS		
Hospital Confinement Benefit* (per day for the first 30 days) (per day after the first 30 days of Hospital Confinement)	\$200 \$400	\$300 \$600
Drugs & Medicine Benefit Hospital Confinement (per Confinement) Outpatient (per prescription - \$100 monthly max for Basic; \$150 for Enhanced) per calendar month	\$200 \$50	\$300 \$50
Attending Physician Benefit (per day while Hospital Confined)	\$40	\$50
U.S. Government/Charity Hospital or HMO Benefit (per day in lieu of most benefits) Hospital Confinement Outpatient Services	\$200 \$200	\$300 \$300
AMBULANCE, TRANSPORTATION, & LODGING BENEFITS		
Ambulance Benefit (per trip - max 2 trips any combination per confinement) Ground Air	\$200 \$2,000	\$200 \$2,000
Transportation & Lodging Benefit (Patient and/or Family) Transportation (\$1,500 max per round trip; max 12 trips/calendar year) Outpatient Lodging (per day up to 90 days per calendar year)	Coach fare or \$.50/mile by car \$60	Coach fare or \$.50/mile by car \$80

Schedule of Benefits by Plan⁺ (continued)

	Basic	Enhanced
SURGICAL TREATMENT BENEFITS		
Surgical Benefit Unit Dollar Amount (per surgical unit) Maximum Per Operation	\$30 \$3,000	\$40 \$4,000
Anesthesia Benefit		amount paid ed surgery
Outpatient Hospital or Ambulatory Surgical Center Benefit (per day)	\$400	\$600
Second & Third Surgical Opinion Benefit (per diagnosis) (Additional \$300 for 3rd if required)	\$300	\$300
CONTINUING CARE BENEFITS		
Prosthesis Benefit Non-Surgical (per device - 1 per site, lifetime max of 3) Surgical Implantation (per device, includes surgical fee - 1 per site, lifetime max of 2) Hair Prosthesis (once per life)	\$150 \$1,500 \$150	\$200 \$2,000 \$200
Extended Care Facility Benefit (per day for up to the same number of days of paid Hospital Confinement)	\$75	\$100
Physical or Speech Therapy Benefit (per visit up to 4 per calendar month - lifetime max of \$1,000)	\$25	\$25
Hospice Care Benefit (per day - \$13,500 lifetime max for Basic; \$18,000 lifetime max for Enhanced)	\$75	\$100
Home Health Care Benefit (per day for up to the same number of days of paid Hospital Confinement)	\$75	\$100
Waiver of Premium (as long as the primary insured remains disabled)	pays 90 con	tinuous days

Refer to Plan Benefit Highlights for more complete Benefit Descriptions and limits on the Cancer Insurance Plan.

Enhance your plan++ Critical Illness Rider

Thanks to medical technology, more people are surviving critical illnesses. This rider is designed to help with the cost associated with surviving these types of illnesses.

Schedule of Benefits	
Cancer Benefit (per unit - maximum \$10,000)	\$2,500
Heart Attack/Stroke Benefit (per unit - maximum \$10,000)	\$2,500

Summary of Critical Illness Rider Benefits:

- Pays when diagnosed after 30-day Critical Illness Waiting Period with Internal Cancer or Heart Attack/Stroke, depending upon the Critical Illness coverage elected at time of application.
- Pays the specified Maximum Benefit Amount per Covered Critical Illness, as defined under this rider (this rider only pays a benefit for the first to occur of either a heart attack or stroke).
- · Each benefit is a one-time paid benefit.
- All Critical Illness amounts reduce by 50% at age 70.

Hospital Intensive Care Unit Rider

This rider can provide a benefit to help by paying for each day a Covered Person is confined in an Intensive Care Unit (ICU), as defined in the rider.

Schedule of Benefits	
ICU Confinement Benefit (per day up to 30 days)	\$600
Ambulance Benefit (per admission in an ICU)	\$100

Summary of Hospital ICU Rider Benefits:

- Confinement must be due to an accident or sickness and begin after the effective date of coverage under this rider.
- A day is defined as a 24-hour period.
- If confined to an ICU for a portion of a day, a pro rata share of the daily benefit will be paid.
- For ambulance charges, \$100 for transportation to a Hospital where the Covered Person is admitted to an ICU within 24 hours of arrival.
- All ICU amounts reduce by 50% at age 70.

⁺The premium and amount of benefits provided vary based upon the plan selected.

⁺⁺Availability of riders may vary by state and employer. Additional riders are subject to our general underwriting guidelines and coverage is not guaranteed.

Cancer Insurance Premiums

Base Plan Monthly Premiums*

Basic	18-40	41-50	51-60	61+
Individual	16.30	23.60	32.60	44.20
1 Parent Family	24.40	35.20	48.70	65.90
2 Parent Family	31.80	45.70	63.30	85.80

Enhanced	18-40	41-50	51-60	61+
Individual	21.00	30.80	42.40	57.30
1 Parent Family	31.40	45.80	63.30	85.60
2 Parent Family	40.80	59.50	82.30	111.30

Optional Benefit Rider Monthly Premiums*

Hospital Intensive Care Unit Rider Monthly Premiums

ICU RIDER	18-40	41-50	51-60	61+
Individual	3.40	4.20	5.50	7.10
1 Parent Family	5.10	6.30	8.20	10.60
2 Parent Family	6.60	8.20	10.70	13.80

Optional Benefit Rider Monthly Premiums*

Critical Illness Rider Monthly Premiums

	CANCER ONLY											
		\$2,500		\$5,000			\$7,500			\$10,000		
	Ind	1 Parent Family	2 Parent Family	Ind	1 Parent Family	2 Parent Family	Ind	1 Parent Family	2 Parent Family	Ind	1 Parent Family	2 Parent Family
18-40	1.50	2.20	2.90	3.00	4.40	5.80	4.50	6.60	8.70	6.00	8.80	11.60
41-50	3.00	4.50	5.80	6.00	9.00	11.60	9.00	13.50	17.40	12.00	18.00	23.20
51-60	4.90	7.30	9.40	9.80	14.60	18.80	14.70	21.90	28.20	19.60	29.20	37.60
61+	7.10	10.60	13.80	14.20	21.20	27.60	21.30	31.80	41.40	28.40	42.40	55.20

	Heart Attack/Stroke Only											
	\$2,500			\$5,000			\$7,500			\$10,000		
	Ind	1 Parent Family	2 Parent Family	Ind	1 Parent Family	2 Parent Family	Ind	1 Parent Family	2 Parent Family	Ind	1 Parent Family	2 Parent Family
18-40	0.80	1.20	1.50	1.60	2.40	3.00	2.40	3.60	4.50	3.20	4.80	6.00
41-50	2.10	3.10	4.10	4.20	6.20	8.20	6.30	9.30	12.30	8.40	12.40	16.40
51-60	3.10	4.60	6.00	6.20	9.20	12.00	9.30	13.80	18.00	12.40	18.40	24.00
61+	4.60	6.90	8.90	9.20	13.80	17.80	13.80	20.70	26.70	18.40	27.60	35.60

^{*}The premium and amount of benefits provided vary based upon the plan selected.
This is a brief description of the coverage. For complete benefits and other provisions, please refer to the policy and riders. This coverage does not replace Workers' Compensation Insurance. These products are inappropriate for people who are eligible for Medicaid Coverage.



View and print your policies or file a claim at americanfidelity.com

American Fidelity's Online Service Center provides you convenient, secure access to manage your account.

Guaranteed Renewable

You are guaranteed the right to renew your base policy during your lifetime as long as you pay premiums when due or within the premium grace period. We have the right to increase premiums by class.

Underwritten and administered by:



9000 Cameron Parkway • Oklahoma City, Oklahoma 73114 • 800-654-8489 • www.americanfidelity.com

Critical Illness Insurance


Aflac | www.aflac.com | 800-433-3036

Prepare For the Unexpected

If you've heard of heart attacks, strokes, organ transplants or paralysis, then you're familiar with critical illness. It's likely you or someone you know has experienced one of these life-altering events. Often times, a critical illness has a powerful impact on people's lives, affecting their livelihood and finances.

A critical illness plan can help with the treatment costs of covered illnesses. Benefits are paid directly to you, unless otherwise assigned, giving you the choice of how to spend the money. Plus, there are plans available to provide coverage for you, your spouse and dependent children.

Prepare now for the unexpected with a critical illness insurance plan. The plan helps you focus on getting well rather than worrying about finances. Visit the Employee Benefits Center and view policy for more details.



Aflac Group Critical Illness Advantage

INSURANCE – PLAN INCLUDES BENEFITS FOR CANCER AND HEALTH SCREENING

We help take care of your expenses while you take care of yourself.



The plan does not contain comprehensive adult wellness benefits as defined by law.



AGC1702007

Benefits Overview

COVERED CRITICAL ILLNESSES:

CANCER (Internal or Invasive)	100%
HEART ATTACK (Myocardial Infarction)	100%
STROKE (Ischemic or Hemorrhagic)	100%
MAJOR ORGAN TRANSPLANT	100%
KIDNEY FAILURE (End-Stage Renal Failure)	100%
BONE MARROW TRANSPLANT (Stem Cell Transplant)	100%
SUDDEN CARDIAC ARREST	100%
SEVERE BURNS*	100%
PARALYSIS**	100%
COMA**	100%
LOSS OF SPEECH / SIGHT / HEARING**	100%
NON-INVASIVE CANCER	25%
CORONARY ARTERY BYPASS SURGERY	25%

INITIAL DIAGNOSIS

We will pay a lump sum benefit upon initial diagnosis of a covered critical illness when such diagnoses is caused by or solely attributed to an underlying disease. Cancer diagnoses are subject to the cancer diagnosis limitation. Benefits will be based on the face amount in effect on the critical illness date of diagnosis.

ADDITIONAL DIAGNOSIS

We will pay benefits for each different critical illness after the first when the two dates of diagnoses are separated by at least 6 consecutive months. Cancer diagnoses are subject to the cancer diagnosis limitation.

REOCCURRENCE

We will pay benefits for the same critical illness after the first when the two dates of diagnoses are separated by at least 6 consecutive months. Cancer diagnoses are subject to the cancer diagnosis limitation.

CHILD COVERAGE AT NO ADDITIONAL COST

Each dependent child is covered at 50 percent of the primary insured's benefit amount at no additional charge. Children-only coverage is not available.

SKIN CANCER BENEFIT

We will pay \$250 for the diagnosis of skin cancer. We will pay this benefit once per calendar year.

The plan has limitations and exclusions that may affect benefits payable. This brochure is for illustrative purposes only. Refer to your certificate for complete details, definitions, limitations, and exclusions.

^{*}This benefit is only payable for burns due to, caused by, and attributed to, a covered accident.

^{**}These benefits are payable for loss due to a covered underlying disease or a covered accident.

WAIVER OF PREMIUM

If you become totally disabled due to a covered critical illness prior to age 65, after 90 continuous days of total disability, we will waive premiums for you and any of your covered dependents. As long as you remain totally disabled, premiums will be waived up to 24 months, subject to the terms of the plan.

SUCCESSOR INSURED BENEFIT

If spouse coverage is in force at the time of the primary insured's death, the surviving spouse may elect to continue coverage. Coverage would continue at the existing spouse face amount and would also include any dependent child coverage in force at the time.

HEALTH SCREENING BENEFIT (Employee and Spouse only)

We will pay \$100 for health screening tests performed while an insured's coverage is in force. We will pay this benefit once per calendar year.

This benefit is only payable for health screening tests performed as the result of preventive care, including tests and diagnostic procedures ordered in connection with routine examinations. This benefit is payable for the covered employee and spouse.

This benefit is not paid for dependent children.

COVERED HEALTH SCREENING TESTS INCLUDE:

- · Blood test for triglycerides
- · Bone marrow testing
- Breast ultrasound
- CA 15-3 (blood test for breast cancer)
- CA 125 (blood test for ovarian cancer)
- CEA (blood test for colon cancer)
- Chest X-ray
- Colonoscopy
- DNA stool analysis
- · Fasting blood glucose test
- Flexible sigmoidoscopy

- · Hemocult stool analysis
- Mammography
- Pap smear
- PSA (blood test for prostate cancer)
- Serum cholesterol test to determine level of of HDL and LDL
- Serum protein electrophoresis (blood test for myeloma)
- · Spiral CT screening for lung cancer
- · Stress test on a bicycle or treadmill
- Thermography

PROGRESSIVE DISEASES RIDER

AMYOTROPHIC LATERAL SCLEROSIS (ALS or Lou Gehrig's Disease)	100%
SUSTAINED MULTIPLE SCLEROSIS	100%
This benefit is paid based on your selected Progressive Disease Benefit amount. We will pay the benefit sho diagnosis of one of the covered diseases if the date of diagnosis is while the rider is in force.	own upon

OPTIONAL BENEFITS RIDER

BENIGN BRAIN TUMOR	100%
ADVANCED ALZHEIMER'S DISEASE	25%
ADVANCED PARKINSON'S DISEASE	25%

These benefits will be paid based on the face amount in effect on the critical illness date of diagnosis. We will pay the optional benefit if the insured is diagnosed with one of the conditions listed in the rider schedule if the date of diagnosis is while the rider is in force.

SPECIFIED DISEASES RIDER

Ilnesses Covered Under Plan: Addison's Disease • Cerebrospinal Meningitis • Diphtheria • Huntington's Chorea • Legionnaire's Disease • Malaria • Muscular Dystrophy • Myasthenia Gravis • Necrotizing Fasciitis • Osteomyelitis • Poliomyelitis (Polio) • Rabies • Sickle Cell Anemia • Systemic Lupus • Systemic Sclerosis (Scleroderma) • Tetanus • Tuberculosis.	25%
Benefits are payable if an insured is diagnosed with one of the diseases listed.	

CHILDHOOD CONDITIONS RIDER

CYSTIC FIBROSIS	50%
CEREBRAL PALSY	50%
CLEFT LIP OR CLEFT PALATE	50%
DOWN SYNDROME	50%
PHENYLALANINE HYDROXYLASE DEFICIENCY DISEASE (PKU)	50%
SPINA BIFIDA	50%
TYPE 1 DIABETES	50%
Benefits are payable if a dependent child is diagnosed with one of the conditions listed.	

CRITICAL ILLNESS NON-TOBACCO / EMPLOYEE / MONTHLY RATES

Ages	\$5,000	\$10,000	\$15,000	\$20,000	\$25,000	\$30,000	\$35,000	\$40,000	\$45,000	\$50,000
18-29	\$5.19	\$7.46	\$9.72	\$11.99	\$14.25	\$16.52	\$18.78	\$21.05	\$23.31	\$25.58
30-39	\$6.45	\$9.96	\$13.48	\$17.00	\$20.51	\$24.03	\$27.55	\$31.06	\$34.58	\$38.10
40-49	\$9.53	\$16.12	\$22.72	\$29.31	\$35.91	\$42.51	\$49.10	\$55.70	\$62.30	\$68.89
50-59	\$14.84	\$26.75	\$38.66	\$50.57	\$62.47	\$74.38	\$86.29	\$98.20	\$110.11	\$122.02
60-69	\$22.44	\$41.94	\$61.45	\$80.96	\$100.47	\$119.97	\$139.48	\$158.99	\$178.50	\$198.00

CRITICAL ILLNESS NON-TOBACCO / SPOUSE / MONTHLY RATES

Ages	\$5,000	\$7,500	\$10,000	\$12,500	\$15,000	\$17,500	\$20,000	\$22,500	\$25,000
18-29	\$4.92	\$5.92	\$6.91	\$7.91	\$8.91	\$9.90	\$10.90	\$11.90	\$12.89
30-39	\$6.17	\$7.80	\$9.42	\$11.04	\$12.66	\$14.29	\$15.91	\$17.53	\$19.15
40-49	\$9.25	\$12.42	\$15.58	\$18.74	\$21.90	\$25.06	\$28.23	\$31.39	\$34.55
50-59	\$14.58	\$20.41	\$26.23	\$32.06	\$37.88	\$43.71	\$49.54	\$55.36	\$61.19
60-69	\$22.22	\$31.86	\$41.50	\$51.14	\$60.79	\$70.43	\$80.07	\$89.71	\$99.36

CRITICAL ILLNESS TOBACCO / EMPLOYEE / MONTHLY RATES

Ages	\$5,000	\$10,000	\$15,000	\$20,000	\$25,000	\$30,000	\$35,000	\$40,000	\$45,000	\$50,000
18-29	\$6.00	\$9.07	\$12.15	\$15.22	\$18.29	\$21.36	\$24.44	\$27.51	\$30.58	\$33.65
30-39	\$8.26	\$13.59	\$18.93	\$24.26	\$29.59	\$34.92	\$40.26	\$45.59	\$50.92	\$56.25
40-49	\$13.15	\$23.36	\$33.58	\$43.79	\$54.01	\$64.22	\$74.44	\$84.65	\$94.87	\$105.08
50-59	\$22.00	\$41.06	\$60.13	\$79.19	\$98.26	\$117.32	\$136.39	\$155.45	\$174.52	\$193.58
60-69	\$33.24	\$63.56	\$93.87	\$124.19	\$154.50	\$184.82	\$215.13	\$245.45	\$275.76	\$306.08

CRITICAL ILLNESS TOBACCO / SPOUSE / MONTHLY RATES

Ages	\$5,000	\$7,500	\$10,000	\$12,500	\$15,000	\$17,500	\$20,000	\$22,500	\$25,000
18-29	\$5.73	\$7.13	\$8.53	\$9.93	\$11.33	\$12.73	\$14.13	\$15.53	\$16.93
30-39	\$7.99	\$10.52	\$13.05	\$15.58	\$18.11	\$20.64	\$23.17	\$25.70	\$28.23
40-49	\$12.87	\$17.84	\$22.82	\$27.79	\$32.76	\$37.73	\$42.70	\$47.67	\$52.65
50-59	\$21.74	\$31.14	\$40.55	\$49.95	\$59.35	\$68.76	\$78.16	\$87.57	\$96.97
60-69	\$33.02	\$48.07	\$63.11	\$78.16	\$93.21	\$108.25	\$123.30	\$138.34	\$153.39

LIMITATIONS AND EXCLUSIONS

AT AGE 70, BENEFITS REDUCE BY 50%.

Cancer Diagnosis Limitation Benefits are payable for cancer and/or non-invasive cancer as long as the insured:

- Is treatment-free from cancer for at least 12 months before the diagnosis date; and
- Is in complete remission prior to the date of a subsequent diagnosis, as evidenced by the absence of all clinical, radiological, biological, and biochemical proof of the presence of the cancer.

EXCLUSIONS

We will not pay for loss due to:

- Self-Inflicted Injuries injuring or attempting to injure oneself intentionally
 or taking action that causes oneself to become injured;
 - In Alaska: injuring or attempting to injure oneself intentionally
- Suicide committing or attempting to commit suicide, while sane or insane;


- In Missouri: committing or attempting to commit suicide, while sane
- In Illinois and Minnesota: this exclusion does not apply
- **Illegal Acts** participating or attempting to participate in an illegal activity, or working at an illegal job:
 - In Arizona: participating in or attempting to commit a felony, or being engaged in an illegal occupation;
 - In Florida: participating or attempting to participate in an illegal activity, or working at an illegal occupation;
 - In Illinois and Pennsylvania: Illegal Occupation committing or attempting to commit a felony or being engaged in an illegal occupation;
 - In Michigan: Illegal Occupation the commission of or attempt to commit a felony, or being engaged in an illegal occupation;
 - In Nebraska: being engaged in an illegal occupation, or commission of or attempting to commit a felony;
 - In Ohio: committing or attempting to commit a felony, or working at an illegal job

Met Life | www.metlife.com | 800-438-6388

The costs associated with an injury can add up. Between hospital visits, exams and treatment, out-of-pocket costs could put you in a financial hardship. An accident plan pays benefits directly to you so you can determine where to spend the money. It's comforting to know that an accident insurance policy can be there through all stages of your care, from initial treatment to follow-up care. Accident coverage is available to you through payroll deduction and may provide a benefit for costs associated with:

- Concussions
- Lacerations
- Broken teeth

- Emergency room visits
- Ambulance, ground or air
- Intensive care unit



Coverage that helps offset costs that may not be covered under your medical plan.

Accident Insurance Benefits

With MetLife, you'll have a choice of two plans (called the "Low Plan and the "High Plan) that provide payment in addition to any other insurance payment you may receive. Here are just some of the covered events/services.1

Benefit Type	Low Plan MetLife Accident Insurance Pays YOU	High Plan MetLife Accident Insurance Pays YOU
Injuries		
Fractures ²	\$50 - \$3,000	\$100 – \$6,000
Dislocations ²	\$50 – \$3,000	\$100 – \$6,000
Second- and Third- Degree Burns	\$50 – \$5,000	\$100 – \$10,000
Concussions	\$200	\$400
Cuts/Lacerations	\$25 – \$200	\$50 – \$400
Eye Injuries	\$200	\$300
Medical Services & Treatment ¹		
Ambulance	\$200 – \$750	\$300 – \$1,000
Emergency Care	\$25 – \$50	\$50 – \$100
Non-Emergency Care	\$25	\$50
Physician Follow-Up	\$50	\$75
Therapy Services (including physical therapy)	\$15	\$25
Medical Testing Benefit	\$100	\$200
Medical Appliances	\$50 – \$500	\$100 – \$1,000
Inpatient Surgery	\$100 – \$1,000	\$200 – \$2,000
Hospital ³ Coverage (Accident)		
Admission	\$500 (non-Intensive Care Unit (ICU)) – \$1,000 (ICU) per accident	\$1,000 (non-ICU) - \$2,000 (ICU) per accident
Confinement	\$100 a day (non-ICU) — up to 365 days \$200 a day (ICU) — up to 30 days	\$200 a day (non-ICU) — up to 365 days \$400 a day (ICU) — up to 30 days
Inpatient Rehabilitation (paid per accident)	\$100 a day, up to 15 days	\$200 a day, up to 15 days



Benefit Type	Low Plan MetLife Accident Insurance Pays YOU	High Plan MetLife Accident Insurance Pays YOU	
Accidental Death			
Employee receives 100% of amount shown, spouse receives 50% and children receive 20% of amount shown.	\$25,000 \$75,000 for common carrier ⁴	\$50,000 \$150,000 for common carrier ⁴	
Dismemberment, Loss & Paralysis			
Dismemberment, Loss & Paralysis	\$250 - \$10,000 per injury	\$500 - \$50,000 per injury	
Other Benefits			
Lodging ⁵ — Pays for lodging for companion — up to 30 nights per calendar year	\$100 per night — up to 30 nights	\$200 per night — up to 30 nights	

Benefit Payment Example

Kathy's daughter, Molly, plays soccer on the varsity high school team. During a recent game, she collided with an opposing player, was knocked unconscious and taken to the local emergency room (ER) by ambulance for treatment. The ER doctor diagnosed a concussion and a broken tooth. He ordered a CT scan to check for facial fractures too, since Molly's face was very swollen. Molly was released to her primary care physician for follow-up treatment, and her dentist repaired her broken tooth with a crown. Depending on her health insurance, Kathy's out-of-pocket costs could run into hundreds of dollars to cover expenses like insurance co-payments and deductibles. MetLife Group Accident Insurance payments can be used to help cover these unexpected costs.

Covered Event ¹	Benefit Amount
Ambulance (ground)	\$300
Emergency Care	\$100
Physician Follow-Up (\$75 x 2)	\$150
Medical Testing	\$200
Concussion	\$400
Broken Tooth (repaired by crown)	\$200
Benefits paid by MetLife Group Accident Insurance	\$1,350



Questions & Answers

- Q. Who is eligible to enroll for this accident coverage?
- A. You are eligible to enroll yourself and your eligible family members! You need to enroll during your Enrollment Period and to be actively at work for your coverage to be effective.
- Q. How do I pay for my accident coverage?
- A. Premiums will be paid through payroll deduction, so you don't have to worry about writing a check or missing a payment.
- Q. What happens if my employment status changes? Can I take my coverage with me?
- A. Yes, you can take your coverage with you.⁷ You will need to continue to pay your premiums to keep your coverage in force. Your coverage will only end if you stop paying your premium or if your employer offers you similar coverage with a different insurance carrier.
- Q. Who do I call for assistance?
- A. Contact a MetLife Customer Service Representative at Monday through Friday from 8:00 a.m. to 8:00 p.m., EST.

Insurance Rates

MetLife offers group rates and payroll deduction, so you don't have to worry about writing a check or missing a payment! Your employee rates are outlined below.

Accident Insurance	Monthly Cost to You	
Coverage Options	Low Plan	High Plan
Employee	\$8.10	\$15.40
Employee & Spouse	\$12.23	\$23.21
Employee & Child(ren)	\$15.66	\$29.71
Employee & Spouse/Child(ren)	\$20.15	\$38.22

¹ Covered services/treatments must be the result of an accident or sickness as defined in the group policy/certificate. See your Disclosure Statement or Outline of Coverage/Disclosure Document for more details.

limitations. For more information, contact your MetLife representative.

METLIFE'S ACCIDENT INSURANCE IS A LIMITED BENEFIT GROUP INSURANCE POLICY. The policy is not intended to be a substitute for medical coverage and certain states may require the insured to have medical coverage to enroll for the coverage. The policy or its provisions may vary or be unavailable in some states. There are benefit reductions that begin at age 65, if applicable. Like most group accident and health insurance policies, policies offered by MetLife may include waiting periods and contain certain exclusions, limitations and terms for keeping them in force. For complete details of coverage and availability, please refer to the group policy form GPNP12-AX or contact MetLife. Benefits are underwritten by Metropolitan Life Insurance Company, New York, NY. Hospital does not include certain facilities such as nursing homes, convalescent care or extended care facilities. See MetLife's Disclosure Statement or Outline of Coverage/Disclosure Document for full details



² Chip fractures are paid at 25% of Fracture Benefit and partial dislocations are paid at 25% of Dislocation Benefit.

³ Hospital does not include certain facilities such as nursing homes, convalescent care or extended care facilities. See MetLife's Disclosure Statement or Outline of Coverage/Disclosure Document for full details.

⁴ Common Carrier refers to airplanes, trains, buses, trolleys, subways and boats. Certain conditions apply. See your Disclosure Statement or Outline of Coverage/Disclosure Document for specific details. Be sure to review other information contained in this booklet for more details about plan benefits, monthly rates and other terms and conditions.

⁵ The lodging benefit is not available in all states. It provides a benefit for a companion accompanying a covered insured while hospitalized, provided that lodging is at least 50 miles from insured's primary residence.

⁶ Coverage is guaranteed provided (1) the employee is actively at work and (2) dependents to be covered are not subject to medical restrictions as set forth on the enrollment form and in the Certificate. Some states require the insured to have medical coverage. Additional restrictions apply to dependents serving in the armed forces or living overseas. Children may be covered to age 26. There are benefit reductions that may begin at age 65.

Teligibility for portability through the Continuation of Insurance with Premium Payment provision may be subject to certain eligibility requirements and

Medical Transport

MASA | www.masamts.com | 800-643-9023

Americans today suffer from a false sense of security that their medical coverage will pay for all costs associated with emergency or critical care transport. The reality is that a majority of Americans are only partially covered for these high costs.

Most medical plans will only pay a portion of costs leaving you with the remainder of the bill. There is also the possibility of your medical provider denying your claim altogether, which means you would be responsible for paying the entire bill.

With medical transport protection, you will have zero out-of-pocket expenses for any emergent air or ground transport from anywhere in the United States, regardless of who transports you. You will receive medical emergency transportation solutions to help cover your out-of-pocket medical transport costs when your insurance falls short.







EMERGENT PLUS MEMBERSHIP BENEFITS \$14 per month





In the event of a serious medical emergency, Members have access to emergency air transportation into a medical facility or between medical facilities. Please see your Member Services Agreement for the complete terms, conditions and limitations of this benefit.

Emergent Ground Transportation



In the event of a serious medical emergency, Members have access to emergency ground transportation into a medical facility or between medical facilities. Please see your Member Services Agreement for the complete terms, conditions and limitations of this benefit.

Non-Emergent Inter-Facility Transportation



In the event that a member is in stable condition in a medical facility but requires a heightened level of care that is not available at their current medical facility, Members have access to non-emergent air or ground transportation between medical facilities. Please see your Member Services Agreement for the complete terms, conditions, and limitations of this benefit.

Repatriation/ Recuperation



In the event that a Member is hospitalized more than 100-miles from their home, Members have access to air or ground medical transportation into a medical facility closer to Member's home for the purposes of recuperation. Please see your Member Services Agreement for the complete terms, conditions and limitations of this benefit.

Did You Know?

16-Million people are sent to the emergency room through a ground or air ambulance every year.*

Insurance companies typically DO NOT cover all air and ground ambulance expenses

which can result in a bill in excess of \$60,000.

Emergent
Ground Ambulance
transports can cost
as much as
\$5,000



Non-Emergent
Air Medical
transports can cost
more than
\$20,000



Emergent
Air Ambulance
transports often cost
more than

\$60,000



MASA MTS PROVIDES ULTIMATE PEACE OF MIND

Trust MASA MTS to provide you and your family peace of mind against the financial burden of medical transport bills by enrolling in a MASA MTS membership at an affordable GROUP RATE.





PLATINUM MEMBERSHIP BENEFITS \$39 per month





In the event of a serious medical emergency, Members have access to emergency air transportation into a medical facility or between medical facilities. Please see your Member Services Agreement for the complete terms, conditions and limitations of this benefit.

Emergent Ground Transportation



In the event of a serious medical emergency, Members have access to emergency ground transportation into a medical facility or between medical facilities. Please see your Member Services Agreement for the complete terms, conditions and limitations of this benefit.

Non-Emergent Inter-Facility Transportation



In the event that a member is in stable condition in a medical facility but requires a heightened level of care that is not available at their current medical facility, Members have access to non-emergent air or ground transportation between medical facilities. Please see your Member Services Agreement for the complete terms, conditions, and limitations of this benefit.

Repatriation/ Recuperation



In the event that a Member is hospitalized more than 100-miles from their home, Members have access to air or ground medical transportation into a medical facility closer to Member's home for the purposes of recuperation. Please see your Member Services Agreement for the complete terms, conditions and limitations of this benefit.

Return Transportation



In the event the Member is hospitalized more than 100-miles away from home for more than 24-hours, Member has access to return transportation, upon their release, to the commercial airport nearest their home. Please see your Member Services Agreement for the complete terms, conditions and limitations of this benefit.

Escort Transportation



In the event that Member requires medical transportation, Member may elect to have a family member or friend accompany them during the medical transportation. This benefit is limited to the availability of space within the vehicle, giving due priority to medical personnel and equipment. Please see your Member Services Agreement for the complete terms, conditions and limitations of this benefit.

Visitor Transportation



In the event that Member is hospitalized more than 100-miles away from home for more than 7-days (consecutively), Member may elect to have a family member or friend transported (by commercial airline) to join them while they recover. Please see your Member Services Agreement for the complete terms, conditions and limitations of this benefit.

Mortal Remains Transportation



In the event the Member dies more than 100-miles from home, MASA shall pay (on behalf of the Member's estate) the airway bill associated with the return of the Member's mortal remains. Please see your Member Services Agreement for the complete terms, conditions and limitations of this benefit.

Minor Return



In the event that Member requires the use of one or more of the member transportation benefits and (as a result of such benefit) a minor child (who is in the Member's custody) is left unattended, the minor child shall have access to return transportation (by commercial airline) to the commercial airport nearest the minor child's home. Please see your Member Services Agreement for the complete terms, conditions and limitations of this benefit.

Organ Retrieval/ Organ Recipient



In the event of an organ transplant procedure, MASA will arrange for the transportation of Member or the transplant organ to the site of the transplant. Please see your Member Services Agreement for the complete terms, conditions and limitations of this benefit.

Vehicle Return



In the event that Member requires the use of one or more of the member transportation benefits and (as a result of such benefit), Member may elect to have MASA transport Member's ground vehicle to Member's home or rental return location. Please see your Member Services Agreement for the complete terms, conditions and limitations of this benefit.

Pet Return



In the event that Member requires the use of one or more of the member transportation benefits and (as a result of such benefit), Member may elect to have MASA transport Member's pet to Member's home. Please see your Member Services Agreement for the complete terms, conditions and limitations of this benefit.

Worldwide Coverage



Worldwide Coverage: Contingent on 10-day prior notice of travel to MASA, Member has world-wide access to Non-Emergent Air Transport, Repatriation/Recuperation, Return Transportation, Escort Transportation, Visitor Transportation, and Mortal Remains Transportation. Coverage is limited to trips of 90-days or less. Please see your Member Services Agreement for the complete terms, conditions and limitations of this benefit.







EMERGENCY TRANSPORTATION COSTS

MASA MTS is here to protect its members and their families from the shortcomings of health insurance coverage by providing them with comprehensive financial protection for lifesaving emergency transportation services, both at home and away from home.

Many American employers and employees believe that their health insurance policies cover most, if notall ambulance expenses. The truth is, they DO NOT!

Even after insurance payments for emergency transportation, you could receive a bill up to \$5,000 for ground ambulance and as high as \$70,000 for air ambulance. The financial burdens for medical transportation costs are very real.



HOW MASA IS DIFFERENT

Across the US there are thousands of ground ambulance providers and hundreds of air ambulance carriers. ONLY MASA offers comprehensive coverage since MASA is a PAYER and not a PROVIDER!

ONLY MASA provides over 1.6 million members with coverage for BOTH ground ambulance and air ambulance transport, REGARDLESS of which provider transports them.

Members are covered ANYWHERE in all 50 states and Canada!

Worldwide coverage is also available with our Platinum Membership.

Additionally, MASA provides a repatriation benefit: if a member is hospitalized more than 100 miles from home, MASA can arrange and pay to have them transported to a hospital closer to their place of residence.



Any Ground. Any Air. Anywhere.™

OUR BENEFITS

Benefit*	Platinum \$39/Month	Emergent Plus\$14/Month
Emergent Ground Transportation	U.S./Canada	U.S./Canada
Emergent Air Transportation	U.S./Canada	U.S./Canada
Non-Emergent Air Transportation	Worldwide	U.S./Canada
Repatriation	Worldwide	U.S./Canada
Es cort Trans portation	Worldwide	
Mortal Remains Transportation	Worldwide	
Visitor Transportation	BCA**	
Minor Children/Grandchildren Return	BCA**	
Vehicle Return	BCA**	
Pet Return	BCA**	
Organ Retrieval	U.S./Canada	
Organ Recipient Transportation	U.S./Canada	<i>5.</i> 4 5 7 7.

^{*} Please refer to the MSA for a detailed explanation of benefits and eligibility,



A MASA Membership prepares you for the unexpected and gives you the peace of mind to access vital emergency medical transportation no matter where you live, for aminimal monthly fee.

- One low fee for the entire family
- NO deductibles
- NO health questions
- Easy claim process

For more information, please contact Jaran Floyd or Brice Calahan

830-377-8637 | <u>Jfloyd@masamts.com</u> 956-252-6818 / Bcalahan@masamts.com

EVERY FAMILY DESERVES A MASA MEMBERSHIP

^{**} Basic Coverage Area (BCA) includes U.S., Canada, Mexico, and Caribbean (excluding Cuba).

Hospital Indemnity Insurance

Aflac | www.aflac.com | 800-433-3036

Hospital stays are costly. If you or a family member find yourself in the hospital due to a sudden accident or illness, you may struggle financially, even if you have a good medical plan. With a hospital indemnity plan, you can rest assured those extra expenses won't be a financial burden.

Unlike medical plans, there are no deductibles to meet with a hospital indemnity plan. As soon as you incur a qualified event, you can file a claim and start receiving benefits.

The plan pays a lump sum benefit in a previously specified amount. The money can be used for medical costs, insurance deductibles, groceries, transportation, childcare – the choice is up to you!



Aflac Group Hospital Indemnity

INSURANCE

Even a small trip to the hospital can have a major impact on your finances.

Here's a way to help make your visit a little more affordable.





AGC2000525 R1 EXP 2/22

AFLAC GROUP HOSPITAL INDEMNITY



Policy Series C80000

The plan that can help with expenses and protect your savings.

Does your major medical insurance cover all of your bills?

Even a minor trip to the hospital can present you with unexpected expenses and medical bills. And even with major medical insurance, your plan may only pay a portion of your entire stay.

That's how the Aflac Group Hospital Indemnity plan can help.

It provides financial assistance to enhance your current coverage. So you may be able to avoid dipping into savings or having to borrow to address out-of-pocket-expenses major medical insurance was never intended to cover. Like transportation and meals for family members, help with child care, or time away from work, for instance.

The Aflac Group Hospital Indemnity plan benefits include the following:

- Hospital Confinement Benefit
- Hospital Admission Benefit
- Hospital Intensive Care Benefit and more



How it works



Amount payable was generated based on benefit amounts for: Hospital Admission (\$2,000), and Hospital Confinement (\$200 per day).

The plan has limitations and exclusions that may affect benefits payable. This brochure is for illustrative purposes only. Refer to your certificate for complete details, definitions, limitations, and exclusions.

Benefits Overview
BENEFIT AMOUNT

HOSPITAL ADMISSION BENEFIT per confinement (once per covered sickness or accident per calendar year for each insured) Payable when an insured is admitted to a hospital and confined as an in-patient because of a covered accidental injury or covered sickness. We will not pay benefits for confinement to an observation unit, or for emergency room treatment or outpatient treatment. We will not pay benefits for admission of a newborn child following his birth; however, we will pay for a newborn's admission to a Hospital Intensive Care Unit if, following birth, he is confined as an inpatient as a result of a covered accidental injury or covered sickness (including congenital defects, birth abnormalities, and/or premature birth).	\$2,000
HOSPITAL CONFINEMENT per day (maximum of 31 days per confinement for each covered sickness or accident for each insured) Payable for each day that an insured is confined to a hospital as an in-patient as the result of a covered accidental injury or covered sickness. If we pay benefits for confinement and the insured becomes confined again within six months because of the same or related condition, we will treat this confinement as the same period of confinement. This benefit is payable for only one hospital confinement at a time even if caused by more than one covered accidental injury, more than one covered sickness, or a covered accidental injury and a covered sickness.	\$200
HOSPITAL INTENSIVE CARE BENEFIT per day (maximum of 10 days per confinement for each covered sickness or accident for each insured) Payable for each day when an insured is confined in a Hospital Intensive Care Unit because of a covered accidental injury or covered sickness. We will pay benefits for only one confinement in a Hospital's Intensive Care Unit at a time. Once benefits are paid, if an insured becomes confined to a Hospital's Intensive Care Unit again within six months because of the same or related condition, we will treat this confinement as the same period of confinement. This benefit is payable in addition to the Hospital Confinement Benefit.	\$400

SUCCESSOR INSURED BENEFIT

If spouse coverage is in force at the time of the employee's death, the surviving spouse may elect to continue coverage. Coverage would continue according to the existing plan and would also include any dependent child coverage in force at the time.

In order to receive benefits for accidental injuries due to a covered accident, an insured must be admitted within six months of the date of the covered accident (in Washington, twelve months).

LIMITATIONS AND EXCLUSIONS

EXCLUSIONS

We will not pay for loss due to:

- War voluntarily participating in war, any act of war, or military conflicts, declared
 or undeclared, or voluntarily participating or serving in the military, armed forces, or
 an auxiliary unit thereto, or contracting with any country or international authority.
 (We will return the prorated premium for any period not covered by the certificate
 when the insured is in such service.) War also includes voluntary participation in an
 insurrection, riot, civil commotion or civil state of belligerence. War does not include
 acts of terrorism (except in Illinois).
 - In Connecticut: a riot is not excluded.
 - In Oklahoma: War, or any act of war, declared or undeclared, when serving in the
 military, armed forces, or an auxiliary unit thereto. (We will return the prorated
 premium for any period not covered by the certificate when the insured is in
 such service.) War does not include acts of terrorism.
- Suicide committing or attempting to commit suicide, while sane or insane.
 - In Missouri, Montana, and Vermont: committing or attempting to commit suicide, while sane.
 - In Minnesota: this exclusion does not apply.
- Self-Inflicted Injuries injuring or attempting to injure oneself intentionally.

- In Missouri: injuring or attempting to injure oneself intentionally which is obviously not an attempted suicide.
- In Vermont: injuring or attempting to injure oneself intentionally, while sane.
- Racing riding in or driving any motor-driven vehicle in a race, stunt show or speed test in a professional or semi-professional capacity.
- Illegal Occupation voluntarily participating in, committing, or attempting to commit
 a felony or illegal act or activity, or voluntarily working at, or being engaged in, an
 illegal occupation or job.
 - In Connecticut: voluntarily participating in, committing, or attempting to commit a felony.
 - In Illinois: committing or attempting to commit a felony or being engaged in an illegal occupation.
 - In Nebraska and Tennessee: voluntarily participating in, committing, or attempting to commit a felony or voluntarily working at, or being engaged in, an illegal occupation or job.
 - In Pennsylvania: committing or attempting to commit a felony, or being engaged in an illegal occupation.
 - In South Dakota: voluntarily committing a felony.
- Sports participating in any organized sport in a professional or semi-professional

- capacity.
- Custodial Care this is non-medical care that helps individuals with the basic tasks
 of everyday life, the preparation of special diets, and the self-administration of
 medication which does not require the constant attention of medical personnel.
- Treatment for being overweight, gastric bypass or stapling, intestinal bypass, and any related procedures, including any resulting complications.
- · Services performed by a family member.
 - In South Dakota: this exclusion does not apply.
- Services related to sex or gender change, sterilization, in vitro fertilization, vasectomy or reversal of a vasectomy, or tubal ligation.
 - In Washington D.C. and Washington: Services related to sterilization, in vitro fertilization, vasectomy or reversal of a vasectomy, or tubal ligation.

- Elective Abortion an abortion for any reason other than to preserve the life of the person upon whom the abortion is performed.
 - In Tennessee, or if the pregnancy was the result of rape or incest, or if the fetus is non-viable.
- · Dental Services or Treatment.
- · Cosmetic Surgery, except when due to:
 - Reconstructive surgery, when the service is related to or follows surgery resulting from a Covered Accidental Injury or a Covered Sickness, or is related to or results from a congenital disease or anomaly of a covered dependent child.
 - Congenital defects in newborns.

TERMS YOU NEED TO KNOW

A Covered Accident is an accident that occurs on or after an insured's effective date while coverage is in force, and that is not specifically excluded by the plan.

Dependent means your spouse or dependent children, as defined in the applicable rider, who have been accepted for coverage. Spouse is your legal wife, husband, or partner in a legally recognized union. Refer to your certificate for details.

Dependent Children are your or your spouse's natural children, step-children, grandchildren who are in your legal custody and residing with you, foster children, children subject to legal guardianship, legally adopted children (in Texas, adopted children), or children placed for adoption. Newborn children are automatically covered from the moment of birth for 60 days. Newly adopted children are automatically covered for 60 days also. See certificate for details. Dependent children must be younger than age 26 (In Arizona, on the effective date of coverage and in Louisiana and Illinois, unmarried). See certificate for details.

Doctor is a person who is duly qualified as a practitioner of the healing arts acting within the scope of his license, and: is licensed to practice medicine; prescribe and administer drugs; or to perform surgery, or is a duly qualified medical practitioner according to the laws and regulations in the state in which treatment is made.

In Montana: For purposes of treatment, the insured has full freedom of choice in the selection of any licensed physician, physician assistant, dentist, osteopath, chiropractor, optometrist, podiatrist, licensed social worker, psychologist, licensed professional counselor, acupuncturist, naturopathic physician, physical therapist, or advanced practice registered nurse.

A Doctor does not include you or any of your Family Members. For the purposes of this definition, Family Member includes your spouse as well as the following members of your immediate family: son, daughter, mother, father, sister, or brother. In South Dakota, however, a doctor who is your family member may treat you if that doctor is the only

doctor in the area and acts within the scope of his or her practice.

A Hospital is not a nursing home; an extended care facility; a skilled nursing facility; a rest home or home for the aged; a rehabilitation facility; a facility for the treatment of alcoholism or drug addiction (except in Vermont); an assisted living facility; or any facility not meeting the definition of a Hospital as defined in the certificate.

A Hospital Intensive Care Unit is not any of the following step-down units: a progressive care unit; a sub-acute intensive care unit; an intermediate care unit; a private monitored room; a surgical recovery room; an observation unit; or any facility not meeting the definition of a Hospital Intensive Care Unit as defined in the certificate

Sickness means an illness, infection, disease, or any other abnormal physical condition or pregnancy that is not caused solely by, or the result of, any injury (In Maine, illness or disease of an insured). A Covered Sickness is one that is not excluded by name, specific description, or any other provision in this plan. For a benefit to be payable, loss arising from the covered sickness must occur while the applicable insured's coverage is in force (except in Montana).

Treatment is the consultation, care, or services provided by a doctor. This includes receiving any diagnostic measures and taking prescribed drugs and medicines. Treatment does not include telemedicine services (except in Kansas).

You May Continue Your Coverage

Your coverage may be continued with certain stipulations. See certificate for details.

Termination of Coverage

Your insurance may terminate when the plan is terminated; the 31st day after the premium due date if the premium has not been paid; or the date you no longer belong to an eligible class. If your coverage terminates, we will provide benefits for valid claims that arose while your coverage was in force. See certificate for details.

NOTICES

If this coverage will replace any existing individual policy, please be aware that it may be in your best interest to maintain your individual guaranteed-renewable policy.

Notice to Consumer: The coverages provided by Continental American Insurance Company (CAIC) represent supplemental benefits only. They do not constitute comprehensive health insurance coverage and do not satisfy the requirement of minimum essential coverage under the Affordable Care Act. CAIC coverage is not intended to replace or be issued in lieu of major medical coverage. It is designed to supplement a major medical program.

For more information, ask your insurance agent/producer, call 1.800.433.3036, or visit aflacgroupinsurance.com.

Continental American Insurance Company (CAIC), a proud member of the Aflac family of insurers, is a wholly-owned subsidiary of Aflac Incorporated and underwrites group coverage. CAIC is not licensed to solicit business in New York, Guam, Puerto Rico, or the Virgin Islands.

Continental American Insurance Company • Columbia, South Carolina

The certificate to which this sales material pertains may be written only in English; the certificate prevails if interpretation of this material varies. This brochure is a brief description of coverage and is not a contract. Read your certificate carefully for exact terms and conditions. You're welcome to request a full copy of the plan certificate through your employer or by reaching out to our Customer Service Center. Benefits, terms, and conditions may vary by state.

This brochure is subject to the terms, conditions, and limitations of Policy Series C80000. In Arkansas, C80100AR. In Oklahoma, C80100OK. In Oregon, C80100OR. In Pennsylvania, C80100PA. In Texas, C80100TX. In Virginia, C80100VA.

RATES TABLE FOR: PLEASANTON ISD - GP-28487 / GROUP HOSPITAL INDEMNITY - PLAN-178698

DEDUCTION FREQUENCY: Monthly (12pp / yr)

Deduction Frequency Monthly (12pp / yr)

Employee Periodic Cost

\$31.66

Employee And Spouse Periodic Cost

\$64.08

Employee And Child Periodic Cost

\$50.30

Family Periodic Cost

\$82.72

COBRA


First Financial Administrators, Inc. | www.ffga.com | 800-523-8422, option 4

Life is full of unexpected events that may impact your health insurance coverage. Under the Consolidated Omnibus Budget Reconciliation Act, better known as COBRA, you have the right to continue your group health coverage such as medical, dental, vision insurance and flexible spending accounts for a limited period of time.

COBRA Highlights

- Temporary continuation of coverage that generally lasts for 18 months due to employment termination or reduction of hours of work, divorce, death or a child no longer qualifying as a dependent. Certain qualifying events, or a second qualifying event during the initial period of coverage, may permit a beneficiary to receive a maximum of 36 months of coverage.
- Either you or your family member are responsible for notifying your employer of a divorce, legal separation or child losing dependent status within 60 days of the event. In the case of termination, death or reduction in hours, your employer will be responsible for letting the provider know that you have the right to continue coverage under COBRA.
- Benefits will remain identical to what you had while employed. However, you will be responsible for paying the full premium, plus any applicable fees.

First Financial Administrators, Inc. provides COBRA administration services for the following plans: Dental, Vision, FSA



Clever RX

Clever RX | https://partner.cleverrx.com/ffga | 800-873-1195

Clever RX helps you save money by using a prescription drug savings card. They partner with the healthcare community to bring state-of-the-art, money-savings tools to participants. It helps you save up to 80% off prescriptions drugs and often beats the average copay. Plus, it's completely free. Thanks to Clever RX, you will never overpay for prescriptions again!

Use Clever RX every time you pay for a medication for instant savings!





Download the app or visit the site to price a drug: https://partner.cleverrx.com/ffga.

Clever RX Highlights

- 100% FREE to use.
- Unlock discounts on thousands of medications.
- Save up to 80% on prescription medication Often beats your copay!
- Download the Clever RX app by using the information on your card to unlock exclusive savings at over 60,000 pharmacies nationwide.
- Available to use now!

Contact Information

Product	Carrier	Website	Phone
Medical	TRS	www.trs.com	800-223-8778
Dental	Ameritas	www.ameritas.com	800-487-5553
Vision	Eyetopia	www.eyetopia.org	800-662-8264
FSA & HSA	FFGA	www.ffga.com	866-853-3539
Life & ADD&D	Metlife	www.metlife.com	800-438-6388
Permanent Life	Texas Life	www.texaslife.com	800-283-9233
Disability	American Fidelity	www.americanfidelity.com	800-654-8489
Cancer	American Fidelity	www.americanfidelity.com	800-654-8489
Critical Illness	Aflac	www.aflac.com	800-433-3036
Accident	Metlife	www.metlife.com	800-438-6388
Medical Transport	Masa	www.masamts.com	800-643-9023
Hospital	Aflac	www.aflac.com	800-433-3036